## Product data sheet Characteristics

# ZB5AVM4 red light block with body/fixing collar integral LED 230...240V

### Main

IVICIII	
Commercial Status	Commercialised
Range of product	Harmony XB5
Product or component type	Complete body/light block assembly
Device short name	ZB5
Fixing collar material	Plastic
Sale per indivisible quantity	1
Connections - terminals	Screw clamp terminals: >= 1 x 0.22 mm <sup>2</sup> without ca- ble end conforming to EN 60947-1 Screw clamp terminals: <= 2 x 1.5 mm <sup>2</sup> with cable end conforming to EN 60947-1
Light source	Protected LED
Bulb base	Integral LED
Light source colour	Red

#### Complementary

CAD overall width	30 mm			
CAD overall height	42 mm			
CAD overall depth	32 mm			
Terminals description ISO n°1	(X1-X2)PL			
Product weight	0.022 kg			
Tightening torque	0.81.2 N.m conforming to EN 60947-1			
Shape of screw head	Slotted head compatible with flat $\emptyset$ 5.5 mm screwdriver Slotted head compatible with flat $\emptyset$ 4 mm screwdriver Cross head compatible with pozidriv No 1 screwdriver Cross head compatible with Philips no 1 screwdriver			
[Ui] rated insulation voltage	600 V (degree of pollution: 3) conforming to EN 60947-1			
[Uimp] rated impulse withstand voltage	6 kV conforming to EN 60947-1			
Signalling type	Steady			
[Us] rated supply voltage	230240 V AC, 50/60 Hz			
Supply voltage limits	195264 V AC			
Current consumption	14 mA			
Service life	100000 h at rated voltage and 25 °C			
Surge withstand	1 kV conforming to IEC 61000-4-5			

#### Environment

Protective treatment	TH -4070 °C			
Ambient air temperature for storage				
Ambient air temperature for operation	-2570 °C			
Class of protection against electric shock	Class II conforming to IEC 60536			
Standards	CSA C22-2 No 14 EN/IEC 60947-1 EN/IEC 60947-5-1 EN/IEC 60947-5-4 JIS C 4520 UL 508			



Product certifications	BV			
	CSA			
	DNV			
	GL			
	LROS (Lloyds register of shipping)			
	RINA			
	UL listed			
Vibration resistance	5 gn (f = 2500 Hz) conforming to IEC 60068-2-6			
Shock resistance	50 gn for 11 ms half sine wave acceleration conforming to IEC 60068-2-27			
	30 gn for 18 ms half sine wave acceleration conforming to IEC 60068-2-27			
Resistance to fast transients	2 kV conforming to IEC 61000-4-4			
Resistance to electromagnetic fields	10 V/m conforming to IEC 61000-4-3			
Resistance to electrostatic discharge	8 kV in free air (in insulating parts) conforming to IEC 61000-2-6			
	6 kV on contact (on metal parts) conforming to IEC 61000-2-6			
Electromagnetic emission	Class B conforming to IEC 55011			

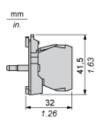
## Contractual warranty

Period

18 months

Product data sheet Dimensions Drawings ZB5AVM4

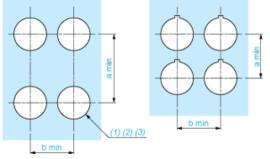
Dimensions



ZB5AVM4

#### Panel Cut-out for Pushbuttons, Switches and Pilot Lights (Finished Holes, Ready for Installation)

Connection by Screw Clamp Terminals or Plug-in Connectors or on Printed Circuit Board



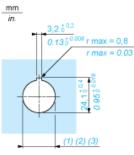
Diameter on finished panel or support (1)

For selector switches and Emergency stop buttons, use of an anti-rotation plate type ZB5AZ902 is recommended. Ø22.5 mm recommended ( $\emptyset$ 22.3  $_0^{+0.4}$ ) /  $\emptyset$ 0.89 in. recommended ( $\emptyset$ 0.88 in.  $_0^{+0.016}$ ) (2)

(3)

Connections	a in mm	a in in.	b in mm	b in in.
By screw clamp terminals or plug-in connector	40	1.57	30	1.18
By Faston connectors	45	1.77	32	1.26
On printed circuit board	30	1.18	30	1.18

#### **Detail of Lug Recess**



(1) Diameter on finished panel or support

- For selector switches and Emergency stop buttons, use of an anti-rotation plate type ZB5AZ902 is recommended.  $\emptyset$ 22.5 mm recommended ( $\emptyset$ 22.3  $_0^{+0.4}$ ) /  $\emptyset$ 0.89 in. recommended ( $\emptyset$ 0.88 in.  $_0^{+0.016}$ ) (2)
- (3)