

Part Number: XZDG67S

4.0x4.0mm RIGHT ANGLE SURFACE MOUNT LED

LAMP

Features

• Ideal for indication light on hand held products

• Long life and robust package

• Variety of lens types and color choices available

ullet Package : 500pcs / reel

• Moisture sensitivity level : level 3

• RoHS compliant

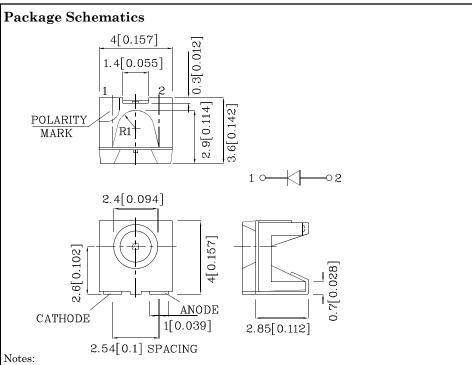






ATTENTION

OBSERVE PRECAUTIONS FOR HANDLING ELECTROSTATIC DISCHARGE SENSITIVE DEVICES



- 1. All dimensions are in millimeters (inches).
- 2. Tolerance is $\pm 0.25(0.01")$ unless otherwise noted.
- 3. Specifications are subject to change without notice.

Absolute Maximum Ratings (T _A =25°C)	DG (InGaN)	Unit		
Reverse Voltage	V_{R}	5	V	
Forward Current	I_{F}	25	mA	
Forward Current (Peak) 1/10 Duty Cycle 0.1ms Pulse Width	ifs	150	mA	
Power Dissipation	P_{D}	102.5	mW	
Operating Temperature	$T_{\rm A}$	-40 ~ +85	°C	
Storage Temperature	Tstg	-40 ~ +85		
Electrostatic Discharge Threshold (HBM)	450	V		

Operating Characteristics (T _A =25°C)		DG (InGaN)	Unit
Forward Voltage (Typ.) (I _F =20mA)	V_{F}	3.3	V
Forward Voltage (Max.) (I _F =20mA)	V_{F}	4.1	V
Reverse Current (Max.) $(V_R=5V)$	I_{R}	50	uA
Wavelength of Peak Emission (Typ.) (I _F =20mA)	λР	515	nm
Wavelength of Dominant Emission (Typ.) (I _F =20mA)	λD	525	nm
Spectral Line Full Width At Half-Maximum (Typ.) (I _F =20mA)	$\triangle \lambda$	30	nm
Capacitance (Typ.) (V _F =0V, f=1MHz)	С	45	pF

Part Number	Emitting Color	Emitting Material	Lens-color	Luminous Intensity (I _F =20mA) mcd		Wavelength $nm \ \lambda P$	Viewing Angle 20 1/2
				min.	typ.		
XZDG67S	Green	InGaN	Water Clear	400	795	515	120°

Apr 02,2011 XDSB4913 V2 Layout: Maggie L.

Part Number: XZDG67S

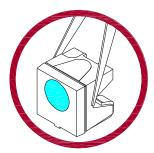
4.0x4.0mm RIGHT ANGLE SURFACE MOUNT LED

LAMP

Handling Precautions

Compare to epoxy encapsulant that is hard and brittle, silicone is softer and flexible. Although its characteristic significantly reduces thermal stress, it is more susceptible to damage by external mechanical force. As a result, special handling precautions need to be observed during assembly using silicone encapsulated LED products. Failure to comply might lead to damage and premature failure of the LED.

1. Handle the component along the side surfaces by using forceps or appropriate tools.



2. Do not directly touch or handle the silicone lens surface. It may damage the internal circuitry.





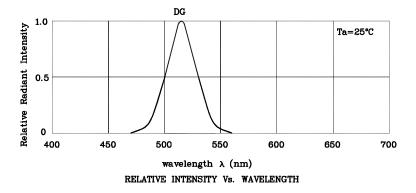
3. As silicone encapsulation is permeable to gases, some corrosive substances such as H₂S might corrode silver plating of leadframe. Special care should be taken if an LED with silicone encapsulation is to be used near such substances.

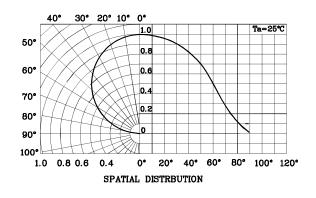
Apr 02,2011 XDSB4913 V2 Layout: Maggie L.

Part Number: XZDG67S

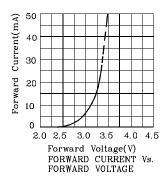
4.0x4.0mm RIGHT ANGLE SURFACE MOUNT LED

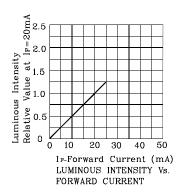
LAMP

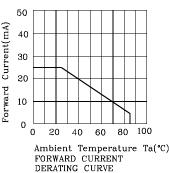


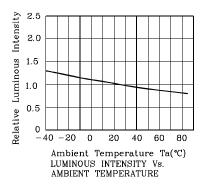


♦ DG



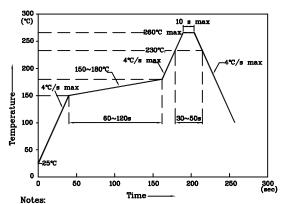






LED is recommended for reflow soldering and soldering profile is shown below.

Reflow Soldering Profile for SMD Products (Pb-Free Components)



- 1. Maximum soldering temperature should not exceed 260°C
- 2. Recommended reflow temperature: 145°C-260°C
- 3. Do not put stress to the epoxy resin during high temperatures conditions

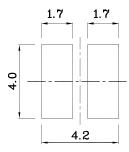
Apr 02,2011

LAMP

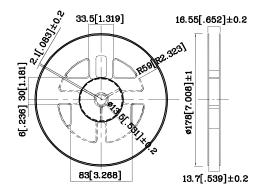
❖ The device has a single mounting surface. The device must be mounted according to the specifications.



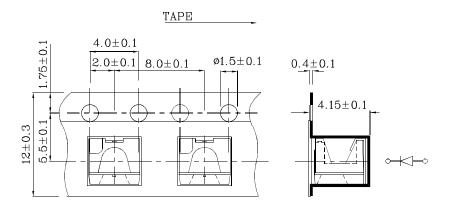
♦ Recommended Soldering Pattern (Units: mm; Tolerance: ± 0.1)



❖ Reel Dimension



❖ Tape Specification (Units:mm)



Remarks:

If special sorting is required (e.g. binning based on forward voltage, Luminous intensity / luminous flux, or wavelength), the typical accuracy of the sorting process is as follows:

- 1. Wavelength: +/-1nm
- 2. Luminous intensity / luminous flux: +/-15%
- 3. Forward Voltage: +/-0.1V

Note: Accuracy may depend on the sorting parameters.

Apr 02,2011

XDSB4913 V2 Layout: Maggie L.

 $4.0\mathrm{x}4.0\mathrm{mm}$ RIGHT ANGLE SURFACE MOUNT LED

LAMP

PACKING & LABEL SPECIFICATIONS

