

3.5x2.8mm NINJA LED

#### **Features**

- Single color.
- Suitable for all SMT assembly and solder process.
- Available on tape and reel.
- Ideal for backlighting.
- ullet Package: 1500pcs / reel.
- Moisture sensitivity level : level 3.
- Black case.
- RoHS compliant.







ATTENTION OBSERVE PRECAUTIONS FOR HANDLING



#### Notes:

- 1. All dimensions are in millimeters (inches).
- 2. Tolerance is  $\pm 0.25(0.01")$  unless otherwise noted.
- 3. Specifications are subject to change without notice.

Absolute Maximum Ratings (TA=25°C)	CBD (InGaN)	Unit		
Reverse Voltage	VR	5	V	
Forward Current	IF	30	mA	
Forward Current (Peak) 1/10 Duty Cycle 0.1ms Pulse Width	iFS	150	mA	
Power Dissipation	PD	120	mW	
Operating Temperature	ТА	-40 ~ +85	°C	
Storage Temperature	Tstg	-40 ~ +85		

3.5[.138]±0.2 3.2[.126]±0.2 1.03 + 0.2 3.2[.126]±0.2 2.04   1.03 + 0.2 3.2[.126]±0.2
POLARITY MARK
0.15[.006]±0.05 NOM.   0.15[.008]±0.1   0.8[.008]±0.1   0.8[.008]±0.1

Operating Characteristic (TA=25°C)	CBD (InGaN)	Unit	
Forward Voltage (Typ.) (IF=20mA)	$V_{\rm F}$	3.3	V
Forward Voltage (Max.) (IF=20mA)	$V_{\rm F}$	4.0	V
Reverse Current (Max.) (VR=5V)	IR	50	uA
Wavelength of Peak Emission (Typ.) (IF=20mA)	λΡ	468	nm
Wavelength of Dominant Emission (Typ.) (IF=20mA)	λ D	470	nm
Spectral Line Full Width At Half-Maximum (Typ.) (IF=20mA)	Δλ	25	nm
Capacitance (Typ.) (VF=0V, f=1MHz)	С	100	pF

Part Number	Emitting Color	Emitting Material	Lens-color	Luminous Intensity (IF=20mA) mcd		Wavelength nm λ P	Viewing Angle 2 θ 1/2
				min.	typ.		
XZCBD45SB	Blue	InGaN	Water Clear	36	69	468	120°

Published Date: DEC 30,2010 Drawing No : XDSB5112V2Checked: B.L.LIUP. 1/5



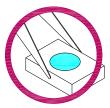
3.5x2.8mm NINJA LED

#### **Handling Precautions**

Compare to epoxy encapsulant that is hard and brittle, silicone is softer and flexible. Although its characteristic significantly reduces thermal stress, it is more susceptible to damage by external mechanical force.

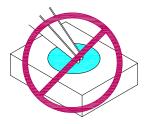
As a result, special handling precautions need to be observed during assembly using silicone encapsulated LED products. Failure to comply might lead to damage and premature failure of the LED.

1. Handle the component along the side surfaces by using forceps or appropriate tools.

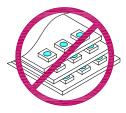


2. Do not directly touch or handle the silicone lens surface. It may damage the internal circuitry.

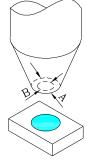




3. Do not stack together assembled PCBs containing exposed LEDs. Impact may scratch the silicone lens or damage the internal circuitry.



- 4.1. The outer diameter of the SMD pickup nozzle should not exceed the size of the LED to prevent air leaks. The inner diameter of the nozzle should be as large as possible.
- 4.2. A pliable material is suggested for the nozzle tip to avoid scratching or damaging the LED surface during pickup.
- 4.3. The dimensions of the component must be accurately programmed in the pick-and-place machine to insure precise pickup and avoid damage during production.

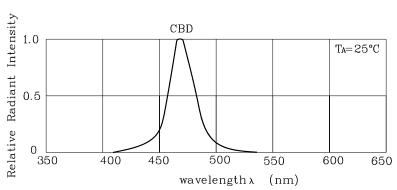


5. As silicone encapsulation is permeable to gases, some corrosive substances such as  $H_2S$  might corrode silver plating of leadframe. Special care should be taken if an LED with silicone encapsulation is to be used near such substances.

Published Date : DEC 30,2010 Drawing No : XDSB5112 V2 Checked : B.L.LIU P. 2/5

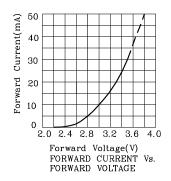


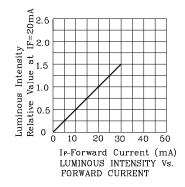
3.5x2.8mm NINJA LED

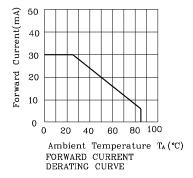


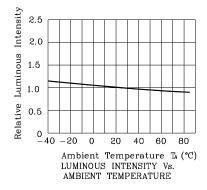
RELATIVE INTENSITY Vs. WAVELENGTH

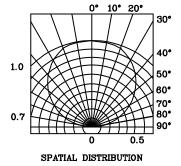
# **♦** CBD











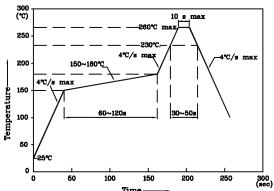
Published Date : DEC 30,2010 Drawing No : XDSB5112 V2 Checked : B.L.LIU P. 3/5



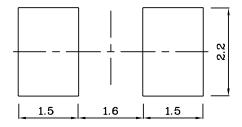
3.5x2.8mm NINJA LED

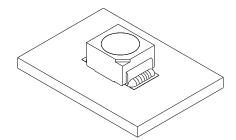
Reflow soldering is recommended and the soldering profile is shown below. Other soldering methods are not recommended as they might cause damage to the product.

Reflow Soldering Profile for SMD Products (Pb-Free Components)

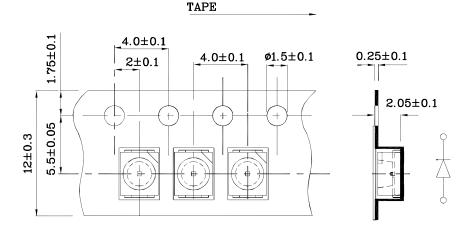


- Notes:
- Maximum soldering temperature should not exceed 260°C
- 2. Recommended reflow temperature: 145°C-260°C
- 3. Do not put stress to the epoxy resin during high temperatures conditions
- ❖ Recommended Soldering Pattern (Units: mm; Tolerance: ±0.1)
- **❖** The device has a single mounting surface. The device must be mounted according to the specifications.





❖ Tape Specification (Units:mm)



## Remarks:

If special sorting is required (e.g. binning based on forward voltage, Luminous intensity / luminous flux, or wavelength), the typical accuracy of the sorting process is as follows:

- 1. Wavelength: +/-1nm
- 2. Luminous intensity / Luminous Flux: +/-15%
- 3. Forward Voltage: +/-0.1V

Note: Accuracy may depend on the sorting parameters.

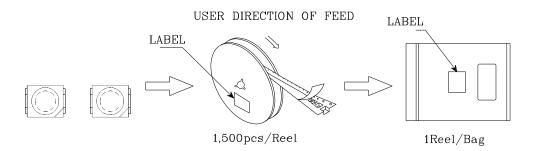
Published Date : DEC 30,2010 Drawing No : XDSB5112 V2 Checked : B.L.LIU P. 4/5

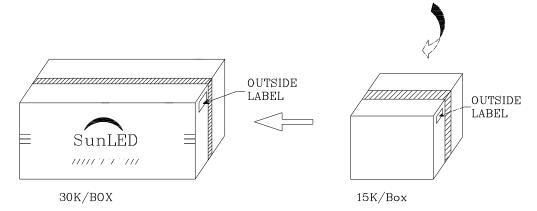


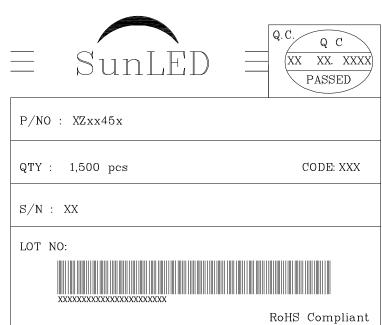
3.5x2.8mm NINJA LED

### PACKING & LABEL SPECIFICATIONS

# XZCBD45SB







 $Published\ Date: DEC\ 30,2010 \qquad \qquad Drawing\ No: XDSB5112 \qquad \qquad V2 \qquad \qquad Checked: B.L.LIU \qquad \qquad P.\ 5/5$ 

