

7.6mmX7.6mm SUPER FLUX LED LAMP

WP7676CSEC/E

HYPER ORANGE

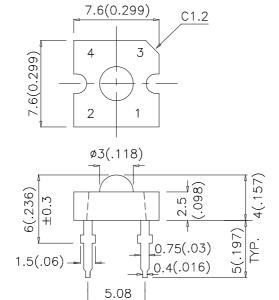
Features

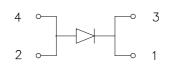
- •SUPER FLUX OUTPUT.
- •DESIGN FOR HIGH CURRENT OPERATION.
- •OUTSTANDING MATERIAL EFFICIENCY.
- •RELIABLE AND RUGGED.
- RoHS COMPLIANT.
- ●UV RATED EPOXY.

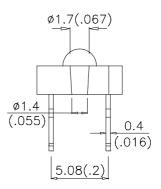
Description

The Hyper Orange source color devices are made with DH InGaAIP on GaAs substrate Light Emitting Diode.

Package Dimensions







- 1. All dimensions are in millimeters (inches).
- 2. Tolerance is ±0.25(0.01") unless otherwise noted.
- Lead spacing is measured where the leads emerge from the package.
 Specifications are subject to change without notice.

SPEC NO: DSAF2274 APPROVED: J. Lu

REV NO: V.1 CHECKED: Allen Liu

(0.2)

DATE: APR/15/2005 DRAWN: B.H.LI

PAGE: 1 OF 3 ERP: 1101010226

Kingbright

Selection Guide

Part No.	Dice	Lens Type	lv (mcd) @ 20mA *70mA		Viewing Angle
			Min.	Тур.	2 θ 1/2
WP7676CSEC/E	HYPER ORANGE(InGaAIP)	WATER CLEAR	480	800	70°
			*1500	*2800	

- 1.01/2 is the angle from optical centerline where the luminous intensity is 1/2 the optical centerline value.
- * Luminous intensity with asterisk is measured at 70mA under 40ms pulse width.
 3.Drive current between 10mA and 30mA are recommended for long term performance.
- 4. Operation at current below 10mA is not recommended.

Electrical / Optical Characteristics at Ta=25°C

Symbol	Parameter	Device	Тур.	Max.	Units	Test Conditions
27601	. a.a.noto	207100	.,,p.	····αλι	0.110	Tool Conditions
λpeak	Peak Wavelength	Hyper Orange	630		nm	IF=20mA
λD	Dominant Wavelength	Hyper Orange	621		nm	IF=20mA
Δλ1/2	Spectral Line Half-width	Hyper Orange	20		nm	IF=20mA
С	Capacitance	Hyper Orange	25		pF	VF=0V;f=1MHz
VF	Forward Voltage	Hyper Orange	2.0	2.5	V	IF=20mA
lR	Reverse Current	Hyper Orange		10	uA	VR = 5V

Absolute Maximum Ratings at Ta=25°C

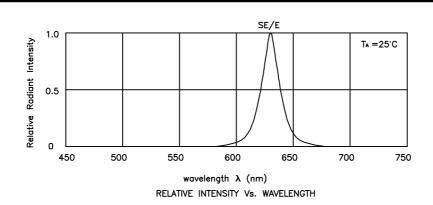
Parameter	Hyper Orange	Units		
Power dissipation	150	mW		
DC Forward Current	30	mA		
Peak Forward Current [1]	195	mA		
Reverse Voltage	5	V		
Operating/Storage Temperature	perature -40°C To +85°C			
Lead Solder Temperature [2]	260°C For 3 Seconds			
Lead Solder Temperature [3]	260°C For 5 Seconds			

Notes:

- 1. 1/10 Duty Cycle, 0.1ms Pulse Width.
- 2. 2mm below package base.
- 3. 5mm below package base.

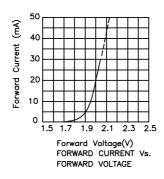
SPEC NO: DSAF2274 **REV NO: V.1** DATE: APR/15/2005 PAGE: 2 OF 3 APPROVED: J. Lu **CHECKED: Allen Liu** DRAWN: B.H.LI ERP: 1101010226

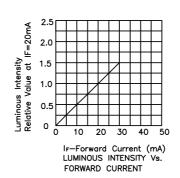
Kingbright

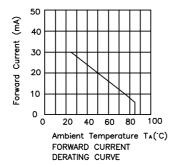


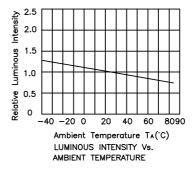
Hyper Orange

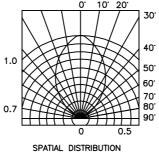
WP7676CSEC/E











Remarks:

If special sorting is required (e.g. binning based on forward voltage, luminous intensity, or wavelength), the typical accuracy of the sorting process is as follows:

- 1. Wavelength: +/-1nm
- 2. Luminous Intensity: +/-15%
- 3. Forward Voltage: +/-0.1V

Note: Accuracy may depend on the sorting parameters.

 SPEC NO: DSAF2274
 REV NO: V.1
 DATE: APR/15/2005
 PAGE: 3 OF 3

 APPROVED: J. Lu
 CHECKED: Allen Liu
 DRAWN: B.H.LI
 ERP: 1101010226