

## 5x5mm SQUARE TOP LED LAMP

WP1553EDT

**ORANGE** 

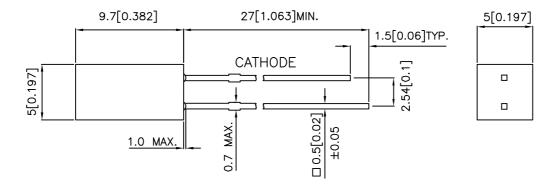
## **Features**

- LOW POWER CONSUMPTION.
- WIDE VIEWING ANGLE.
- •RELIABLE AND RUGGED.
- •EXCELLENT UNIFORMITY OF LIGHT OUTPUT.
- •IDEAL AS FLUSH MOUNTED PANEL INDICATORS.
- •LONG LIFE SOLID STATE RELIABILITY.
- •RoHS COMPLIANT.

## **Description**

The Orange source color devices are made with Gallium Arsenide Phosphide on Gallium Phosphide Orange Light Emitting Diode.

# **Package Dimensions**



## Notes

- 1. All dimensions are in millimeters (inches).
- 2. Tolerance is  $\pm 0.25(0.01")$  unless otherwise noted.
- 3. Lead spacing is measured where the leads emerge from the package.
- 4. Specifications are subject to change without notice.

SPEC NO.: DSAF2621 REV NO.: V.1 DATE: APR/21/2005 PAGE: 1 OF 3

APPROVED: J. Lu CHECKED: Allen Liu DRAWN: S.H.CHEN ERP:1101002165

# Kingbright

## **Selection Guide**

Part No.	Dice Lens Type		Iv (mcd) @ 10 mA		Viewing Angle
			Min. Typ.		201/2
WP1553EDT	ORANGE (GaAsP/GaP)	ORANGE DIFFUSED	3	8	110°

#### Note

# Electrical / Optical Characteristics at Ta=25°C

Symbol	Parameter	Device	Тур.	Max.	Units	Test Conditions
λpeak	Peak Wavelength	Orange	627		nm	IF=20mA
λD	Dominant Wavelength	Orange	625		nm	IF=20mA
Δλ1/2	Spectral Line Half-width	Orange	45		nm	IF=20mA
С	Capacitance	Orange	15		pF	VF=0V;f=1MHz
VF	Forward Voltage	Orange	2.0	2.5	V	IF=20mA
lr	Reverse Current	Orange		10	uA	VR = 5V

# Absolute Maximum Ratings at TA=25°C

Parameter	Orange	Units		
Power dissipation	105	mW		
DC Forward Current	30	mA		
Peak Forward Current [1]	160	mA		
Reverse Voltage	5	V		
Operating / Storage Temperature	-40°C To +85°C			
Lead Solder Temperature [2]	260°C For 3 Seconds			
Lead Solder Temperature [3]	260°C For 5 Seconds			

## Notes

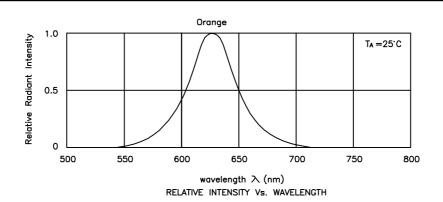
- 1. 1/10 Duty Cycle, 0.1ms Pulse Width.
- 2. 2mm below package base.
- 3. 5mm below package base.

SPEC NO.: DSAF2621 REV NO.: V.1 DATE: APR/21/2005 PAGE: 2 OF 3

APPROVED: J. Lu CHECKED: Allen Liu DRAWN: S.H.CHEN ERP:1101002165

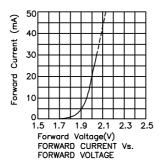
<sup>1.</sup>  $\theta$ 1/2 is the angle from optical centerline where the luminous intensity is 1/2 the optical centerline value.

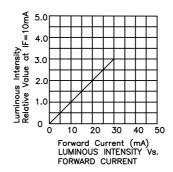
# Kingbright

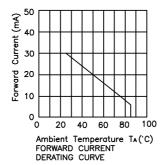


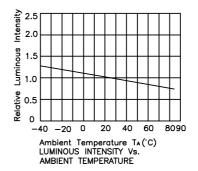
**Orange** 

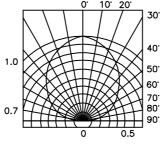
# **WP1553EDT**











SPATIAL DISTRIBUTION

## Remarks

If special sorting is required (e.g. binning based on forward voltage, luminous intensity, or wavelength), the typical accuracy of the sorting process is as follows:

- 1. Wavelength: +/-1nm
- 2. Luminous Intensity: +/-15%
- 3. Forward Voltage: +/-0.1V

Note: Accuracy may depend on the sorting parameters.

SPEC NO.: DSAF2621 REV NO.: V.1 DATE: APR/21/2005 PAGE: 3 OF 3

APPROVED: J. Lu CHECKED: Allen Liu DRAWN: S.H.CHEN ERP:1101002165