

## T-1 (3mm) SOLID STATE LAMP

WP1154PGT

PURE GREEN

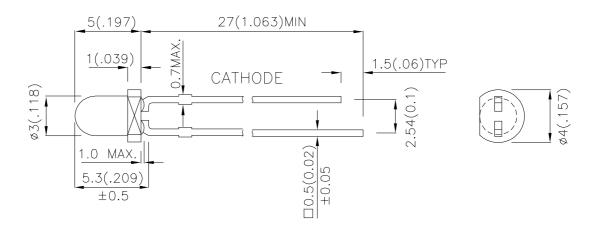
## **Features**

- •LOW POWER CONSUMPTION.
- •POPULAR T-1 DIAMETER PACKAGE.
- •GENERAL PURPOSE LEADS.
- •RELIABLE AND RUGGED.
- •LONG LIFE SOLID STATE RELIABILITY.
- •AVAILABLE ON TAPE AND REEL.
- •Rohs Compliant.

## **Description**

The Pure Green source color devices are made with Gallium Phosphide Pure Green Light Emitting Diode.

## **Package Dimensions**



### Notes

- All dimensions are in millimeters (inches).
- 2. Tolerance is  $\pm 0.25 (0.01")$  unless otherwise noted.
- 3. Lead spacing is measured where the leads emerge from the package.
- 4. Specifications are subject to change without notice.

 SPEC NO: DSAF2125
 REV NO: V.1
 DATE: APR/11/2005
 PAGE: 1 OF 4

 APPROVED: J. Lu
 CHECKED: Allen Liu
 DRAWN: W.J.ZHU
 ERP:1101000709-01

# **Kingbright**

## **Selection Guide**

Part No.	Dice	Lens Type	Iv (mcd) @ 10mA		Viewing Angle
			Min.	Тур.	2 θ 1/2
WP1154PGT	PURE GREEN (GaP)	GREEN TRANSPARENT	3	10	50°

#### Note

## Electrical / Optical Characteristics at Ta=25°C

Symbol	Parameter	Device	Тур.	Max.	Units	Test Conditions
λpeak	Peak Wavelength	Pure Green	555		nm	IF=20mA
λD	Dominant Wavelength	Pure Green	555		nm	IF=20mA
Δλ1/2	Spectral Line Half-width	Pure Green	30		nm	IF=20mA
С	Capacitance	Pure Green	45		pF	VF=0V;f=1MHz
VF	Forward Voltage	Pure Green	2.25	2.5	V	IF=20mA
IR	Reverse Current	Pure Green		10	uA	VR = 5V

## Absolute Maximum Ratings at TA=25°C

Parameter	Pure Green	Units		
Power dissipation	105	mW		
DC Forward Current	25	mA		
Peak Forward Current [1]	135	mA		
Reverse Voltage	5	V		
Operating/Storage Temperature	-40°C To +85°C			
Lead Solder Temperature [2]	260°C For 3 Seconds			
Lead Solder Temperature [3]	260°C For 5 Seconds			

### Notes:

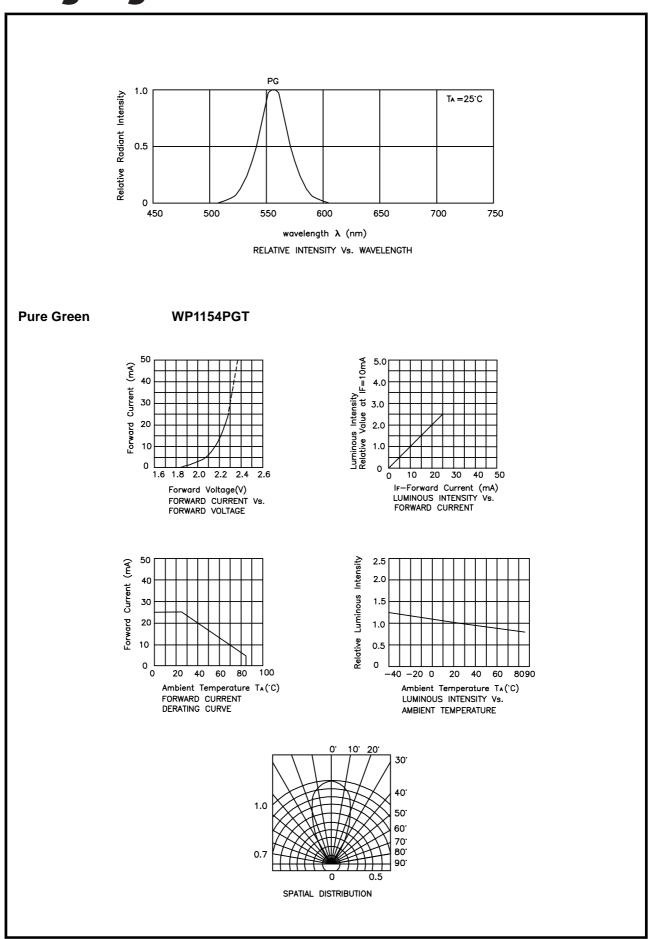
- 1. 1/10 Duty Cycle, 0.1ms Pulse Width.
- 2. 2mm below package base.
- 3. 5mm below package base.

 SPEC NO: DSAF2125
 REV NO: V.1
 DATE: APR/11/2005
 PAGE: 2 OF 4

 APPROVED: J. Lu
 CHECKED: Allen Liu
 DRAWN: W.J.ZHU
 ERP:1101000709-01

<sup>1.</sup>  $\theta$ 1/2 is the angle from optical centerline where the luminous intensity is 1/2 the optical centerline value.

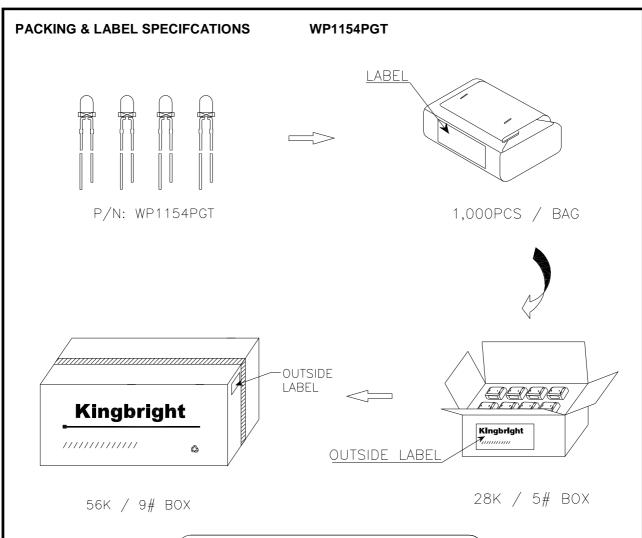
# **Kingbright**




 SPEC NO: DSAF2125
 REV NO: V.1
 DATE: APR/11/2005
 PAGE: 3 OF 4

 APPROVED: J. Lu
 CHECKED: Allen Liu
 DRAWN: W.J.ZHU
 ERP:1101000709-01

# Kingbright





### Remarks:

If special sorting is required (e.g. binning based on forward voltage, luminous intensity, or wavelength),  $\frac{1}{2}$ 

1. Wavelength: +/-1nm

2. Luminous Intensity: +/-15%

3. Forward Voltage: +/-0.1V

Note: Accuracy may depend on the sorting parameters.

the typical accuracy of the sorting process is as follows:

 SPEC NO: DSAF2125
 REV NO: V.1
 DATE: APR/11/2005
 PAGE: 4 OF 4

 APPROVED: J. Lu
 CHECKED: Allen Liu
 DRAWN: W.J.ZHU
 ERP:1101000709-01