

IP68 / IP69K Plastic Connector

Rapid

Secure

High Performance





Company Profile

SOURIAU

Connectors and interconnect systems for harsh environments

The company designs, manufactures and markets high performance interconnect solutions for severe environments from industrial broadline and universal ranges to complex system with integrated functions: filtering, high speed data transmission, hermetic seal, separation mechanism, remote handling, underwater mating, ...



Industrial



Aeronautical



Equipment & system

The dedicated end markets for SOURIAU's products are aeronautical, defense-space and industrial



Railway Geophysics Manufacturing environment Instrumentation Automation & process



Civil & military aircraft Helicopter Weapon delivery system Avionics



Military marine Communications Satellites Launcher & missile

SOURIAU was established in 1917 and has been created by successive acquisitions of the industrial, aeronautical, defense and space activities of SOURIAU, JUPITER and BURNDY.

The Group's products are engineered and manufactured in the USA and Dominican Republic, Europe and Morocco, Japan and India, and sold by a worldwide sales and marketing organization, and in addition to SOURIAU's offices, a large network of licensed distibutors and agents.

SOURIAU complies with most of national and international Quality Assurance Standards, production unit with ISO 14001

Quality Certificate Management System

Environment Certificate Management System Quality Certificate Management System

ISO 9001

ISO 14001

Aeronautic Industry: EN 9100



Contents

Company profile	3 3		Ergonomic plug Backshells Sealing caps	10
Overview TRIM TRIO®	4 U	JTS		11-16
Major features & benefits	5-9		Technical characteristics	. 11
Contact styles	5		Cable plug	12
Rapid and secure locking system6			Jam nut receptacle	13
Rapid and trouble free service6			PCB jam nut receptacle	. 14
Extreme sealing performance7			Accessories	. 15
Contact arrangements			What sealing is	
Rapid and secure panel mounting 9 PCB receptacle	9		Industrial applications	

Description

IP68 / IP69K plastic circular connector with rapid locking system

"UTS" is the latest addition to the well known TRIM TRIO® interconnect system.

'UTS' is a range of Industrial circular multiway connectors available in 3 shell sizes and 9 contact arrangements.

The keywords for the new UTS are: Rapid – Secure – High performance



Rapid refers to the locking system and the total installed cost starting with the wiring & cabling and ending with the installation to the customers equipment. Rapid also refers to the total service on price request, samples and production deliveries.



The secure locking system together with the secure and versatile TRIM TRIO® contacts are giving confidence to both the connection and the customers equipment.

Moreover UTS is part of the well known TRIM TRIO® interconnect system with its more then 40 years of field experience.



Extreme performance on water protection even in dynamic situations this in combination with a rapid and secure locking system makes UTS suitable for any high performance application.

UTS provides a connection that performs faster, easier, safer and more reliable, it makes:

UTS - Part of TRIM TRIO® interconnect system

Overview

UTS* series **Plastic IP68** IP69K

UT0* series Metal shielded IP67/IP68 IP69K

UTG series Metal locking **IP65**

UTP series **Plastic IP65**

MBG series Push pull Min 5000 matings













Size16 contacts (1,6 mm)



Machined



Stamped & formed



Coax**




Fiber optic**



MSM/MS0series Cable & boardmount Jackscrew locking



V.35 series DTE/DCE Modem interface



MSG/MB series Cable & boardmount Lever locking



SMS series Cable & boardmount Rapid mating

** Coax & fiber optic available in #16 For more details about TRIM TRIO® connectors, refer to TRIM TRIO® catalogue or visit our website: www.souriau.com → products → by connector type →TRIM TRIO®

^{*} Size 20 available for UTO & UTS





Different contact styles, selective loading, easy reparability, rapid crimping...rapid assembly

TRIM TRIO® contacts - The most versatile and modular contacts concept

- Available in 4 different contact styles
- Combine all contact styles in same connector
- Suitable for field service and maintenance
- Established for more than 40 years









Machined

Stamped

Coax

Fiber optic

Rapid crimping with TRIM TRIO[®] contacts

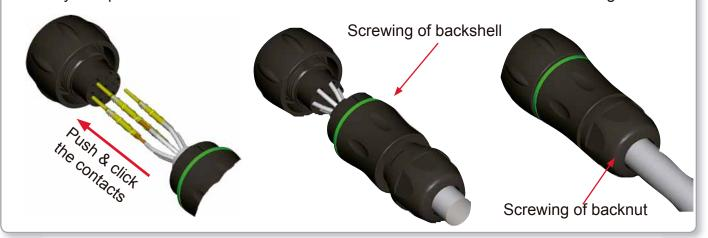
- Reliable and trouble free crimping
- Hand tools for maintenance and production
- Semi automatic bench press & applicators
- Stripper crimpers
- Contacts to be ordered separately
- Refer to TRIM TRIO[®] catalogue

Rapid assembly of contacts

- Push the contact in the cavity until it clicks»
- Selective loading
- Easy to repair

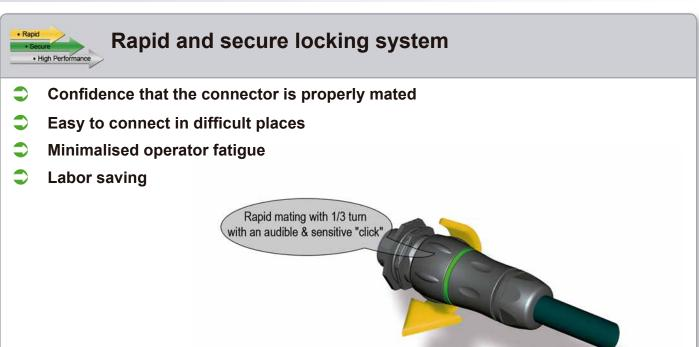
Rapid assembly of backshell

- Limited number of components
- Integrated cable gland
- Backshell suitable for a wide range of cables



UTS: Your first choice in waterproof connectors!

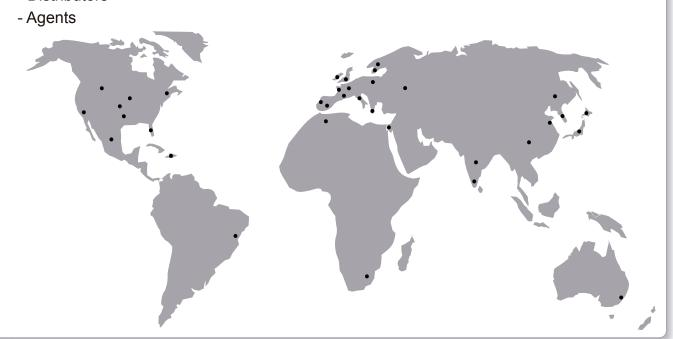






Rapid and trouble free service

- Fast delivery of samples, quotes and production volumes
 - Worldwide network of:
 - Sales units
 - Distributors








Extreme environmental sealing performance

IP68 / IP69K sealing ... even in dynamic situations

Dynamic IP68*

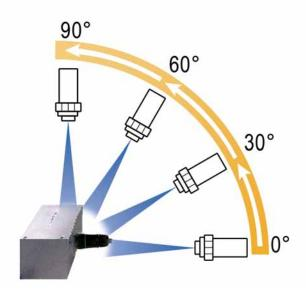
Connector will remain IP68 even when:

- Pulling on the cable
- Bending the cable



Dynamic IP69K*

Connector withstands high pressure water cleaning



* See table page 16 for more details





Multiple contact arrangements with VDE 0110 performances

- Multiple contact arrangements within same connector size
- Different levels of current and rated voltages per VDE 0110
- Available in male and female gender
- Custom version upon request such as:
 - Mixed contact sizes
 - Power versions
 - High speed versions (RJ45, USB, BNC), upon request
- UTS insert arrangements, contact size, rated voltage per VDE 0110 & current ratings

Contact size	# 16 (dia	. 1.6mm)	#20 (dia. 1.0mm)		
Rated voltage	250 V	125 V	125 V		
Overvoltage category	III	III	III		
Pollution degree	3	3	3		
Size 10	* 103	A B B B B B B B B B B B B B B B B B B B	1046 B B C		
Number of contacts	3 (2+ grounding)	4	6		
Max current (per contact)	13A (machined + stamped)	13A (machined + stamped)	7.5A (machined) / 5A (stamped)		
Size 12	* 124 ① 12-4P 3 2-4P	12-10	12:10 12:10 13:10 14:10 15:10 15:10 16		
Number of contacts	4 (3 + grounding)	8	10		
Max current (per contact)	13A (machined + stamped)	13A (machined + stamped)	7.5A (machined)/ 5A (stamped)		
Size 14	* 14.7P 2	14-12 H	14-19 14		
Number of contacts	7 (6 + grounding)	12	19		

^{*} Arrangements with advanced grounding cavity.





Rapid and secure panel mounting



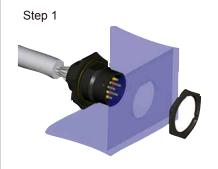
Captive panel seal to prevent misalignment

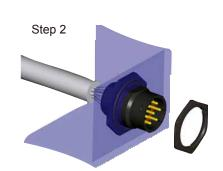
Robust jam nut to guarantee a rapid, secure and vibration proof panel mounting

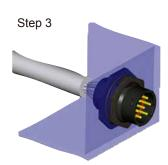
O-ring seal to guarantee sealing between receptacle and plug

D-shape panel cut to ensure correct mounting and to prevent the connector from rotating

Assembly procedure of jam nut receptacle







Rapid Secure High Performance

PCB receptacle...low profile with rapid installation features

Low profile housing to limit space between panel and PCB

Stand-offs to allow cleaning after soldering

Metal hold down clips

- to lock the connector easily on the PCB and to release stress on solder ioints
- Suitable for soldering in a metallised hole

Pre-assembled PCB contacts

- machined or stamped versions available
- different solder tails lengths possible
- different plating options



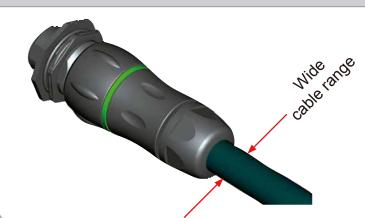


O-ring seal to guarantee sealing between plug and backshell

Colored rings available for visual identification (See accessories page 15)

Rapid Secure High Performance

Backshells...accepting a wide range of cables

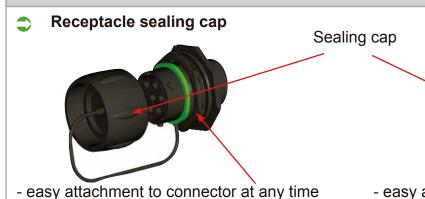


Size 10 2.5 to 8.0 mm Size 12 3.0 to 12.0 mm Size 14 5.0 to 14.0 mm

Low installed cost with reduced number of components



Sealing caps...easy to install...at any time



Plug sealing cap



- easy attachment to connector at any time





Technical characteristics

MECHANICAL

Durability: 250 matings & unmatings

Vibration resistance: Per CEI 60512-4

Thermal shock: Per MIL-STD1344 method 1003

ELECTRICAL

Insulation resistance: 5000 MΩ min
 Test potential: 2000 VAC

As per VDE specifications (see page 8 for more details)

ENVIRONMENTAL

Operating temp: -40°C to + 105°C

Flammability rating: UL94V0 and NFF16101 level 2

Sealing (mated): Dynamic IP68 – 10m under water for 1 week per IEC60529

Dynamic IP69K per DIN40050

• UV resistant: No mechanical degradation or important variation of color after 5

vears of exposure in natural environment (equivalence exposure to

Compliant

sun and moisture as per ISO 4892)

Salt spray: 500 hours

MATERIAL

Connectors + Backshell: Thermoplastic

PLATING (only for PCB version)

Plating for machined contacts: min 0.4 μ gold all over

Plating for stamped contacts: Min 0.4 μ gold in contact area

 $3-5 \mu$ tin on solder tail

Other platings upon request

CONTACT ACCOMMODATION

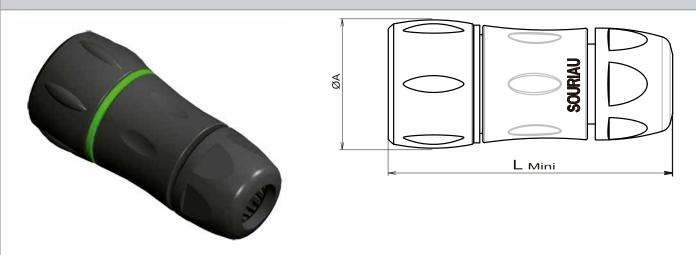
- "UTS" connectors accept TRIM TRIO[®] size 16 or size 20 (depending on arrangement) removable snap-lock contacts
- Contacts to be ordered separately (except PCB versions)
- Refer to TRIM TRIO® catalog for details or visit our website:

www.souriau.com → products → by connector type →TRIM TRIO®→ contacts

In accordance with UL requirements



Cable plug with backshell for pin and socket contacts (UTS6JC...P / UTS6JC...S)



Each plug has 2 seals to cover the specified cable range (See table below).

The standard seal is preassembled

The second seal is supplied as loose piece together with a plug.

PN pin contact	PN socket	Nb of contacts x contact Ø	Shell size	L	ØA	Ø Cable range
UTS6JC103P	UTS6JC103S	3 x 1.6 mm				454.50
UTS6JC104P	UTS6JC104S	4 x 1.6 mm	10	63.2	26.2	1.5 to 5.0 2.5 to 8.00 (standard)
UTS6JC106P	UTS6JC106S	6 x 1.0 mm				2.0 to 0.00 (dandara)
UTS6JC124P	UTS6JC124S	4 x 1.6 mm				224.22
UTS6JC128P	UTS6JC128S	8 x 1.6 mm	12	66.7	29.7	3.0 to 9.0 5.0 to 12.0 (standard)
UTS6JC1210P	UTS6JC1210S	10 x 1.0 mm				0.0 to 12.0 (dtaridard)
UTS6JC147P	UTS6JC147S	7 x 1.6 mm				5.04,40.0
UTS6JC1412P	UTS6JC1412S	12 x 1.6 mm	14	71.5	34.6	5.0 to 12.0 7.0 to 14.0 (standard)
UTS6JC1419P	UTS6JC1419S	19 x 1.0 mm				ris to riis (standard)

For more detail on contact arrangements, see page 8.


Coloured ring supplied as optional extra (See page 15).

Contacts to be ordered separately.

For more details about TRIM TRIO[®] connectors, refer to TRIM TRIO[®] catalogue or visit our website: www.souriau.com → products → by connector type → TRIM TRIO[®] → contacts

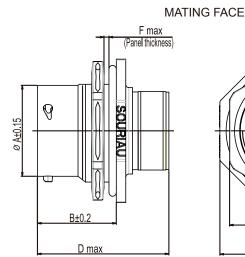
Note: All dimensions are in mm.

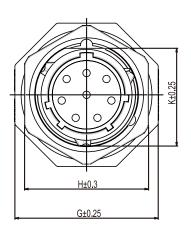
Dimensions are not contractual and may be subject to modifications.



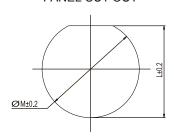
Jam nut receptacle (wire version) for pin and socket contacts (UTS7...P / UTS7...S)







PANEL CUT OUT



PN pin contact	PN socket	Nb of contacts x contact Ø	Shell size	Ø A	В	D Max	F Max	G	Н	К	L	ØМ
UTS7103P	UTS7103S	3 x 1.6 mm										
UTS7104P	UTS7104S	4 x 1.6 mm	10	10 14.9	14.9 19.3	3 33.9	3.2	27.0	22.2	16.6	16.5	17.7
UTS7106P	UTS7106S	6 x 1.0 mm										
UTS7124P	UTS7124S	4 x 1.6 mm										
UTS7128P	UTS7128S	8 x 1.6 mm	12	19.0	19.3	33.9	3.2	31.8	27.0	20.8	21.2	22.5
UTS71210P	UTS71210S	10 x 1.0 mm										
UTS7147P	UTS7147S	7 x 1.6 mm										
UTS71412P	UTS71412S	12 x 1.6 mm	14	22.2	19.3	33.9	3.2	34.9	30.2	23.9	24.3	25.7
UTS71419P	UTS71419S	19 x 1.0 mm										

For more detail on contact arrangements, see page 8.

Coloured ring supplied as optional extra (See page 15).

Contacts to be ordered separately.

For more details about TRIM TRIO® connectors, refer to TRIM TRIO® catalogue or visit our website:

www.souriau.com → products → by connector type →TRIM TRIO®→ contacts

Note: All dimensions are in mm.

Dimensions are not contractual and may be subject to modifications.

For free hanging applications, connector can be equiped with the same backshell as for the plug (please consult us).

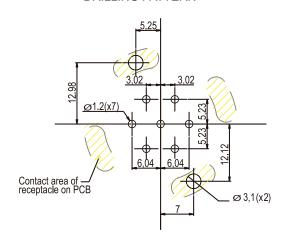


PCB jam nut receptacle for male contacts

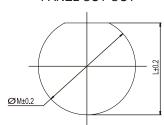
UTS7147PSEK9

MATING FACE F max (Panel thickness) B±0.2 D Max Suitable for PCB thickness up to 3.2 mm

DRILLING PATTERN



PANEL CUT OUT



Shell size	ØA	В	С	D Max	E	F	G	Н	J	L	ØМ
14	22.2	19.3	3	24.5	3.6	3.2	34.9	30.2	4	24.3	25.7

Other arrangements upon request.

Stamped and formed contacts.

Plating:

K9 (std) = Min 0.4μ Gold in contact area,

3 - 5µ Tin on solder tail

 $T = 3 - 5\mu$ Tin all over

Note: All dimensions are in mm.

Dimensions are not contractual and may be subject to modifications.



Accessories

Receptacle sealing cap



Part numbers

Size 10: UTS10DCG Size 12: UTS12DCG Size 14: UTS14DCG


Plug sealing cap



Part numbers

Size 10: UTS610DCG Size 12: UTS612DCG Size 14: UTS614DCG

Colour coding rings



Part numbers for receptacle

Size 10: UTS710CCR* Size 12: UTS712CCR* Size 14: UTS714CCR* * Add G for Green, Y for Yellow, R for Red

Part numbers for plug

Size 10: UTS610CCR* Size 12: UTS612CCR* Size14: UTS614CCR*

* Add G for Green, Y for Yellow, R for Red



What is sealing and how it is specified

- The connector's housing, sealing and locking mechanism protect the connection from external influences such as mechanical shocks, foreign bodies, humidity, dust, water and other fluids.
- The degree of protection is explained in IEC 60529, DIN EN60529 (DIN 40050) standards that categorize connections according to foreign body and water protection.
- The degree of protection is indicated by IP (International Protection) followed by 2 digits (See example below):

First index figure (foreign bodies protection)



Code letters (International Protection)





Index figure	Degree of protection	Index figure	Degree of protection
0	No protection against accidental contact. No protection against solid foreign bodies.	0	No protection against water.
1	Protection against contacts with any large area by hand and against large solid foreign bodies with a diameter bigger than 50mm.	1	Drip-proof. Protection against vertical water drips.
2	Protection against contacts with the fingers. Protection against solid foreign bodies with a diameter bigger than 12mm.	2	Drip-proof. Protection against water drips up to a 15° angle.
3	Protection against tools, wires or similar objects with a diameter bigger than 2.5mm Protection against small solid bodies with a diameter bigger than 2.5mm.	3	Spray-proof. Protection against diagonal water drips up to a 60° angle.
4	As 3 however diameter is bigger than 1mm.	4	Splash-proof. Protection against splashed water from all directions.
5	Full protection against contacts. Protection against interior injurious dust deposits.	5	Hise-proof. Protection against water (out of a nozzle) from all directions.
6	Total protection against contacts. Protection against penetration of dust.	6	Protection against temporary flooding.
	•	7	Protection against temporary immersions.
	•	8	Protection against water pressure. Pressure to be specified by supplier.
	UTS offers high sealing	OK.	High pressure hose-proof.


performance IP68 / IP69K... Even in dynamic situations.



Protection against high pressure water (out of a nozzle) from all directions.




Notes



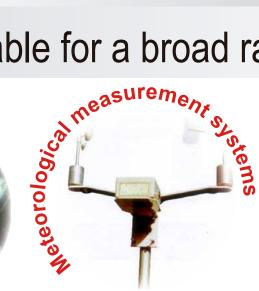


Notes



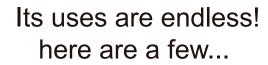
UTS - Suitable for a broad range of applications


















and there is more...:

Coast guage street maintenance,

Wind mills,
Off road equipment,
Antenna dish,
Solar technology,
Machine tools,
Lightning / theatre,
Outdoor advertising,
Food processing,
Elevators & lifts,

Measuring / Test / Inspection, Wheel chairs, Medical applications, etc...



www.souriau.com

