


Chip[™] Fuses 3216FF Series, Fast-Acting









Description

- Fast-acting surface mount fuse
- · Ratings up to 30 amps
- Excellent temperature and cycling characteristics
- · Compatible with reflow and wave solder

Agency Information

- UL Recognition Guide JDYX2 & File E19180.
- CSA Component Acceptance: 053787 C 000 & Class No: 1422 30.
- c Nus Recognition File: E19180, Guide JDYX2/JDYX8 Environmental Data
- Thermal Shock: MIL-STD-202, Method 107, Test Condition B (-65°C to 125°C)
- Vibration: MIL-STD-202, Method 204, Test Condition C (55Hz - 2kHz, 10G)
- Moisture Resistance: MIL-STD-202, Method 106, 10 day cycle
- Solderability: ANSI/J-STD-002, Test B
- Additional resistance to solder heat teast: MIL-STD-202G Method 210F Condition A
- Operating Temperature: -55°C to 125°C

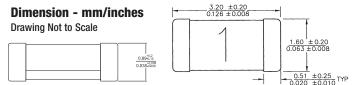
Ordering

 Specify packaging and product code (i.e., TR/3216FF250-R)

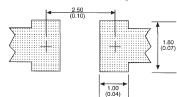
Soldering Method

Wave Immersion: 260°C, 10 sec max.
Infrared Reflow: 260°C, 30 sec max.

Electrical Characteristics					
Amp Rating	% of Amp Rating	Opening Time			
250mA - 30A	100%	4 Hrs. Min.			
1.25A - 3A	200%	60 Sec. Max.			
250mA - 3A	250%	5 Sec. Max.			
4A - 7A	350%	1 Sec. Max.			
10Δ - 30Δ	350%	5 Sec. Max			



Recommended Pad Layout - mm (in)



Specifications									
Part	Volt	Ratings	Interrupting Rating*	Typical DC Cold	Typical Melt	Typical Voltage	Agency Approvals		
Number	Vac	Vdc	(amps) AC/DC	Resistance (Ω)**	I2t (A2S) DC***	Drop (V)†	UR	CSA	cURus
3216FF250-R	32	63	50	3.5000	0.00038	1.40	Х	Х	
3216FF375-R	32	63	50	1.7500	0.00077	0.73	Х	Х	
3216FF500-R	32	63	50	0.9800	0.00190	0.66	Х	Х	
3216FF750-R	32	63	50	0.5400	0.0053	0.63	Х	Х	
3216FF1-R	32	63	50	0.2190	0.030	0.20	Х	Х	
3216FF1.25-R	32	63	50	0.1700	0.046	0.18	Х	Х	
3216FF1.5-R	32	63	50	0.1190	0.093	0.18	Х	Х	
3216FF2-R	32	63	50	0.0660	0.126	0.16	Х	Х	
3216FF2.5-R	32	63	50	0.0460	0.260	0.14	Х	Х	
3216FF3-R	32	63	50	0.0360	0.275	0.13	Х	Х	
3216FF4-R	32	32	50	0.0180	0.337	0.11	Х	Х	
3216FF4.5-R	32	32	50	0.0160	0.405	0.10	Х	Х	
3216FF5-R	32	32	50	0.0140	0.534	0.09	Х	Х	
3216FF6.5-R	32	32	50	0.0086	2.294	0.076	Х	Х	
3216FF7-R	32	32	50	0.0070	3.623	0.078	Х	Х	
3216FF10-R		24	150	0.0045	2.0	0.062	Х		Х
3216FF12-R		24	150	0.0039	7.0	0.070	Х		X
3216FF15-R		24	150	0.0031	25.5	0.066	Х		Х
3216FF20-R		24	150	0.0018	48.6	0.060	Х		Х
3216FF25-R		24	250	0.0014	32.0	0.057	Х		X
3216FF30-R		24	300	0.001	43.0	0.068	Х		Х

^{*} AC Interrupting Rating measured at rated voltage with a unity power factor; DC Interrupting Rating measured at rated voltage, time constant of less than 50 microseconds, battery source

Device designed to carry rated current for four hours minimum. An operating current of 80% or less of rated current is recommended, with further derating required at elevated ambient temperatures.

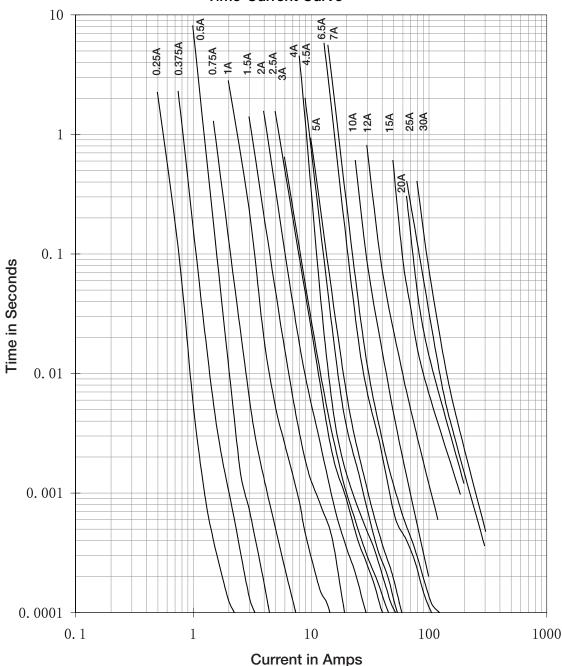


0411 BU-SB11302 Page 1 of 2 Data Sheet 3001

^{**}Typical DC Cold Resistance measured at 10% of rated current

^{***}Typical Melting I²t measured with a battery bank at rated DC voltage, 10x-rated current, not to exceed IR, time constant of calibrated circuit less than 50 microseconds (6.5A - 30A measured at interrupting rating) †Typical Voltage Drop measured at rated current after temperature stabilizes. It is recommended that fuses be mounted with ceramic (white) side facing up.

Time-Current Curve



Packaging				
Packaging Code Prefix	Description			
TR	3000 fuses on 8mm tape-and-reel on a 7 inch (178mm) reel per EIA Standard RS481			

The only controlled copy of this Data Sheet is the electronic read-only version located on the Cooper Bussmann Network Drive. All other copies of this document are by definition uncontrolled. This bulletin is intended to clearly present comprehensive product data and provide technical information that will help the end user with design applications. Cooper Bussmann reserves the right, without notice, to change design or construction of any products and to discontinue or limit distribution of any products. Cooper Bussmann also reserves the right to change or update, without notice, any technical information contained in this bulletin. Once a product has been selected, it should be tested by the user in all possible applications.

Life Support Policy: Cooper Bussmann does not authorize the use of any of its products for use in life support devices or systems without the express written approval of an officer of the Company. Life support systems are devices which support or sustain life, and whose failure to perform, when properly used in accordance with instructions for use provided in the labeling, can be reasonably expected to result in significant injury to the user.

© 2011 Cooper Bussmann www.cooperbussmann.com









0411 BU-SB11302 Page 2 of 2 Data Sheet 3001