

Reimagining the User Experience

Touch Encoder











KEY FEATURES

- Replaces many traditional user input devices (such as switches, keypads, pushbuttons, displays, etc.) with a simple, easy to use device
- Optimal front panel footprint
- Supported gestures: Tap + Swipe + Turn
- High resolution display: 330 PPI (320 X 300)
- Quick user interface development
 - $\,{}_{^{\circ}}$ Intuitive tablet based development platform
 - Library of configurable standard widgets

MATERIALS

- Cover lens: polyester
- Knob: 304 stainless steel with optional black chrome finish or silicone grip
- Rear housing: nylon
- Mounting nut: nylon
- RoHS 2018/863 compliant

- Stores hundreds of screens (32MB memory)
- Incorporates pictures: PNG, JPEG, etc.
- Field upgradable application and firmware
- Robust: sealed to IP67, high impact strength, chemical resistant
- 1,000,000 encoder cycles
- USB 2.0 or CAN J1939 communications with host device

TOUCHSCREEN/DISPLAY

- Optically bonded display and touchscreen for excellent sunlight readability
- Touchscreen construction: high resolution PCAP ITO

Bulletin 1297 Rev1018

General

Device Diameter (O.D.): 2.200 in (55.88 mm) Nominal Display Diameter (V.A.): 1.320in (33.50 mm) Nominal Touchscreen: Projected Capacitive Display - Type: Round Color TFT LCD, 320 X 300 Display - Brightness: 200 Cd/m2 Positions/Revolution: 32 Connector Style: M12 5-Pin Connector or PC Board Connector

Environmental Operating Temp. Range: -20 to 65 $^{\circ}\text{C}$ Storage Temperature: -30 to 70 $^{\circ}\text{C}$ Humidity: 95% @ 65 °C Mechanical Shock: ANSI EP455 5.14.1 Seal (Electronics): IP67 Radiated Immunity: IEC 61000-4-3 80 - 2700 MHz 10 V/M Conducted Immunity: IEC 61000-4-6 LEVEL 2 - 130 dBµV, 150 KHz to 80 MHz ESD: IEC 61000-4-2: 8 kV Contact: 15 kV Air Vibration (Random): 50 - 2000 Hz, 2hr Each Axis ANSI EP455 5.15.2 Chemical Resistance: Designed to survive repeated exposure to most chemicals found in Medical. Off-Highway, and Industrial applications Solar Radiation: ISO 4892.2 Method B Power Frequency Magnetic Field: Meets IEC 61000-4-8, 100 A/m Electrical Fast Transient/Burst: IEC 61000-4-4 ±1kV Coupling Clamp

For more information, contact us at TE@grayhill.com

Conducted Emissions: EN 55011, EN55032 Class B

Radiated Emissions: EN 55011, EN55032 FCC Part 15 Class B

Mechanical

Pushout Force (Max): 45 lbs (200 N) Pullout Force (Max): 45 lbs (200 N) Side Load Force: 45 lbs (200 N) Lens Hardness: 2H Lens Impact: IK5 Mounting Torque (Nominal): 4 - 10 in-lbs Mounting Torque (Max): 14 in-lbs M12 Connector Torque (Max): 14 in-lbs M12 Connector Pull-Out: 15 lbs (66.7 N) Mounting Alignment (Maximum): < 1Deg Weight (Production Unit): 4.25 oz (120.6 g)

Electrical Function

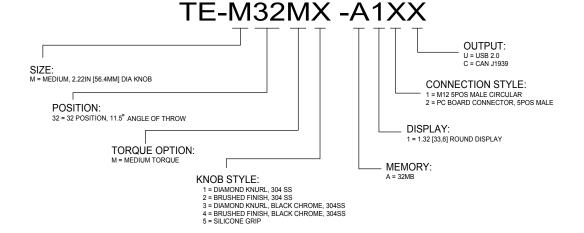
Operating Voltage: SDK: 4.75 to 5.25 Vdc; Component: 4.75 to 18 Vdc; Max Operating Power: 1.5 W @ Max Brightness Memory: 32MB Standby Power Mode: < 100 mW Sleep Mode Wakeup Time: 500 mSec Boot Time: 5 Seconds to O.S. USB Interface: 2.0 Full Speed Composite Device

Encoder Function

CANbus Interface: J1939 Compliant

Initial Rotational Torque: 3.50 ± 2.00 in-oz (Medium Torque Option) Rotational Life: 1,000,000 Cycles Detent Type: Ball Spring Encoder Sensing Technology: Hall Effect

Part Numbers



Software Development Kit P/N: TE-M321-SDK (without iPad) & TE-M321-SDKT (with iPad) * iPad is a registered trade mark of Apple Corporation

Inside the Kit:

Touch Encoder Development Module

CANbus Interface Cable

Red Programming Cable

Power to USB Cable

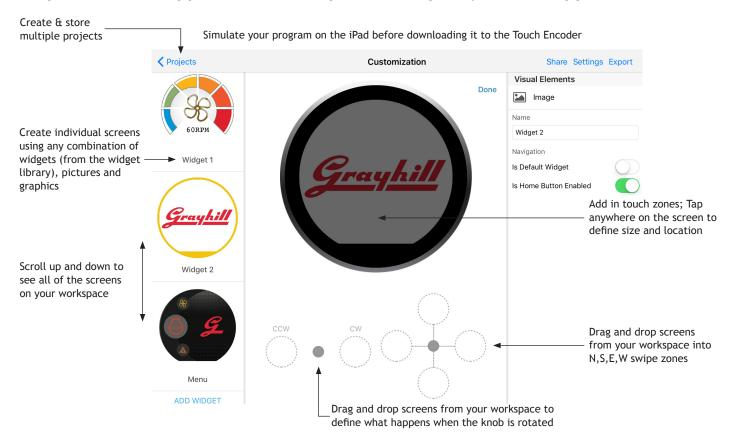
Power Supply Wall Mount

Thumb drive

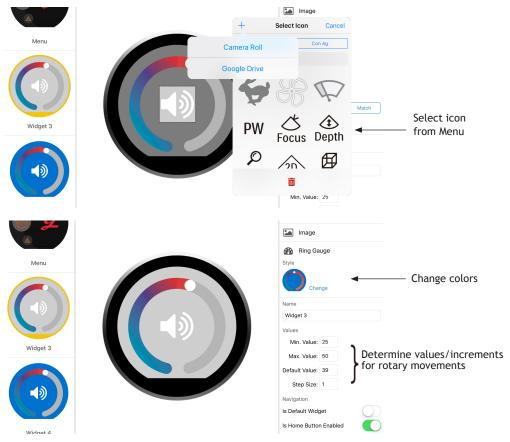
White USB Micro B to USB Type A Adapter Cable



Simple, Intuitive Application Development using Grayhill GIIB App



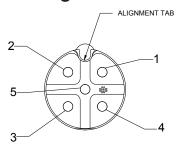
Fully Customizable Standard Widgets



www.grayhill.com

Bulletin 1297 Rev1018

Pin Numbering Detail



CONNECTOR OUTPUT		
PIN#	USB	CAN
1	MODE	MODE
2	VIN	VIN
3	GND	GND
4	USB_D+	CAN_H
5	USB_D-	CAN_L

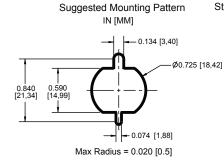
To put device in programming mode: Connect mode pin #1 to GND at power up. Leave mode pin #1 open for run mode (normal operation)

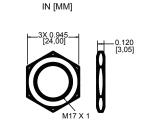
Mode Pin Truth Table @ Power up

Packaging Retainer (remove before use)

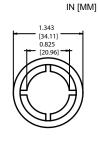
Program Mode	GND
Run Mode	Open

Mounting Information





Standard Plastic Mounting Nut

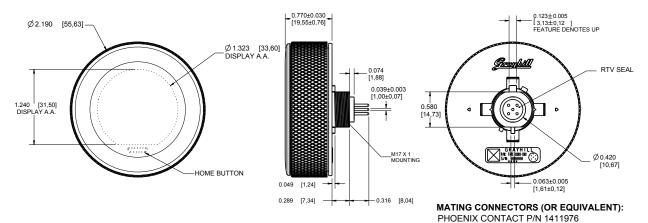


PHOENIX CONTACT P/N 1411977



Dimensions

TE-M32MX-A12X (PC Board 5-Position Male) IN [MM]



TE-M32MX-A11X (M12 5-Position Male) IN [MM]

