

Subminiature Fuses

SR-5H Series, Time-Delay

Description

- Radial leaded time-delay thru-hole fuse
- · Designed to IEC 60127-3, Sheet 4
- · Ideal for electronic lighting ballasts
- cURus Recognized at 300V/100A
- Internationally accepted for primary and secondary overcurrent protection
- · Place directly into PCB or plug into BK/PCS holder
- · High inrush withstand capability
- Compatible with leaded and lead-free reflow and wave solder
- Plastic base/cap, UL 94V0
- · Halogen Free and Lead Free
- Pins are tin-plated copper

Electrical Characteristics								
Rated	1.5 ln	2.1 ln	2.75 In		4 In		10 In	
Current	min	max	min	max	min	max	min	max
400mA-5A	60 min	2 min	400 ms	10 sec	150 ms	3 sec	20 ms	150 ms

Agency Information

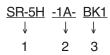
- cURus*: File E19180 JDYX2, JDYX8
- PSE**: File JET5766-31007-1003
- VDE: File 40020842
- VDE Acceptance: File 40020843
- SEMKO: File 902106
- CCC: File 2008010207286826CQC: File CQC08012024960
- EK: File SU05025-8004, SU05025-8005

*cURus: 400mA - 5A @ 300Vac/100A **PSE: 1 - 5A @ 300Vac/100A

Specifications

- Solderability: EIA-186-9E Method 9
- High Frequency Vibration: MIL-STD-202F, Method 201A
- Operating Temperature: -40°C to +85°C
- Soldering Heat Resistance: 260°C, 10S (IEC 60068-2-20)

Ordering

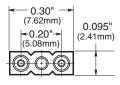


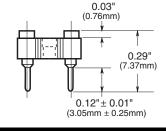
1 Series Number: SR-5H

2 Amp Rating: 1A

3 Packaging Code: BK1 or BK, BK2, AP, AP1


Socket (PCS)





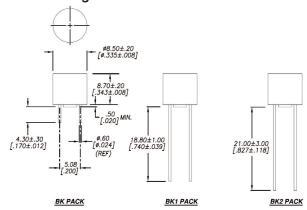




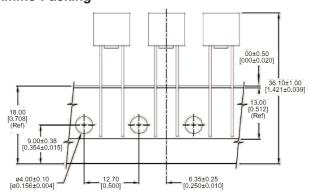


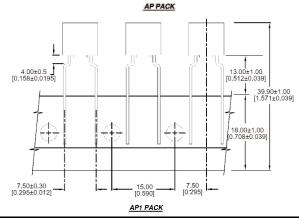
Dimensions-mm

Bulk Packing



Ammo Packing







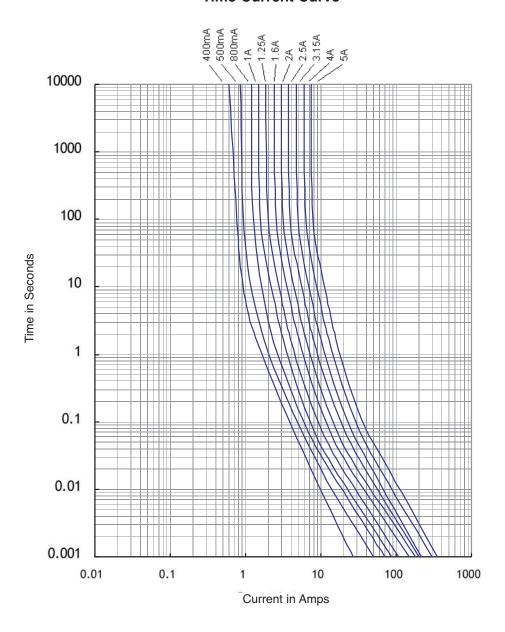
0409 BU-SB08765 Page 1 of 3 Data Sheet 4360

Specifications											
Part	Voltage Rating	Interrupting Rating (amps)@	Typical DC Cold Typical Resistance Melting		Voltage Drop (mV) @ 20°C	Agency Approvals					
Number	Vac	Rated Voltage	(Ω)	l²t	Rated Current	VDE	SEMKO	cURus*	ccc	EK-MARK	PSE*
SR-5H-400mA	250	100	0.285	0.771618	127			X			
SR-5H-500mA	250	100	0.24	2	143			X			
SR-5H-630mA	250	100	0.162	3.5	120			Х			
SR-5H-800mA	250	100	0.113	6.5	107			X			
SR-5H-1A	250	100	0.081	7.5	93	Χ	X	X	Χ	Χ	X
SR-5H-1.25A	250	100	0.06	13	88	Χ	Х	X	Χ	Χ	X
SR-5H-1.6A	250	100	0.043	24	85	Χ	Х	X	Χ	Χ	Χ
SR-5H-2A	250	100	0.031	30	74	Χ	X	X	Χ	Χ	X
SR-5H-2.5A	250	100	0.025	45	75	Χ	Х	X	Χ	Χ	X
SR-5H-3.15A	250	100	0.018	57	73	Χ	Х	X	Χ	Χ	Χ
SR-5H-4A	250	100	0.013	80	65	Χ	Х	Х	Χ	Χ	Χ
SR-5H-5A	250	100	0.007	115	45	X**	Х	Х	X***	Х	Х

^{*} cURus: 400mA - 5A @ 300Vac/100A; PSE: 1 - 5A @ 300Vac/100A ** Acceptance *** CQC

0409 BU-SB08765 Page 2 of 3 Data Sheet 4360

Time-Current Curve



Packaging Suffix					
Packaging Code	Description				
-BK	200 fuses in polybag, Lead L=4.3+/-0.3				
-BK1	200 fuses in polybag, Lead L=18.8+/-1.0				
-BK2	200 fuses in polybag, Lead L=21+/-3.0				
-AP	1000 fuses, ammo-pack, pitch=12.7				
-AP1	1000 fuses, ammo-pack, pitch=15				

The only controlled copy of this Data Sheet is the electronic read-only version located on the Cooper Bussmann Network Drive. All other copies of this document are by definition uncontrolled. This bulletin is intended to clearly present comprehensive product data and provide technical information that will help the end user with design applications. Cooper Bussmann reserves the right, without notice, to change design or construction of any products and to discontinue or limit distribution of any products. Cooper Bussmann also reserves the right to change or update, without notice, any technical information contained in this bulletin. Once a product has been selected, it should be tested by the user in all possible applications.

Life Support Policy: Cooper Bussmann does not authorize the use of any of its products for use in life support devices or systems without the express written approval of an officer of the Company. Life support systems are devices which support or sustain life, and whose failure to perform, when properly used in accordance with instructions for use provided in the labeling, can be reasonably expected to result in significant injury to the user.

© 2009 Cooper Bussmann St. Louis, MO 63178 www.cooperbussmann.com



Bussmann^{*}



Data Sheet 4360



0409 BU-SB08765 Page 3 of 3