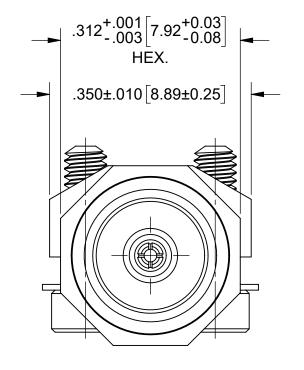
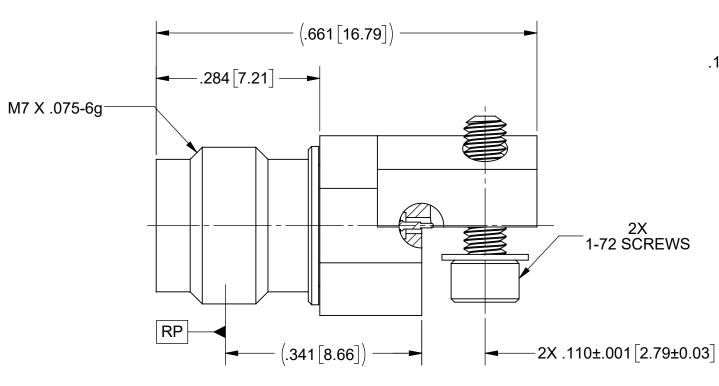
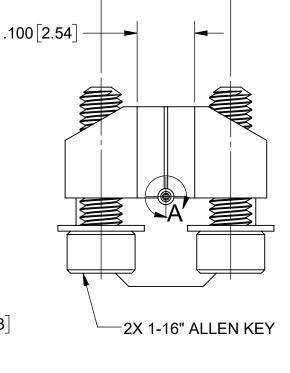
PRODUCT DATA DRAWING **ROHS COMPLIANT**

REVISION HISTORY DESCRIPTION DATE APPROVED NRN 44032 06/19 STW







.225 5.72

MATERIAL:

STAINLESS STEEL PER AMS-5640, ALLOY UNS \$30300, TYPE 1; BODY:

OR ASTM A582 TYPE 303, COND. A

BERYLLIUM COPPER PER ASTM B196, CONTACT:

ALLOY No. UNS C17300, TD04

BEAD: ULTEM 1000 PER ASTM D5205

FINISH:

BODY: PASSIVATED PER AMS-2700

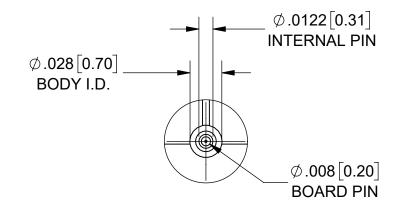
GOLD PER ASTM B488, TYPE II, CODE C, CLASS 1.27, OVER NICKEL PER AMS 2404, .00005" MIN. CONTACT:

PERFORMANCE:

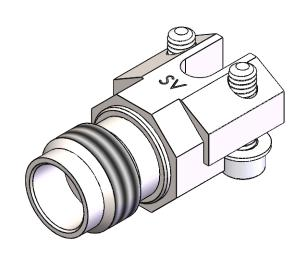
IMPEDANCE: FREQ. RANGE: 50 OHMS

DC TO 50.0 GHz

VSWR: 1.25:1 MAX. DC TO 50.0 GHz



DETAIL A SCALE 12:1



NOTES:

FOR RECOMMENDED FOOTPRINT FOR YOUR PCB, CONTACT SV MICROWAVE SALES DEPARTMENT (sales@svmicro.com, 561-840-1800)

MATERIAL: SEE NOTES FINISH: SEE NOTES	DIMENSIONS ARE IN INCHES TOLERANCES: FRACTIONAL: ±1/64 ANGULAR: X* ±17°0' X*X' ±15' DECIMAL: .X ±.030 .XX ±.010	UNLESS OTHERWISE SPECIFIED 1) ALL DIMENSIONS ARE IN INCHES [MILLIMETERS] 2) ALL DIMENSIONS ARE AFTER PLATING. 3) BREAK CORNERS & EDGES .005 R. MAX. 4) CHAM. 1ST & LAST THREADS. 5) SURFACE ROUGHNESS 63-MIL-STD-10. 6) DIA: S ON COMMON CENTERS TO BE CONCENTRIC WITHIN .005 T.I.R. 7) REMOVE ALL BURRS		Amphenol MICROWAVE 2400 Centrepark West Drive, Suite 100 West Palm Beach, FL 33409		
SURFACE AREA: N/A PROPRIETARY	INTERPRET DIMENSIONS AND TOLERANCES PER ASME Y14.5M - 1994			2.4mm FEMALE EDGE LAUNCH CONNECTOR WITH Ø.008		
THE INFORMATION CONTAINED IN THIS DRAWING IS THE SOLE PROPERTY OF SV MICROWAVE, INC. ANY REPRODUCTION IN PART OR AS A WHOLE WITHOUT THE WRITTEN PERMISSION OF SV MICROWAVE, INC IS PROHIBITED.	THIRD ANGLE PROJECTION	DRAWN:	JDC 06/19/19	LAUNCH PIN		
	+ + - - - - - - - - - -	CHECKED:	STW 06/19/19	B CAGE CODE 95077	DWG. NO. SF1621	-60059
		APPROVED:	STW 06/19/19	SCALE: 6:1		SHEET 1 OF 1