5A 250V AC Qualified Primary Input Voltage Selection Type Power Switch

SDKP Series

This primary voltage changeover switch is a successor to our SDKG.

Power

Push

Slide

Rotary

Encoders

Jog Shuttle

Telephone -hook

Detector

Vibration Sensors


Dual-in-line Package Type

Multi Control Devices

TACT

Push Type Rocker

Slide Type



Features

- The outer dimensions, the mounting type, and the terminal layout specifications are the same as the SDKG series.
- No cadmium is used in contacts.
- Approved from each country's safety standards (C-UL-US, SEMKO).

Applications

 Switching primary input voltage for various export purpose audio equipment including speaker systems and receivers to conform with voltages in destination

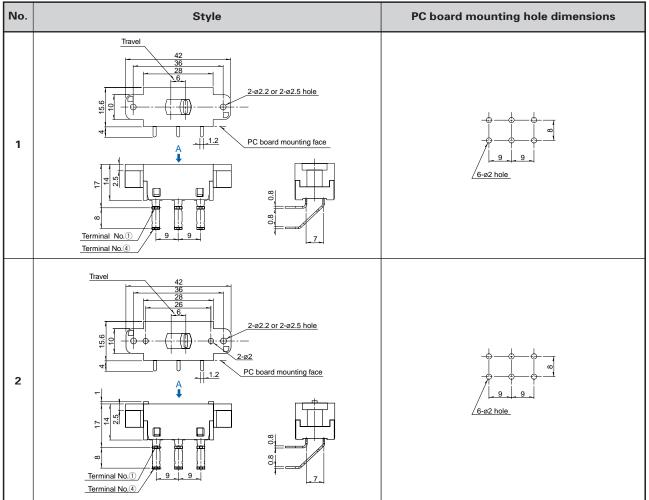
Ratings and Safety Standards

Items	Specifications			
UL CSA	5A 250V AC			
SEMKO	5A 250V∼			
Ratings satisfying local electrical appliance and material safety law	250V 5A=			

Products Line

Circuit arrangement	Travel (mm)	Operating force	Mounting method	Terminal style	Turning stopper	Marking variety	Minimum packing unit (pcs.)	Products No.	Drawing No.
			Self-tap		Without			SDKPA40100	1
DPDT 6	10 ⁺¹⁰ ₋₅ N	(for M2.6)	Right angle	With	Without marking	100	SDKPA40200	2	
		Self-tap		Without			SDKPA40300	1	
			(for M3)		With			SDKPA40400	2

Dimensions Unit: mm



Power

Push

Slide

Rotary

Encoders

Jog Shuttle

Telephone -hook

Detector

Vibration

Sensors Dual-in-line

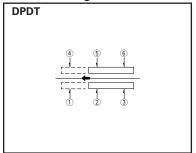
Package Type Multi Control Devices

TACT

Push Type Rocker Type

Slide Type

Circuit Diagram (Viewed from the Direction A)



Products Specifications

Туре		Rocker		Slide					
Items		Series	SDDJE	SDDJF	SDKA	SDKG SDKH	SDKP	SDKT	
Operating temperature range			–10°C to +60°C						
Rating			6A/96A 250V~ 16 (6) /250~ 20A 250V~ 5A 250V AC			0V AC	6A 125V AC		
Contact resistance Electrical performance Insulation resistance		100mΩ max.			$\begin{array}{c} \text{50m}\Omega\text{max.}\\ (\text{SDKG})\\ \text{100m}\Omega\text{max.}\\ (\text{SDKH}) \end{array}$	100m Ω max.	10mΩ max.		
			500MΩ min. 500 V DC			$\begin{array}{c} 500M\Omega\mbox{ min.}\\ (\mbox{SDKG})\\ 100M\Omega\mbox{ min.}\\ (\mbox{SDKH})\\ 500V\mbox{ DC} \end{array}$	500MΩ min. 500V DC	1000MΩ min. 500V DC	
Voltage proof				1,000V AC for 1 min.					
	Robustness of terminal		10N for 1 min.	60N for 1 min.	100N for 1 min.				
	Robustness of actuator	Operating direction	25N		50N			30N	
		Perpendicular direction	25N		50N			10N	
Mechanical performance	Vibration		10 to 55 to 10Hz/min., the amplitude is 1.5mm for all the frequencies, in the 3 direction of X, Y and Z for 2 hours respectively						
	Solderability		230±5℃, 3±0.5s			230±5℃, 3±0.5s		ōs .	
	Resistance to	Manual soldering	350±10℃, 3±0.5s			35	5s		
	soldering heat	Dip soldering	%260±10℃, 10±1s			260±5℃, 10±1		s	
		10,000 cycles			100 cycles		20,000 cycles		
Durability	Operating life		Load : As ratings			Without load		Load : As ratings	
	Co	old	–20±2°C for 96h						
Environmental performance	Dry heat		85±2℃ for 96h						
	Damp heat		40±2℃, 90 to 95%RH for 96h						

Push Type Rocker Type

Slide Type

Power

Push

Slide

Rotary

Encoders

Jog Shuttle Telephone -hook Detector Vibration Sensors Dual-in-line Package Type Multi Control Devices

Note

*Dip soldering can be used on SDDJE For PC board terminal and SDDJF right angle terminal types only.

Safety Standards

1. Safety Standards Outline

Safety standards are established by a country or an organization representing it to protect general users from electrical shock and fire hazards. It establishes standards for electrical devices and components. For electrical equipment manufacturers, utilizing switches that have been safety-approved ensures the safety of the switch. The use of a safety-approved switch also simplifies at least one part of the process of obtaining certification by safety testing.

2. Major Safety Standards

(1) Electrical Appliance and Material Safety Law

The conventional [Electrical Appliance and Material Control Law] has changed to [Electrical Appliance and Material Safety Law] and has been enforced since April 1, 2001. Electrical appliances are categorized into special electric appliances and parts (formerly Class A) and Electrical appliances other than the special electric appliances (formerly Class B). Special electric appliances are required to receive goodness of fit test at a certified test agency and to store the certificate. Also, penal provisions have been reinforced.

(2)UL(Underwriters Laboratories Inc.)

Underwriters Laboratories Inc. (UL) is the American safety approving organization. Its purpose is to ensure consumer safety and protect them from fire hazards. State law requires that equipment to be exported to the United States utilize UL approved power switches or power switches meeting UL standards and capable of passing UL tests.

(3)CSA(Canadian Standards Association)

Canadian Standards Association (CSA) is the Canadian safety testing association and tests electrical and other equipment to ensure the safety of individuals and prevent fire hazards. Provincial law requires that the power switches used in equipment for export to Canada be CSA approved or meet CSA standards.

(4) SEMKO (Svenska Electriska Materielkontrollanstalten)

Svenska Electriska Materielkontrollanstalten (SEMKO) is the Swedish safety testing organization. Its purpose is to prevent electrical shock and fires due to home electrical appliances. Nearly all electrical appliances sold in Sweden must be approved by SEMKO.

(5)BS(British Standard)

British Standard (BS) is the industrial and safety standards of Great Britain. It is made up of such organizations as the BSI and BEAB. It conducts investigations of electrical equipment for verification of safety. Electrical devices do not have to conform to this standard but those that do have a competitive advantage in the marketplace.

(6)VDE(Verband Deutscher Electrotechniker)

Verband Deutscher Electrotechniker (VDE) is the German safety testing organization. It is particularly concerned with preventing hazards to human life and fires. Approval is not mandatory but fines are levied against those companies whose unapproved products cause accidents. Therefore, in reality, conformity is a necessity.

Power

Push

Slide

Rotary

Encoders

Jog Shuttle

Telephone -hook

Detector

Vibration Sensors

Dual-in-line Package Type

Multi Control Devices

TACT

Push Type Rocker Type

Slide Type

Safety Standards

3. Standard Certification System

(1)CB Scheme

This is the international system to simplify the safety certification processes of each country for the purpose of using a safety test certificate (CB Scheme) based on the IEC standard issued by the certification test agency. This system can be used for the power switch to acquire the certificates of European countries and China because the IEC and EN standards conform.

(2) Mutual authentification system of the North American nations

A mutual authentification system is effective with the UL (in the U.S.A.) and CSA (in Canada) and the "C-UL-US" makes UL approved goods sellable in Canada, while the "NRTL/C" makes CSA approved goods sellable in the U.S.A.

4. Explanation of Safety Standard Terms

1. Three insulation classes of the safety standards of IEC standards

Switches are classed according to their type of insulation.

(a) Switches for Class I Appliances

Switches for use with appliances utilizing power plugs with ground pins having a normal level of insulation.

(b) Switches for Class II Appliances

Switches for use with appliances having no ground pin and utilizing double or reinforced insulation.

Micro-gap Construction

This construction is one of the classifications of switches under the IEC standard. Switches in this class have a contact gap of less than 3mm. These switches bear the μ mark. In some case, use of Micro-gap switches may be limited in IEC standard. (Can not be utilized with outdoor electrical implements or computer equipment without power plugs.)

3. Switches not covered in the Electrical Appliance and Material Safety Law

Switches with [structure specialized for building into machines] are precluded from the special electric appliances and parts, and are not required to undergo a goodness of fit test. However, the technology standard must satisfy no less than the special electric appliances and parts. The major reasons for preclusion from the Electrical Appliance and Material Safety Law are as follows: All of our power switches are precluded.

- (1) All except for unipolar/single-throw, unipolar/double-throw, bipolar/single-throw.
- (2) All with signal changing-over switch attached.
- (3) All with lead, fasten, wire-wrapping and printed terminals.
- (4) All without knobs and handles for manual operation.

4. Approval type number

The approval type number means the type number on the safety standard described in the safety standard approval certificate or approval list. Therefore, the approval type number is different from the product number. There are cases where the approval type number varies with the acquired standard, rating, etc. even in the same series of products. When the set manufacturer applies for the set safety standard, the application must be made with the approval type number for the switch to be used.

Push Type

Power

Push

Slide

Rotary

Encoders

Shuttle

Telephone

Detector

Vibration Sensors

Dual-in-line

Package Type

Multi Control

Devices TACT

Jog

-hook

Rocker **Type**

Slide

Type

Safety Standards

5. Meaning of the Marking of Power Switch Ratings

Safety standard	of the Marking of Power				
name Classification of rating	Electrical appliance and material safety law	UL, CSA	IEC standard		
For electronic appliances		TV rating TV - 5 Rated current Symbol on TV rating NOTE: When not indicated rated voltage is 120V AC SDKL, SDDF, etc	Rating for electronic appliances 5A / 80A 250V ~ Alternating current Rated voltage Rated surge current Rated normal current		
For general appliances	All Alps power switches are not governed by the electrical appliance and material safety law.	Ampere rating AC 125V 5A Rated current Rated voltage Alternationg current	Rating for resistive appliance 5A / 250V ~ Alternating current Rated voltage Rated current		
For motors		AC 125V 1/2 HP Output of applicable motor Rated voltage Alternarig current	Rating for resistance and motor load 3 (2) / 250 ~ Alternating current Rating voltage Rated current of applicable motor Rated current under resistive load		

Power switches for electronic appliances: Mainly power switches for electronic appliances such as TV sets, radios and amplifiers. However, if the voltage and current levels are below the ratings, they may be used in other electric appliances.

Power switches for general appliances: These switches are for use in appliances other than electronic appliances or motor appliances that have current surges. However, if the rating of the switch is $1/\sqrt{2}$ or above the surge current of the circuit and meets construction requirements, it may be used in other devices.

Power switches for motor appliances: Mainly for appliances that are motor driven, such as copiers, vacuum cleaners, etc.

Power
Push
Slide
Rotary
Encoders

-hook

Detector

Vibration

Jog Shuttle Telephone

Sensors

Dual-in-line
Package Type

Multi Control
Devices

TACT

Push Type Rocker Type Slide Type