Cinch Connectors Page 1 of 6

## **D**-subminiature

#### Backshells - Super D SDH Series

#### **Features**

- The Cinch Super D Interconnection System is a simple, fast, economical, and reliable way for mating connectors from cable to cable or cable to panel.
- Snap-on Super D plastic hoods captivate connectors providing positive, self-latching, audible mating with reliable retention and Latch-N-Lock quick release disconnect.
- Snap-on Super-D plastic hoods are also available with filler ends to utilize 4-40 mounting hardware.
- Super D hoods are available:
  - Straight (180°) or Right-Angle (90°) cable entry.
  - Sizes: 9, 15, 25, and 37.
  - Sizes 15, 25, and 37 are available in standard or large cable openings.
- Black SDH backshells accommodate any standard metal shell IDC, solder cup, or crimp and poke Dsubminiature connector.
- Gray SDH backshells accommodate the Cinch All-Plastic IDC T-Series connector.
- Each Super-D plastic hood includes a stay band to strain relief the cable wire. Stay band tool SD-MSBT is required. Extra stay bands are available.

#### **Materials**

Hood: Modified phenylene oxide - black for metal shell connectors or gray for all-plastic IDC connectors Latch Block: Diecast zinc

Screws for Latching Blocks: Steel with nickel plating

Stay Band: Steel with zinc plating and clear chromate finish





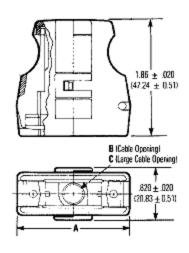
Straight (180°) Cable Entry Black Backshells for Metal Shell Connectors

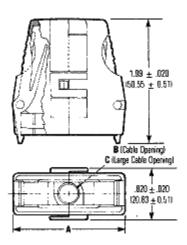


Adapter Hood with Filler Ends

Adapter Hood with Latches

Cinch Connectors Page 2 of 6





#### **Dimensions**

	A ±.020'	' (.58mm)	B ±.020"	(.58mm)	C ±.020'	' (.58mm)
<b>Positions</b>	in	mm	in	mm	in	mm
9	1.47	37.34	0.31	7.87	-	-
15	1.80	45.72	0.31	7.87	0.41	10.41
25	2.35	59.69	0.33	8.40	0.47	11.94
37	2.99	75.95	0.37	9.40	0.50	12.70

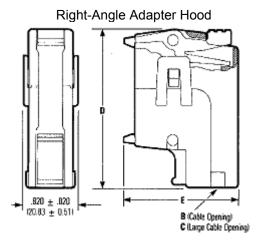
## **Ordering Information**

## Straight (180°) Cable Entry Black Backshells for Metal Shell Connectors

	Lato	hes	Filler	Ends	Filler Ends w/4-40 Screws		
Positions	Standard Cable Opening	Large Cable Opening	Large Standard Cable Opening		Standard Cable Opening	Large Cable Opening	
9	SDH-9BL	N/A	SDH-9BF	N/A	SDH-9BFCS	N/A	
15	SDH-15BL	SDH-15BLL	SDH-15BF	SDH-15BFL	SDH-15BFCS	SDH-15BFLCS	
25	SDH-25BL	SDH-25BLL	SDH-25BF	SDH-25BFL	SDH-25BFCS	SDH-25BFLCS	
37	SDH-37BL	SDH-37BLL	SDH-37BF	SDH-37BFL	SDH-37BFCS	SDH-37BFLCS	

Right-Angle (90°) Cable Entry Black Backshells for Metal Shell Connectors





#### **Dimensions**

	E	3	С		D			
	±.020" (	.58mm)	±.020"	(.58mm)	±.020"	(.58mm)	E±.020"	(.58mm)
<b>Positions</b>	in	mm	in	mm	in	mm	in	mm
9	0.31	7.87	-	-	1.94	49.21	1.25	31.75

Cinch Connectors Page 3 of 6

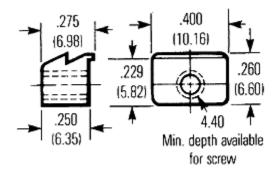
Ì	15	0.31	7.87	0.41	10.41	2.25	57.15	1.34	34.13
	25	0.33	8.40	0.47	11.94	2.94	74.61	1.50	38.10
١	37	0.37	9.40	0.50	12.70	3.59	91.28	1.53	38.89

#### **Ordering Information**

## Right-Angle (90°) Cable Entry Black Backshells for Metal Shell Connectors

	Latches					
Positions	Standard Cable Opening	Large Cable Opening				
9	SDH-9RBL	N/A				
15	SDH-15RBL	SDH-15RBLL				
25	SDH-25RBL	SDH-25RBLL				
37	SDH-37RBL	SDH-37RBLL				

## Latching Blocks for Super D Adapter System



## **Ordering Information**

Description	For Panel Thickness	Qty per pack	Qty Required Per SDH Hood	Catalog Number
Latching Block	N/A	1 each	2 each	SD-LB
Latching Block with SEM Screws	Up to .060"	2 each	2 each	SD-LB-060
Removable Mounting Screws for Adapter Hood	N/A	1 each	2 each	4-40UNC2AX3/4
Latching Block with SEM Screws	.060" to .080"	2 each	2 each	SD-LB-060-080
Latching Block with SEM Screws	.080" to .125"	2 each	2 each	SD-LB-125

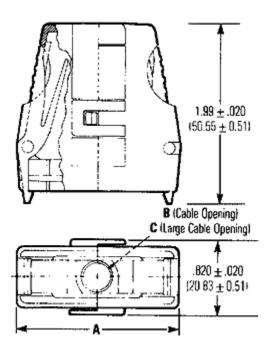
Fits only T Series All-Plastic IDC connector

## Straight (180°) Cable Entry Gray Backshells for All-Plastic Connectors

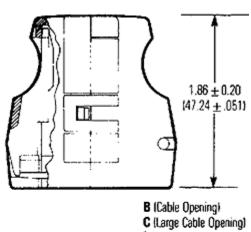
#### With Latches



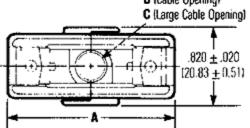
Cinch Connectors Page 4 of 6



With Filler Ends







#### **Dimensions**

	A ±.020	" (.58mm)	B ±.020"	(.58mm)	C ±.020	" (.58mm)
<b>Positions</b>	in	mm	in	mm	in	mm
9	1.47	37.34	0.31	7.87		
15	1.80	45.72	0.31	7.87	0.41	10.41
25	2.35	59.69	0.33	8.40	0.47	11.94
37	2.99	75.95	0.37	9.40	0.50	12.70

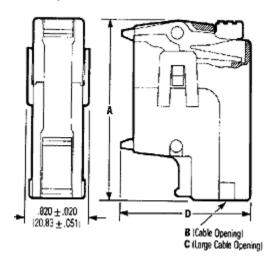
## **Ordering Information**


Straight (180°) Cable Entry Gray Backshells for All-Plastic Connectors

Cinch Connectors Page 5 of 6

	Lato	ches	Filler	Ends	Filler Ends w/4-40 Screws	
Positions	Standard Cable Opening	Large Cable Opening	Standard Cable Opening	Large Cable Opening	Standard Cable Opening	Large Cable Opening
9	SDH-9GL	N/A	SDH-9GF	N/A	SDH-9GFCS	N/A
15	SDH-15GL	SDH-15GLL	SDH-15GF	SDH-15GFL	SDH-15GFCS	SDH-15GFLCS
25	SDH-25GL	SDH-25GLL	SDH-25GF	SDH-25GFL	SDH-25GFCS	SDH-25GFLCS
37	SDH-37GL	SDH-37GLL	SDH-37GF	SDH-37GFL	SDH-37GFCS	SDH-37GFLCS

# Right-Angle (90°) Cable Entry Gray Backshells for All-Plastic Connector Fits only IDC connectors





#### **Dimensions**

	Α		В		С		D	
	±.020"	(.58mm)	±.020" (	(.58mm)	±.020"	(.58mm)	±.020"	(.58mm)
<b>Positions</b>	in	mm	in	mm	in	mm	in	mm
9	1.94	49.21	0.31	7.87			1.25	31.75
15	2.25	57.15	0.31	7.87	0.41	10.41	1.34	34.13
25	2.94	74.61	0.33	8.40	0.47	11.94	1.50	38.10
37	3.59	91.28	0.37	9.40	0.50	12.70	1.53	38.89

## **Ordering Information**

## Right-Angle (90°) Cable Entry Gray Backshells for All-Plastic Connectors

	Latches				
Positions	Standard Cable Opening	Large Cable Opening			
9	SDH-9RGL	N/A			
15	SDH-15RGL	SDH-15RGLL			
25	SDH-25RGL	SDH-25RGLL			
37	SDH-37RGL	SDH-37RGLL			

## **Ordering Information**

#### **Accessories for Gray Backshells**

Positions	Optional Strain Reliefs*	Additional Stay Bands**
9	SD-WC9	SD-9-15-SB
15	SD-WC15	SD-9-15-SB
25	SD-WC25	SD-25-37-SB
37	SD-WC37	SD-25-37-SB

<sup>\*</sup> Two each required per backshell.

Cinch Connectors Page 6 of 6

\*\* Stay band tool #SD-MSBT required.

Screw for screwlocking connector assembly - (2 each required): 4-4ONC2AX3/4.

