October 2014



S3A - S3N General-Purpose Rectifiers

Features

- Low-Profile Package
- Glass-Passivated Junction
- UL Flammability Classification: 94V-0



Cathode Anode ELECTRICAL SYMBOL

Ordering Informations

Part Number	Top Mark	Packing Method				
S3A	S3A	DO-214AB (SMC)	Tape and Reel			
S3B	S3B	DO-214AB (SMC)	Tape and Reel			
S3D	S3D	DO-214AB (SMC)	Tape and Reel			
S3G	S3G	DO-214AB (SMC)	Tape and Reel			
S3J	S3J	DO-214AB (SMC)	Tape and Reel			
S3K	S3K	DO-214AB (SMC)	Tape and Reel			
S3M	S3M	DO-214AB (SMC)	Tape and Reel			
S3N	S3N	DO-214AB (SMC) Tape and R				

Absolute Maximum Ratings

Stresses exceeding the absolute maximum ratings may damage the device. The device may not function or be operable above the recommended operating conditions and stressing the parts to these levels is not recommended. In addition, extended exposure to stresses above the recommended operating conditions may affect device reliability. The absolute maximum ratings are stress ratings only. Values are at $T_A = 25^{\circ}$ C unless otherwise noted.

Symbol	Parameter		Value								
Symbol		S3/	\ S3I	3 S3D	S3G	S3J	S3K	S3M	S3N	Unit	
V _{RRM}	Maximum Repetitive Reverse Voltage		10	200	400	600	800	1000	1200	V	
I _{F(AV)}	Average Rectified Forward Current $T_L = 105^{\circ}C$		3.0								
I _{FSM}	Non-Repetitive Peak Forward Surge Current 8.3 ms Single Half-Sine-Wave		100							А	
T _{STG}	Storage Temperature Range		-55 to +150								
TJ	Operating Junction Temperature Range		-55 to +150							°C	

Thermal Characteristics⁽¹⁾

Symbol	Parameter	Value	Unit
PD	Power Dissipation	2.6	W
R _{θJA}	Thermal Resistance, Junction-to-Ambient	100	°C/W
R _{θJL}	Thermal Resistance, Junction-to-Lead	13	°C/W

Note:

1. Device is mounted on FR-4 PCB 0.013 mm. Land pattern size: refer to the package drawing. Trace size: force line = 50 mil & sense line = 4 mil.

Electrical Characteristics

Values are at $T_A = 25^{\circ}C$ unless otherwise noted.

Symbol	Parameter	Conditions	Value						Unit			
Symbol Parameter		Conditions	S3A	S3B	S3D	S3G	S3J	S3K	S3M	S3N	Unit	
V _F	Maximum Forward Voltage	I _F = 3.0 A		1.2					V			
t _{rr}	Maximum Reverse Recovery Time	$I_{F} = 0.5 \text{ A},$ $I_{R} = 1.0 \text{ A},$ $I_{rr} = 0.25 \text{ A}$		2.5					μs			
	Maximum Reverse Current	$T_A = 25^{\circ}C$		5					μA			
I _R	at rated V _R		250							μΑ		
C _T	Typical Total Capacitance	V _R = 4.0 V, f = 1.0 MHz				6	60				pF	



Typical Performance Characteristics

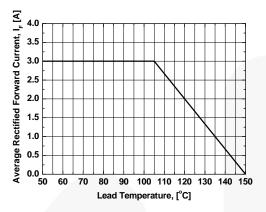


Figure 1. Forward Current Derating Curve

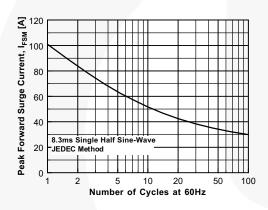
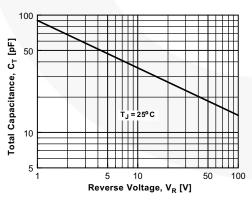


Figure 3. Non-Repetitive Surge Current





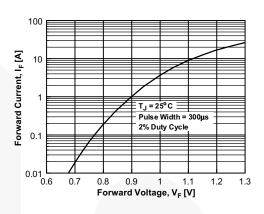


Figure 2. Forward Voltage Characteristics

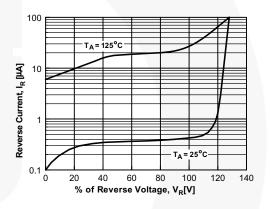
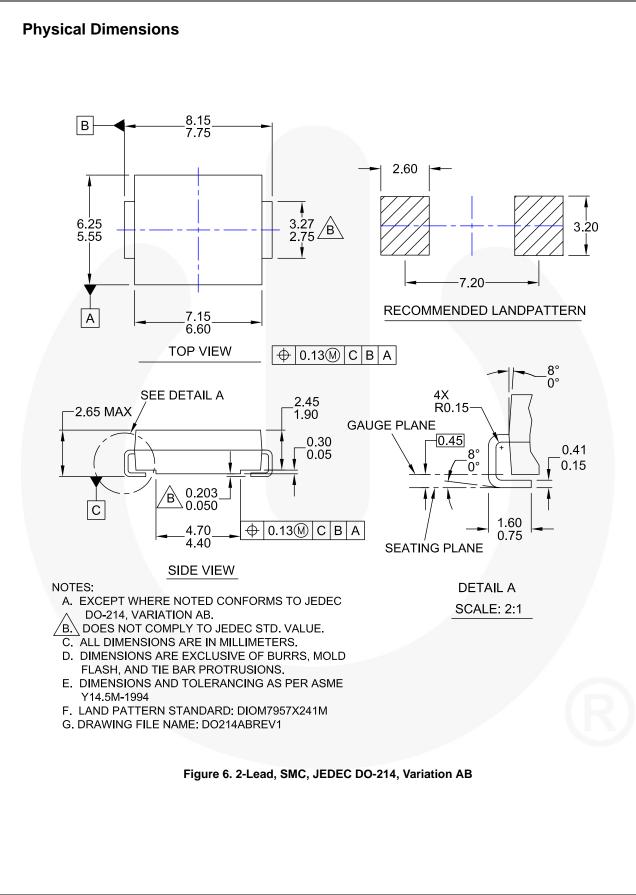


Figure 4. Reverse Current vs. Reverse Voltage

© 2001 Fairchild Semiconductor Corporation S3A - S3N Rev. 1.2.0



FAIRCHILD. TRADEMARKS The following includes registered and unregistered trademarks and service marks, owned by Fairchild Semiconductor and/or its global subsidiaries, and is not intended to be an exhaustive list of all such trademarks. F-PFS™ AccuPower™ Awinda[®] AX-CAP[®]* FRFET® Global Power ResourceSM TinyBoost[®] PowerTrench[®] GreenBridge™ BitSiC™ TinyBuck® PowerXS™ Build it Now™ TinyCalc™ Green FPS™ Programmable Active Droop™ TinyLogic® CorePLUS™ Green FPS™ e-Series™ **QFET**[®] CorePOWER™ Gmax™ QS™ **TINYOPTO™** CROSSVOLT™ GTO™ TinyPower™ Quiet Series™ TinyPWM™ CTL™ IntelliMAX™ RapidConfigure™ TinyWire™ Current Transfer Logic™ ISOPLANAR™ TranSiC™ DEUXPEED® Making Small Speakers Sound Louder Saving our world, 1mW/W/kW at a time™ Dual Cool™ and Better[™] TriFault Detect™ SignalWise™ **EcoSPARK**[®] TRUECURRENT®* MegaBuck™ SmartMax™ EfficientMax™ MICROCOUPLER™ µSerDes™ SMART START™ ESBC™ MicroFET™ F® Solutions for Your Success™ MicroPak™ SPM[®] MicroPak2™ LIHC Fairchild® STEALTH™ MillerDrive™ Ultra FRFET™ Fairchild Semiconductor® SuperFFT[®] MotionMax™ UniFET™ FACT Quiet Series™ SuperSOT™-3 MotionGrid® VCX™ FACT[®] FAST[®] SuperSOT™-6 MTi[®] VisualMax™ SuperSOT™-8 MTx® VoltagePlus™ FastvCore™ SupreMOS[®] MVN[®] XS™ FETBench™ SyncFET™ mWSaver® Xsens™ Sync-Lock™ **FPS™** OptoHiT™ 仙童™

* Trademarks of System General Corporation, used under license by Fairchild Semiconductor.

DISCLAIMER

FAIRCHILD SEMICONDUCTOR RESERVES THE RIGHT TO MAKE CHANGES WITHOUT FURTHER NOTICE TO ANY PRODUCTS HEREIN TO IMPROVE RELIABILITY, FUNCTION, OR DESIGN. TO OBTAIN THE LATEST, MOST UP-TO-DATE DATASHEET AND PRODUCT INFORMATION, VISIT OUR WEBSITE AT <u>HTTP://WWW.FAIRCHILDSEMI.COM</u>, FAIRCHILD DOES NOT ASSUME ANY LIABILITY ARISING OUT OF THE APPLICATION OR USE OF ANY PRODUCT OR CIRCUIT DESCRIBED HEREIN; NEITHER DOES IT CONVEY ANY LICENSE UNDER ITS PATENT RIGHTS, NOR THE RIGHTS OF OTHERS. THESE SPECIFICATIONS DO NOT EXPAND THE TERMS OF FAIRCHILD'S WORLDWIDE TERMS AND CONDITIONS, SPECIFICALLY THE WARRANTY THEREIN, WHICH COVERS THESE PRODUCTS.

LIFE SUPPORT POLICY

FAIRCHILD'S PRODUCTS ARE NOT AUTHORIZED FOR USE AS CRITICAL COMPONENTS IN LIFE SUPPORT DEVICES OR SYSTEMS WITHOUT THE EXPRESS WRITTEN APPROVAL OF FAIRCHILD SEMICONDUCTOR CORPORATION.

As used herein:

- Life support devices or systems are devices or systems which, (a) are intended for surgical implant into the body or (b) support or sustain life, and (c) whose failure to perform when properly used in accordance with instructions for use provided in the labeling, can be reasonably expected to result in a significant injury of the user.
- A critical component in any component of a life support, device, or system whose failure to perform can be reasonably expected to cause the failure of the life support device or system, or to affect its safety or effectiveness.

ANTI-COUNTERFEITING POLICY

Fairchild Semiconductor Corporation's Anti-Counterfeiting Policy. Fairchild's Anti-Counterfeiting Policy is also stated on our external website, www.fairchildsemi.com, under Sales Support.

Counterfeiting of semiconductor parts is a growing problem in the industry. All manufacturers of semiconductor products are experiencing counterfeiting of their parts. Customers who inadvertently purchase counterfeit parts experience many problems such as loss of brand reputation, substandard performance, failed applications, and increased cost of production and manufacturing delays. Fairchild is taking strong measures to protect ourselves and our customers from the proliferation of counterfeit parts. Fairchild strongly encourages customers to purchase Fairchild parts either directly from Fairchild or from Authorized Fairchild Distributors who are listed by country on our web page cited above. Products customers buy either from Fairchild directly or from Authorized Fairchild Distributors are genuine parts, have full traceability, meet Fairchild's quality standards for handling and storage and provide access to Fairchild's full range of up-to-date technical and product information. Fairchild and our Authorized Distributors will stand behind all warranties and will appropriately address any warranty issues that may arise. Fairchild will not provide any warranty coverage or other assistance for parts bought from Unauthorized Sources. Fairchild is committed to combat this global problem and encourage our customers to do their part in stopping this practice by buying direct or from authorized distributors.

PRODUCT STATUS DEFINITIONS

Definition of Terms							
Datasheet Identification	Product Status	Definition					
Advance Information	Formative / In Design	Datasheet contains the design specifications for product development. Specifications may change in any manner without notice.					
Preliminary	First Production	Datasheet contains preliminary data; supplementary data will be published at a later date. Fairchild Semiconductor reserves the right to make changes at any time without notice to improve design.					
No Identification Needed	Full Production	Datasheet contains final specifications. Fairchild Semiconductor reserves the right to make changes at any time without notice to improve the design.					
Obsolete	Not In Production	Datasheet contains specifications on a product that is discontinued by Fairchild Semiconductor. The datasheet is for reference information only.					

Rev. I71 www.fairchildsemi.com