

RTF Series 7.2mm x 7.2mm Low Profile Rotary DIP Switches

Features/Benefits

- New generation
- Most compact rotary DIP switch
- Thru-hole, Crimped, J-Hook, Angled and Surface Mount Models
- New designs with different actuators
- *IP67*
- RoHS compatible and compliant

Typical Applications

- Industrial and control automa-
- Computer and peripherals
- Instrumentation
- Security devices

















Specifications

CONTACT RATING: 100mA, DC 5V (switching)

100mA, DC 50V (non-switching)

MECHANICAL & ELECTRICAL LIFE: 10,000 cycles INITIAL CONTACT RESISTANCE: 100 milliohms max. INSULATION RESISTANCE: 100 megohms min. OPERATING TEMPERATURE: -25°C to 85°C. STORAGE TEMPERATURE: -40°C to 85°C.

OPERATING FORCE: 200 gf max.

SOLDER CONDITIONS:

- Iron soldering: C/K/S/A/J termination: 3s/350°C - Wave soldering: C/K/A termination: 5s/280°C - Reflow soldering: S/J termination: 10s/260°C
- SOLDERABILITY: Dip and look solderability testing per C&K spec #448

PACKAGING: Switches are supplied in rigid dispensing tubes in full-tube quantities only, this may affect order quantities. Number of switches per tube varies with model. Tape and reel packing is only available with "S" and "J" type terminations.

Materials

COVER: Stainless steel

BASE: LCP ACTUATOR: LCP

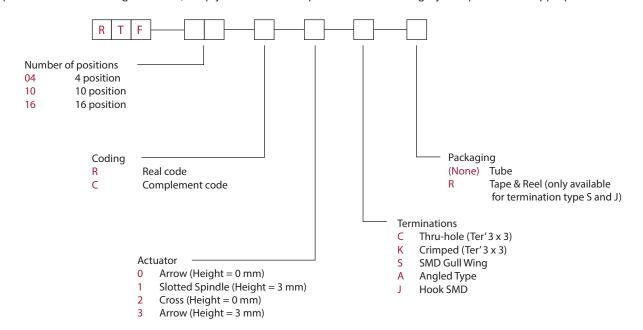
CONTACTS: Phosphor bronze

SPRING & GUIDE PLATE: Stainless steel

TERMINALS: Brass O-RING: Silicon

How To Order

The Build-A Switch concept allows you to mix and match options to create the switch you need. Below is a complete listing of options shown in catalog. To order, simply select desired option from each category and place in the appropriate box.





Projection Dimensions are shown: Inch (mm)

www.ckswitches.com

Third Angle



7.2mm x 7.2mm Low Profile Rotary DIP Switches

CODING







R Real Code

04 POSITION

_								
			Real Code					
			С	1	5	4	8	
F	POSITION	0						
- 18		1						
- 1'		2			٠			
- -	2	3		*				
_								

- 10)	70	SII	101

Г			Real Code						
		С	1	5	4	8			
	0								
	1								
z	2								
10 POSITION	3								
SOS	4	٠			*				
0	5								
	6			*	*				
	7			٠					
	8					*			
	9								

16 POSITION

		Real Code								
		С	1	5	4	8				
	0	*								
	1									
	2	*		*						
	3									
_	4	*			*					
I POSITION	5	٠			*					
Š	6									
9	7				*					
-	8	*								
	9					*				
	Α	*				*				
	В		٠			*				
	С	*								
	D				*	*				
	Ε									
	F				*					

C Complement Code

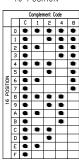
04 POSITION

	Complement Code							
C 1 2 4 8								
ž	0	*	*	*	*	*		
POSITIO	1					*		
	2	*	*		*	*		
8	3							

10 POSITION

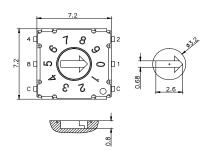
	10 1 00111011								
	Complement Code								
		С	1	5	4	8			
	0	*	*	*	*	*			
	1								
Z.	2		*		*	*			
Ĕ	3				٠	۰			
10 POSITION	4	*	*	*		*			
유	5	٠		٠					
	6								
	7								
	8								
	9								

16 POSITION

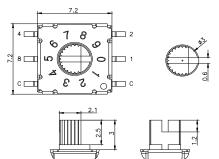


ACTUATOR

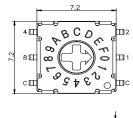
O Arrow (Height = 0 mm)



1 Slotted Spindle (Height = 3 mm)



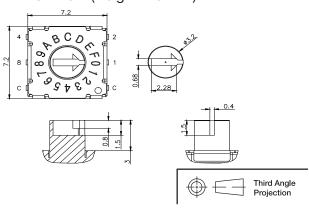
2 Cross (Height = 0 mm)







3 Arrow (Height = 3 mm)





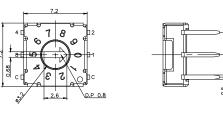
Dimensions are shown: Inch (mm) Specifications and dimensions subject to change

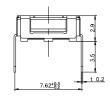


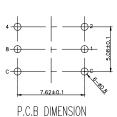
RTF Series 7.2mm x 7.2mm Low Profile Rotary DIP Switches

TERMINATIONS

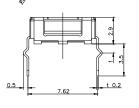


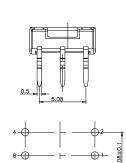






4 III & C D III 2

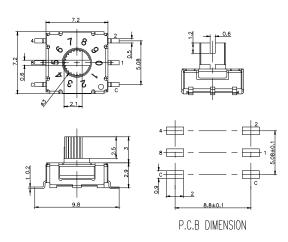




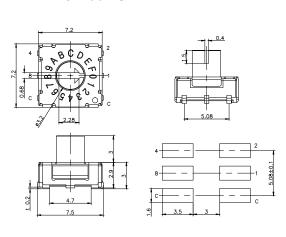
K Crimped (Ter' 3 x 3)

P.C.B DIMENSION

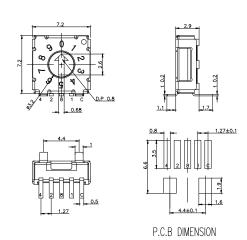
S SMD Gull Wing



J Hook SMD



A Angled Type





Dimensions are shown: Inch (mm) Specifications and dimensions subject to change



7.2mm x 7.2mm Low Profile Rotary DIP Switches



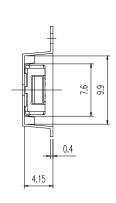


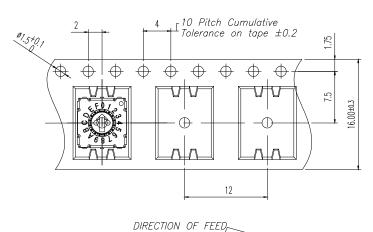
Н

DIP

TAPE & REEL

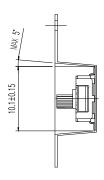
The tape and reel is applicable for Actuator 0 or 2 with Termination S or J 1300 pcs/reel

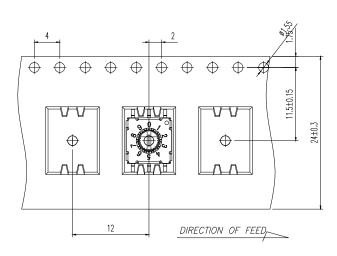


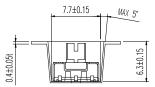


7.7

The tape and reel is applicable for Actuator 1 or 3 with Termination S or J 800 pcs/reel









Dimensions are shown: Inch (mm) Specifications and dimensions subject to change



H-42