



RI-60 SMD Series Dry Reed Switch



RI-60 SMD Series

Ultra-miniature dry-reed switch hermetically sealed in a gas-filled glass envelope. Single-pole, single-throw (SPST) type, having normally open contacts, and containing two magnetically actuated reeds.

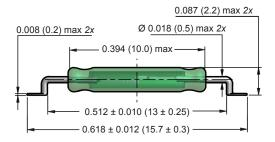
The switch is of the double-ended type and may be actuated by an electromagnet, a permanent magnet or a combination of both. The device is intended for use in relays, sensors, pulse counters or similar devices.

RI-60 SMD Series Features

- Ideal for ATE switching
- Contact layers: gold, sputtered ruthenium
- Superior glass-to-metal seal and blade alignment
- Excellent life expectancy and reliability
- RoHS Compliant

Dimensions for RI-60 SMD Series

All Dimension in inches (mm) nominal



Based on standard RI-60 models

0.047 (1.2) max 2x Ø 0.069 (1.8) max 0.650 (16.5) 0.492 (12.5) * SUGGESTED PAD LAYOUT 0.079 (2) 2x 0.059 (1.5) 2x

* For other pad layouts please contact us.

Coils

All characteristics are measured using the Philips Standard Coil. For definitions of the Philips Standard Coil, refer to "Application Notes" in the Reed Switch Technical & Application Information Section of this catalog.

Life expectancy and reliability

The life expectancy data given below are valid for a coil energized at 1.25 times the published maximum operate value for each type in the RI-60 series.

No load conditions (operating frequency: 100Hz)

Life expectancy: min. 10^9 operations with a failure rate of less than 2×10^{-10} with a confidence level of 90%. End of life criteria:

Contact resistance > 1Ω after 2 ms

Release time > 2 ms (latching or contact sticking).

Loaded conditions (resistive load: 5 V; 100 mA; operating frequency: 125 Hz)

Life expectancy: min. 2×10^7 operations with a failure rate of less than 10^{-8} with a confidence level of 90%.

End of life criteria:

Contact resistance $> 1\Omega$ after 2.5 ms Release time > 1 ms (latching or contact sticking).

Loaded conditions (resistive load: 20 V; 500 mA; operating frequency: 125 Hz)

Life expectancy: min. 2×10^7 operations with a failure rate of less than 10^{-8} with a confidence level of 90%. End of life criteria:

Contact resistance > 2Ω after 2.5 ms

Release time > 2.5 ms (latching or contact sticking). Switching different loads involves different life expectancy and reliability data. Further information is available on request.

Mechanical Data

Contact arrangement is normally open; lead finish is tinned; net mass is approximately 90mg; and can be mounted in any position.

Shock

The switches are tested in accordance with "IEC 68-2-27", test Ea (peak acceleration 100 G, half sinewave; duration

RI-60 SMD Series Dry Reed Switch

Technical Specifications

Parameters	Test Conditions	Units	RI-60
Operating Characteristics			
Operate Range		AT	7-21
Release Range		AT	3 (min)
Operate Time - including Bounce (typ.)		ms	0.15
Bounce Time (typ.)		ms	0.035
Release Time (max)		μs	20
Resonant Frequency (typ.)		Hz	11300
Electrical Characteristics			
Switched Power (max)		W	10
Switched Voltage DC (max)		V	200
Switched Voltage AC, RMS value (max)		V	140
Switched Current DC (max)		mA	500
Switched Current AC, RMS value (max)		mA	500
Carry Current DC (max)		mA	500
Breakdown Voltage (min)		V	230
Contact Resistance (initial max.)		mΩ	125
Contact Resistance (initial typ.)		mΩ	95
Contact Capacitance (max)	without test coil	pF	0.25
Insulation Resistance (min)	RH ≤ 45%	ΜΩ	10^{6}

11 ms). Such a shock will not cause an open switch (no magnetic field present) to close, nor a switch kept closed by an 80 AT coil to open.

Vibration

The switches are tested in accordance with "IEC 68-2-26", test Fc (acceleration 10G; below cross-over-frequency 57 to 62 Hz; amplitude 0.75 mm; frequency range 10 to 2000 Hz; duration 90 minutes.) Such a vibration will not cause an open switch (no magnetic field present) to close, nor a switch kept closed by an 80 AT coil to open.

Mechanical Strength

The robustness of the terminations is tested in accordance with "IEC 68-2-21", test Ua1 (load 10 N).

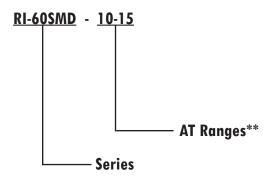
Operating and Storage Temperature

Operating ambient temperature; min: -55°C; max: +125°C. Storage temperature; min: -55°; max: +125°C. Note: Temperature excursions up to 150°C may be permissible. For more information contact your nearest Comus Group sales office.

Soldering

The switch can withstand soldering heat in accordance with "IEC 68-2-20", test Tb, method 1B: solder bath at 350 ± 10 °C for 3.5 ± 0.5 s. Solderability is tested in accordance with "IEC 68-2-20" test Ta, method 3: solder globule temperature 235°C; ageing 1b: 4 hours steam.

ORDERING INFORMATION



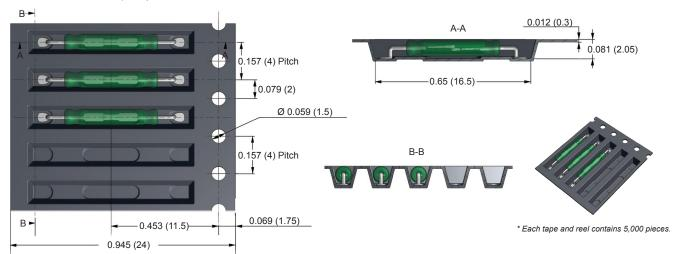
**Customer specific AT ranges are possible. Please contact your local sales representative.

As part of the company policy of continued product improvement, specifications
may change without notice. Our sales office will be pleased to help you with the
latest information on this product range and the details of our full design and
manufacturing service. All products are supplied to our standard conditions of
sale unless otherwise agreed in writing.

RI-60 SMD Series Dry Reed Switch

Dimensions for RI-60 SMD Tape and Reel

All Dimension in inches (mm) nominal





Comus International 454 Allwood Road Clifton, New Jersey 07012 U.S.A

Tel: (1)973 - 777 - 6900 Fax: (1)973 - 777 - 8405 email: info@comus-intl.com Website: http://www.comus-intl.com ISO 9001:2008

CERTIFICATE NO: 03-12314



Assemtech Europe Limited
Unit 7, Rice Bridge Industrial Estate
Thorpe - Le - Soken
Essex, England
CO160HL
Tel: +44 (0)1255 862236
Fax: +44 (0)1255 862014
email: sales@assemtech.co.uk
Website: http://www.assemtech.co.uk

ISO 9001:2008 CERTIFICATE NO: FM 21080



Comus Belgium BVBA Overhaamlaan 40 B-3700 Tongeren Belgium

Tel: +33 (0)12 390400 Fax: +33 (0)12 235754 email: info@comus.be Website: http://www.comus.be





Comus Technology BV Jan Campertstraat 11 6416 SG Heerlen The Netherlands

Tel: +31(0)45 5439345 Fax: +31(0)45 5427216 email: info@comus-intl.com Website: http://www.dry-reeds.com



Comus Electronics and Technologies India Private Limited No.3, Kamaraj Nagar 2nd Street Tambaram Sanatorium Chennai 600045 India Tel:+(91)-(44)-43219090

Fax:+(91)-(44)-43219090 Fax:+(91)-(44)-22628198 email: info@comus-intl.com

Website: http://www.comusindia.com

TAKE A LOOK AT OUR VARIETY OF PRODUCTS

