# **ROTA-SLIDE® Rotary Switches**



**. 71**2° 118

Models Available

### Features/Benefits

- Multi-pole and multi-position
- Positive detent
- Panel and PCB mounting
- **Enclosed**
- **RoHS Compliant**

### **Typical Applications**

- Ceiling fans
- Industrial equipment
- Portable tools

### **Specifications**

CONTACT RATING: Q contact material: 5 AMPS @ 125 V AC; 2.5 AMPS @ 250 V AC; 0.5 AMP @ 125 V DC; 1/8 HP @ 125 and 250 VAC (UL/CSA).

See page K-20 for additional ratings.

ELECTRICAL LIFE: 10,000 make-and-break cycles at full load. CONTACT RESISTANCE: Below 10 m  $\Omega$  typ. initial @ 2-4 V DC, 100 mA, for both silver and gold plated contacts.

INSULATION RESISTANCE:  $10^9 \Omega$  min.

DIELECTRIC STRENGTH: 1,000 Vrms min. @ sea level.

INDEXING: 36°-one contact models, 10 position max.; two contact

models, 5 position max.

OPERATING & STORAGE TEMPERATURE: -30°C to 95°C

### **Materials**

HOUSING & BUSHING: 6/6 nylon (UL 94V-2).

ACTUATOR: 6/6 nylon (UL 94V-2).

CONTACTS & TERMINALS: Q contact material: Copper, silver plated.

See page K-20 for additional contact materials. CONTACT SPRING: Music wire or stainless steel.

MOUNTING NUT: Steel, zinc plated.

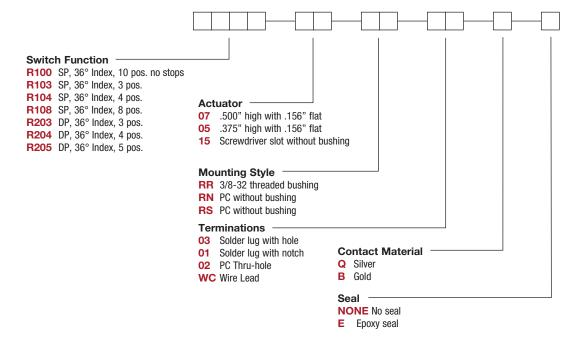
TERMINAL SEAL: Epoxy.

NOTE: Any models supplied with Q or B contact material are RoHS compliant.

**NOTE:** Specifications and materials listed above are for switches with standard options. For information on specific and custom switches, consult Custome Service Center,

### **Build-A-Switch**

To order, simply select desired option from each category and place in the appropriate box. Available options are shown and described on pages K-19 and K-20. For additional options not shown in catalog, consult Customer Service Center.









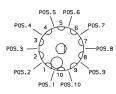
## **R Series ROTA-SLIDE® Rotary Switches**

#### **SWITCH FUNCTION** -----

SP MODELS 36° INDEXING					
NO. POLES	MODEL NO.	SWITCH FUNCTION	TERMINALS		
SP	R100	10 Position No Stops	All Terminals		
	R103	3 Position	10-1-2-3		
	R104	4 Position	10-1-2-3-4		
	R108	8 Position	10-1-2-3-4-5-6-7-8		

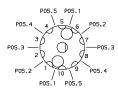
All models c with all options when ordered with 'Q' contact material.

## SP MODELS 36° INDEXING SCHEMATIC

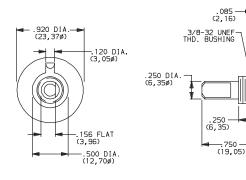


DP MODELS 36° INDEXING					
NO. POLES	MODEL NO.	SWITCH FUNCTION	TERMINALS		
	R203	3 Position	10-1-2-3,5-6-7-8		
DP	R204	4 Position	All Terminals		
	R205	5 Position	All Terminals		

## DP MODELS 36° INDEXING SCHEMATIC



NOTE: Break-before-make contacts. Actuators and contacts are shown in position 1. No common terminal is present. Switching function is provided by movable contacts shorting adjacent pairs of stationary contacts.





TERM. NOS. MOLDED ON HOUSING

Part number show: R10007RR03Q

#### **ACTUATOR** -----

07 .50019" HIGH WITH .156" FLAT

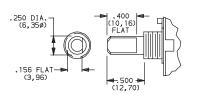
05 .375"19 HIGH WITH .156" FLAT



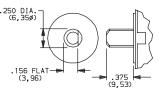
-.025 (0,64)

.275 (6,99)

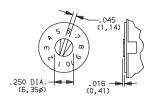
-.300 TYP. (7,62)



Shown with 'RR' mounting style. For mounting styles without bushing, add .250 (6,35) to actuator length.



Shown with 'RN' mounting style.



Arrow on actuator marked red (std.). Shown with 'RS' mounting style.



Third Angle Projection

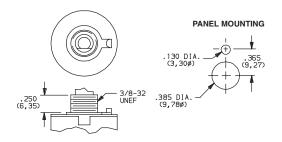
## **R** Series **ROTA-SLIDE® Rotary Switches**

#### MOUNTING STYLE

RR 3/8-32 THREADED BUSHING

RN PC WITHOUT BUSHING

**RS** PC SCREWDRIVER SLOT WITHOUT BUSHING





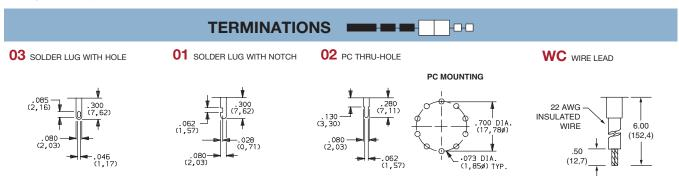






Position numbers and characters are molded on housing.

Mounting nut included (part number 175000100).



## CONTACT MATERIAL

OPTION CODE	CONTACT AND TERMINAL MATERIAL	RATING	
Q	SILVER <sup>2</sup>	POWER	5 AMPS @ 125 V AC; 2.5 AMPS @ 250 V AC; 0.5 AMP @ 125 V DC (UL/CSA); 1/8 HP @ 125 and 250 VAC (UL/CSA).
В	GOLD <sup>1</sup>	LOW LEVEL/DRY CIRCUIT	0.4 VA MAX. @ 20 V AC or DC MAX.

<sup>\*</sup> Note: See Technical Data section of this catalog for RoHS compliant and compatible definition and specifications.

termination options.)

NOTE: Any models supplied with Q, B or G contact material are RoHS compliant.

All models calls with all options when ordered with 'Q' contact material.




NONE NO SEAL **E** EPOXY SEAL









 $<sup>^{\</sup>rm 1}$  CONTACTS & TERMINALS: Copper, with gold plate over nickel plate.  $^{\rm 2}$  CONTACTS & TERMINALS: Copper, silver plated. (Standard with all