High Current Connector for Busbar applications

PS4 Series



Overview

High Current Connector for Busbar applications Plug-in design reduces man-hours required for construction and maintenance while improving safety.

Features

1. Allows a high current

Supports 150Å (Derating curve, ambient temp 25°C : 400Å) and 300Å (Derating curve, ambient temp 25°C : 430Å).

The current value differs with the thickness of the busbar.

2. Floating structure

Floating design with ± 2 mm for easy mating in blind mating applications which do not allow for easy visual inspection.

The connector itself floats when unmated and moves freely in the range of ± 2 mm. However, when the busbar is inserted, it is secured by the contact pressure and the contact is stabilized.

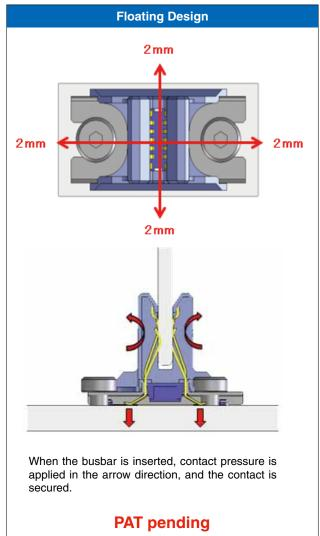
3. Plug-in design

Plug-in design reduces man-hours required for construction and maintenance while improving safety.

4. Small-size design

Suitable for small-size design. Supports 1U rack size.

Product Specifications



2018.7 HS 1

Ratings	Current	Busbar thickness : 3.175T 150A(Note 1), 400A (Derating curve, ambient temp 25°C) Busbar thickness : 6.35T 300A(Note 1), 430A (Derating curve, ambient temp 25°C)	Operating temperature range	-40 to +105°C
	Voltage	AC/DC 600V	Storage temperature range	-40 to +60℃

Note 1 : UL, C-UL certifications have been obtained while changing conditions such as rated current and voltage multiple times. For details, see the "Conditions on Safety Standards (UL, C-UL)" on page 4.

Items	Specifications	Conditions	
1. Contact resistanc 0.5mΩ or less		Measured at 1A DC	
2. Repeated operation 0.7mΩ or less		50 times	
3. Shock resistance	No electrical discontinuity of 10 µs or more	Acceleration : 490m/s ² , duration : 11ms, 3-axis half-sine wave in both directions, 3 cycles for each	
4. Vibration resistance	No electrical discontinuity of $10\mu s$ or more	10 to 55Hz, half amplitude 0.75mm, 3-axis in both directions, 3 cycles for each	
5. Temperature cycles	0.7mΩ or less	Temperature -40 \rightarrow +105°C Time 30 \rightarrow 30 minutes	
6. Brine spraying	0.7mΩ or less	Left in the environment of 5% brine water with temperature 35° for 48 hours.	

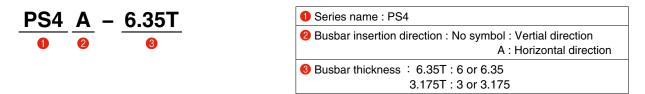
In cases where the application will demand a high level of reliability, such as automotive, please contact a company representative for further information.

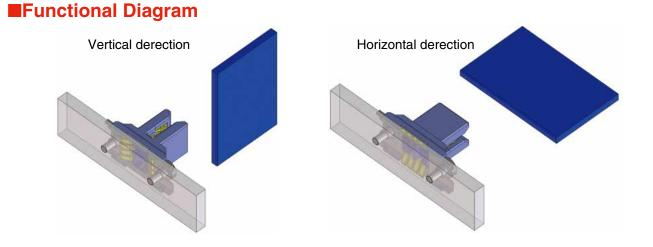
Materials / Finish

Component	Component Materials		Remarks
Insulation case	Insulation case Synthetic resin		UL94V-0
Contact	Copper alloy	Silver plated	-
Bracket	Stainless steel	-	-
Pressor plate	Synthetic resin	Black color	UL94V-0
Floating screw	Steel	Nickel plated	-

Product Number Structure

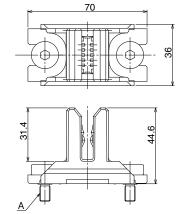
Refer to the chart below when determining the product specifications from the product number. Please select from the product numbers listed in this catalog when placing orders.





Connector

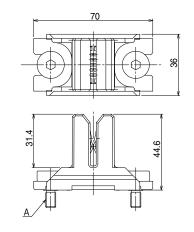






Part No.	HRS No.	A	Packaging
PS4-6.35T	236-1011-0	No.1/4-20UNC	1pcs
PS4-6.35T (01)	236-1011-0 01	M6	1pcs

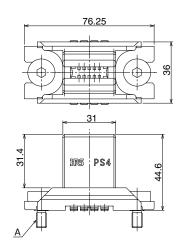


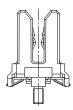




Part No.	HRS No.	A	Packaging
PS4-3.175T	236-1012-0	No.1/4-20UNC	1pcs
PS4-3.175T (01)	236-1012-0 01	M6	1pcs

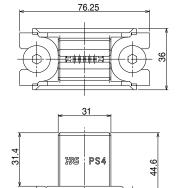






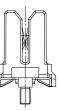
Part No.	HRS No.	A	Packaging
PS4A-6.35T	236-1018-0	No.1/4-20UNC	1pcs
PS4A-6.35T (01)	236-1018-0 01	M6	1pcs





A

İ



Part No.	HRS No.	A	Packaging
PS4A-3.175T	236-1053-0	No.1/4-20UNC	1pcs
PS4A-3.175T (01)	236-1053-0 01	M6	1pcs

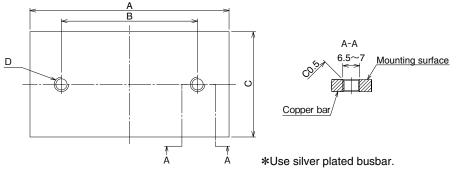
Busbar Dimensions



*Use silver plated copper bars.

Part No.	HRS No.	А
PS4-6.35T	236-1011-0	
PS4-6.35T (01)	236-1011-0 01	5.88 to 6.45
PS4A-6.35T	236-1018-0	5.86 10 6.45
PS4A-6.35T (01)	236-1018-0 01	
PS4-3.175T	236-1012-0	
PS4-3.175T (01)	236-1012-0 01	2.92 to 3.275
PS4A-3.175T	236-1053-0	2.92 10 3.275
PS4A-3.175T (01)	236-1053-0 01	

Copper Bar Attachment Dimensions



Part No.	HRS No.	A	В	С	D	
PS4-6.35T	236-1011-0	- 76min	50	50 42min	No.1/4-20UNC	
PS4-6.35T (01)	236-1011-0 01				M6	
PS4-3.175T	236-1012-0				No.1/4-20UNC	
PS4-3.175T (01)	236-1012-0 01				M6	
PS4A-6.35T	236-1018-0	- 82.25min				No.1/4-20UNC
PS4A-6.35T (01)	236-1018-0 01		56.25	56.25 43.5min	M6	
PS4A-3.175T	236-1053-0		50.25	43.5000	No.1/4-20UNC	
PS4A-3.175T (01)	236-1053-0 01				M6	

Safety Standards Certifications (UL, C-UL)

The PS4 series has received safety certifications from the UL, C-UL under the conditions provided in Table 1. Conditions for safety standards vary depending on submitted applications of current and voltage ratings. See Table 1.

Table 1. Conditions for UL and C-UL

	Condition ①	Condition ²		
Rated Voltage (AC/DC)	600V			
Rated Current	150A	300A		
Busbar	Copper (Silver plated) Size : 50mm×50mm Thickness : 3.175mm	Copper (Silver plated) Size : 50mm×50mm Thickness : 6.35mm		
Copper Bar	Copper (Silver plated) Size : 125mm×40mm Thickness : 5.0mm	Copper (Silver plated) Size : 125mm×40mm Thickness : 5.0mm		



HIROSE ELECTRIC CO., LTD.

2-6-3,Nakagawa Chuoh,Tsuzuki-Ku,Yokohama-Shi 224-8540,JAPAN TEL: +81-45-620-3526 Fax: +81-45-591-3726 http://www.hirose.com

http://www.hirose-connectors.com

The characteristics and the specifications contained herein are for reference purpose. Please refer to the latest customer drawings prior to use. The contents of this catalog are current as of date of 07/2018. Contents are subject to change without notice for the purpose of improvements.