

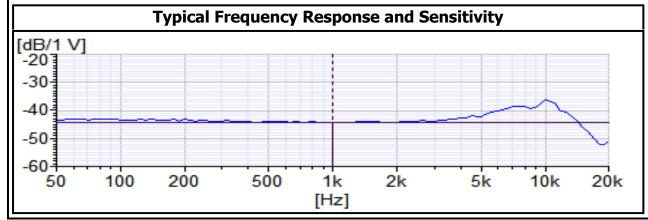
POM-2246P-C33-R Omni-Directional Microphone

3541 Stop Eight Road • Dayton, Ohio 45414



Product Overview


- 6mm overall diameter and 2.2mm height with pin terminals
- -46 dB sensitivity for use in most environments
- Wide 2 to 10 VDC operating voltage and 50-16,000 Hz frequency response
- >60 dB signal-to-noise ratio and 2.2 kOhm impedance
- Omni-directional polar pattern for great off-axis response
- Internal 33 pF capacitor filters out GSM TDMA noise





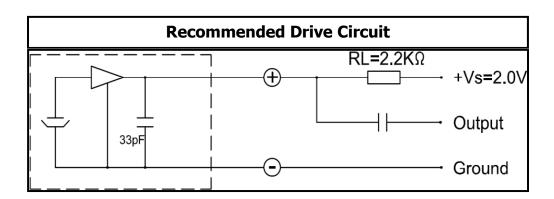


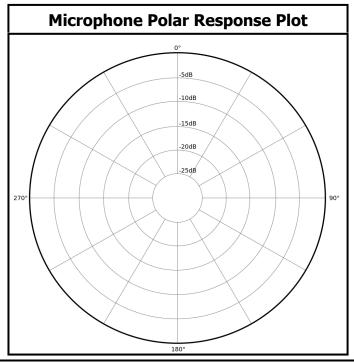




POM-2246P-C33-R Omni-Directional Microphone

Mechanical and Environment Testing			
Test Description	Test Condition		
High Temperature	70°C with random humidity for 200 hours		
Low Temperature	-40°C with random humidity for 200 hours		
Humidity	40°C with 90% relative humidity for 200 hours		
Vibration	3 mm movement for 3 minutes in each of 3 axis 70 cm free fall onto 20 mm thick board, two directions		
Drop Test			
Temperature Cycle Test	-10°C to 50°C, 5 cycles		



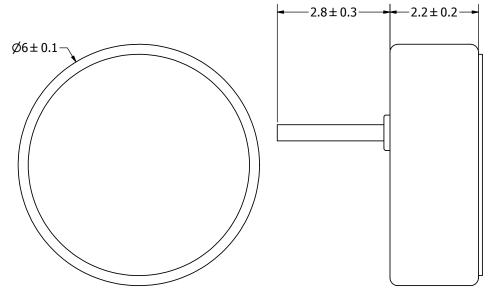


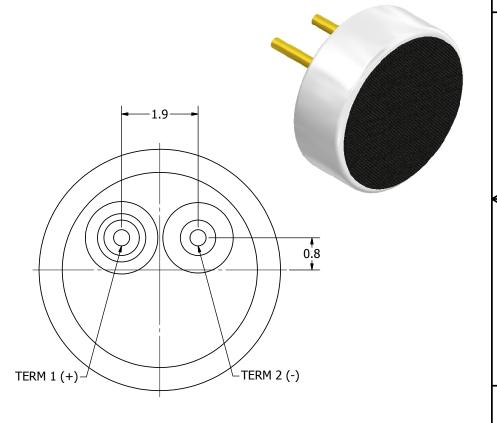
SPECIFICATIONS				
PARAMETERS	VALUES	UNIT		
DIRECTIVITY	OMINI	-		
SENSITIVTY	-46 ± 3	dB		
STANDARD OPERATING VOLTAGE	2	Vdc		
MAX OPERATING VOLTAGE	10	Vdc		
CURRENT CONSUMPTION (MAX)	0.5	mA		
IMPEDANCE	2.2	KOhm		
SIGNAL TO NOISE RATIO (MIN.)	60	dB		
TERMINAL	PIN	-		
INTERNAL CAPACITOR	33	pF		

THIS DOCUMENT CONTAINS DATA PROPRIETARY TO PROJECTS UNLIMITED, INC. ANY USE OR REPRODUCTION, IN ANY FORM, WITHOUT PRIOR WRITTEN PERMISSION OF PROJECTS UNLIMITED,

INC. IS PROHIBITED.	
©2003, Projects Unlimited Inc.	

REVISION HISTORY			
LTR	DESCRIPTION	DATE	APPROVED
-	RELEASED FROM ENGINEERING	5/24/2006	
Α	ADDED TERMINAL POLARITY	2/2/2007	B.R.
В	REVISED TO INVENTOR 3-D DRAWING TEMPLATE	9/27/2010	B.R.





NOTES:

- 1. ALL DIMENSIONS ARE IN MILLIMETERS.
- 2. SPECIFICATIONS SUBJECT TO CHANGE OR WITHDRAWL WITHOUT NOTICE.
- 3. THIS PART IS RoHS 2002/95/EC COMPLIANT.
- 4. MICROPHONE CLOTH OVER FACE IS IP51 RATED.

UNLESS OTHERWISE SPECIFIED:		Designed by
	SIZE	J.D.
DIMENSIONS ARE IN MILLIMETERS,		\sim
TOLERANCES ARE ±0.5 AND ANGLES ARE ±3°.	A3	100
POM-2246P-C33-R.idw		TXT

J.D.	5/24/2006	E.
	pul.	
	a projects unlimited co	IIIC
•		

Checked by

Approved by Date Date Drawn Date 5/24/2006 5/24/2006 9/27/2010 B.R. POM-2246P-C33-R

Microphone 1/1