# **SMT Power Inductors**

High Current Molded Power Inductor - PA4344.XXXANLT Series



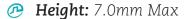












Prootprint: 18.3mm x 17.2mm Max

**Current Rating:** up to 60.0A

Inductance Range: 0.47uH to 82uH

Shielded construction and compact design

High current, low DCR, and high efficiency

Minimized acoustic noise and minimized leakage flux

Electrical Specifications @ 25°C - Operating Temperature -55°C to +155°C								
Part Number	Inductance 100KHz, 1V	Rated Current	DC Res	Saturation				
			TYP.	MAX.	Current			
	uH±20%	A	mΩ	mΩ	A			
PA4344.471ANLT	0.47	60	0.7	0.9	110			
PA4344.561ANLT	0.56	56	0.81	0.97	80			
PA4344.102ANLT	1	52	1.03	1.2	50			
PA4344.152ANLT	1.5	39	1.5	1.8	46			
PA4344.182ANLT	1.8	35	1.7	2	40			
PA4344.222ANLT	2.2	32	1.8	2.2	35			
PA4344.332ANLT	3.3	30	2.7	3.3	32			
PA4344.472ANLT	4.7	28	3.7	4.5	29			
PA4344.682ANLT	6.8	24	6	7.2	25			
PA4344.103ANLT	10	21	9.2	10.6	22			
PA4344.153ANLT	15	16	12.8	15.5	16			
PA4344.223ANLT	22	13.5	20.5	24	13.5			
PA4344.333ANLT	33	12	32	37	12			
PA4344.473ANLT	47	9.5	40	47	9.5			
PA4344.823ANLT	82	6.5	69	83	8			

### Notes:

- Actual temperature of the component during system operation (ambient plus temperature rise) must be within the standard operating range.
- 2. The saturation current is the current at which the initial inductance drops approximately 30% at the stated ambient temperature. This current is determined by placing the compnent in the specified ambient environment and applying a short duration pulse current (to eliminate self-heating effect) to the component.
- 3. The rated current is the DC current required to raise the component temperature by approximately 40°C. Take note that the components' performanc varies depending on the system condition. It is suggested that the component be tested at the system level, to verify the temperature rise of the component during system operation.
- 4. The part temperature (ambient+temp rise) should not exceed 155 °C under worst case operating conditions. Circuit design, PCB trace size and thickness, airflow and other cooling provisions all affect the part temperature. Part temperature should be verified in the end application.
- Parts shown in bold are standard catalog parts and are available through sample stock and distribution. Parts in lighter font are available but are not necessarily held in sample stock or distribution and lead times may be longer. Please contact Pulse for availablity.

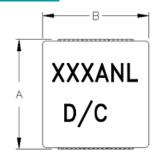
# **SMT Power Inductors**

High Current Molded Power Inductor - PA4344.XXXANLT Series

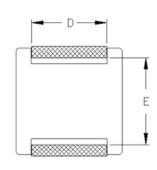


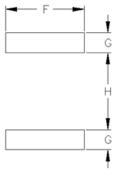
## Mechanical











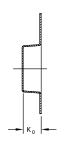
Final Layout

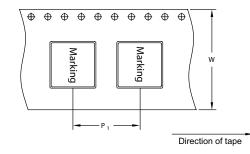
SUGGESTED PAD LAYOUT

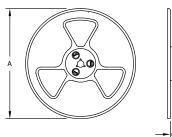
Series	A	В	C	D	E	F	G	Н
PA4344.XXXANLT	17.8±0.5	16.9±0.3	6.7±0.3	(11.9)	(13.1)	(12.5)	(3.15)	(12.2)

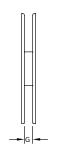
All Dimensions in mm.

## **TAPE & REEL INFO**









SURFACE MOUNTING TYPE, REEL/TAPE LIST							
	REEL SIZ	'E (mm)	TA	QTY			
	A	G	P <sub>1</sub>	W	$K_{_{0}}$	PCS/REEL	
PA4344.XXXANLT	Ø330	32.4	24	32	7.5	200	

#### For More Information

## Pulse Worldwide Headquarters

15255 Innovation Drive Ste 100 San Diego, CA 92128 U.S.A.

# Pulse Europe

Pulse Electronics GmbH Am Rottland 12 58540 Meinerzhagen Germany

### **Pulse China Headquarters**

Pulse Electronics (ShenZhen) CO., LTD D708, Shenzhen Academy of Aerospace Technology, The 10th Keji South Road, Nanshan District, Shenzhen, P.R. China 518057

### **Pulse North China**

Room 2704/2705 Super Ocean Finance Ctr. 2067 Yan An Road West Shanghai 200336 China

### **Pulse South Asia**

3 Fraser Street 0428 DUO Tower Singapore 189352

## Pulse North Asia

1F., No.111 Xiyuan Rd Zhongli City Taoyuan City 32057 Taiwan (R.O.C)

Tel: 858 674 8100 Fax: 858 674 8262 Tel: 49 2354 777 100 Fax: 49 2354 777 168 Tel: 86 755 33966678 Fax: 86 755 33966700 Tel: 86 21 62787060 Fax: 86 2162786973 Tel: 65 6287 8998 Fax: 65 6280 0080 Tel: 886 3 4356768 Fax: 886 3 4356820

Performance warranty of products offered on this data sheet is limited to the parameters specified. Data is subject to change without notice. Other brand and product names mentioned herein may be trademarks or registered trademarks of their respective owners. © Copyright, 2019. Pulse Electronics, Inc. All rights reserved.