

| MS SERIES WRAS APPROVED



The MS series of cable end float switches are designed for controlling levels in large tanks, cisterns or reservoirs and can be directly installed on submersible pumps.

The casing is manufactured in blow moulded Polyethylene (PEHD), with 5m cable with protective earth conductor as standard. The switching element is a microswitch, with UL, VDE and CENELEC approvals, activated by a moving stainless steel ball and having an electrical life of 200,000 operations. Non hygroscopic closed cell expanded polyurethane is injected around the switch housing within the outer casing, hermetically sealing the unit.

These switches are capable of working down to 100 metres depth in water.

Features

- Direct power switching
- Cable mounting
- WRAS Approved
- 100 metre depth capability



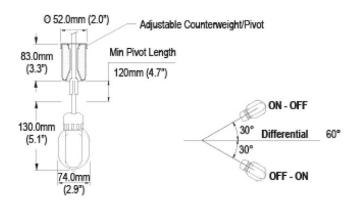
Technical

| | | MS10AW | MS10BW | MS10CW | MS20AW | MS20BW | MS20CW |
|----------------------------------|----------|---|--------|--------|--------|--------|--------|
| Contact Form | | N/0 | N/C | C/O | N/0 | N/C | C/O |
| Switching Current Max. Resistive | | 10A | 10A | 10A | 10A | 10A | 10A |
| Switching Current Max. Inductive | AC DC | 4A | 4A | 4A | 8A | A8 | 8A |
| | | 1A | 1A | 1A | 2A | 2A | 2A |
| Power Rating Max | AC VA | 750 | 750 | 750 | 1500 | 1500 | 1500 |
| | DC W | 24 | 24 | 24 | 48 | 48 | 48 |
| Switching Voltage Max | AC V | 250 | | | | | |
| | DC V | 24 | | | | | |
| Cable Material | | WRAS approved | | | | | |
| Cable Length | | 5m with protective earth wire included | | | | | |
| Body Material | | High Desensity Polyethylene | | | | | |
| Temp. Range | °C | 0/ +45 (WRAS approved for use up to +23 °C) | | | | | |
| | °F | +32 / +113 | | | | | |
| Max. Working Pressure | Bar | 10 | | | | | |

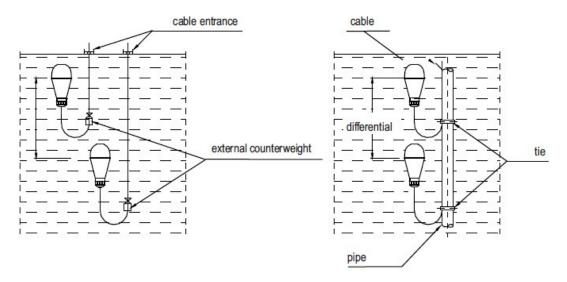




All dimensions are in millimeters.



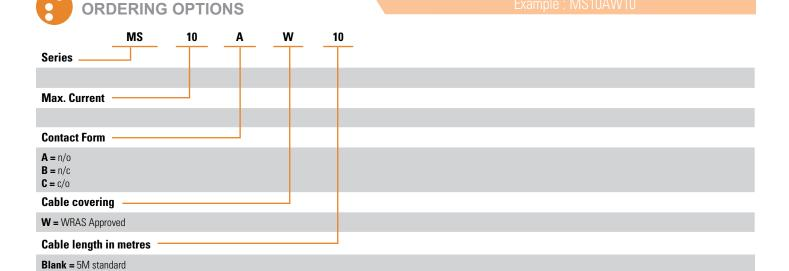
INSTALLATION



Wiring Detail

| Contact Form | Contact Type | Wires | |
|--------------|-----------------|-------------|-----------------|
| A | Normally open | Brown/Black | |
| В | Normally closed | Brown/Blue | |
| С | Changaayar | Brown/Black | Normally Open |
| | Changeover | Brown/Blue | Normally Closed |

Note. "Normally" means "No Liquid Present"



Made in the UK

Sensata Technologies, Inc. ("Sensata") data sheets are solely intended to assist designers ("Buyers") who are developing systems that incorporate Sensata products (also referred to herein as "components"). Buyer understands and agrees that Buyer remains responsible for using its independent analysis, evaluation and judgment in designing Buyer's systems and products. Sensata data sheets have been created using standard laboratory conditions and engineering practices. Sensata has not conducted any testing other than that specifically described in the published documentation for a particular data sheet. Sensata may make corrections, enhancements, improvements and other changes to its data sheets or components without notice.

Buyers are authorized to use Sensata data sheets with the Sensata component(s) identified in each particular data sheet. HOWEVER, NO OTHER LICENSE, EXPRESS OR IMPLIED, BY ESTOPPEL OR OTHERWISE TO ANY OTHER SENSATA INTELLECTUAL PROPERTY RIGHT, AND NO LICENSE TO ANY THIRD PARTY TECHNOLOGY OR INTELLECTUAL PROPERTY RIGHT, IS GRANTED HEREIN. SENSATA DATA SHEETS ARE PROVIDED "AS IS". SENSATA MAKES NO WARRANTIES OR REPRESENTATIONS WITH REGARD TO THE DATA SHEETS OR USE OF THE DATA SHEETS, EXPRESS, IMPLIED OR STATUTORY, INCLUDING ACCURACY OR COMPLETENESS. SENSATA DISCLAMS ANY WARRANTY OF TITLE AND ANY IMPLIED WARRANTIES OF MERCHANTABILITY, FITNESS FOR A PARTICULAR PURPOSE, QUIET ENJOYMENT, QUIET POSSESSION, AND NON-INFRINGEMENT OF ANY THIRD PARTY INTELLECTUAL PROPERTY RIGHTS WITH REGARD TO SENSATA DATA SHEETS OR USE THEREOF.

All products are sold subject to Sensata's terms and conditions of sale supplied at www.sensata.com SENSATA ASSUMES NO LIABILITY FOR APPLICATIONS ASSISTANCE OR THE DESIGN OF BUYERS' PRODUCTS. BUYER ACKNOWLEDGES AND AGREES THAT IT IS SOLELY RESPONSIBLE FOR COMPLIANCE WITH ALL LEGAL, REGULATORY AND SAFETY-RELATED REQUIREMENTS CONCERNING ITS PRODUCTS, AND ANY USE OF SENSATA COMPONENTS IN ITS APPLICATIONS, NOTWITHSTANDING ANY APPLICATIONS-RELATED INFORMATION OR SUPPORT THAT MAY BE PROVIDED BY SENSATA.

Mailing Address: Sensata Technologies, Inc., 529 Pleasant Street, Attleboro, MA 02703, USA.

CONTACT US

+44 (0)1202 897969 c3w_sales@sensata.com Cynergy3 Components Ltd. 7 Cobham Road, Ferndown Industrial Estate, Wimborne, Dorset, BH21 7PE, United Kingdom