# **MINT1045**





## Medical & ITE - Universal Input Power Supply

3 Year Warranty



·Universal Input 80--270 Vac

·Very Small Size: 2" W x 3" L x 1.0" H

•88% Efficiency Typical

·Class I or Class II AC Input Applications

·CSA/EN/IEC/UL60601-1 3rd Edition for Medical, Type BF Capable, Ultra-low Leakage Current

•CSA/EN/IEC/UL60950-1 2nd Edition for ITE



### International Safety Standard Approvals



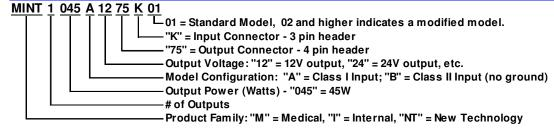




# **CONDOR**...

Specification	<b>ONS</b> All Specifi	ications are typical at nominal input, f	ull load at 25°C unless otherwise stated.
AC Input	100-240Vac +/- 10%, 47-63 Hz 1∅ rated 80-270 Vac, 47-440 Hz operational	Turn On Time	500 ms max at 120 Vac
Input Current	0.75A @ 120 Vac, 0.45 A @ 240 Vac	Hold-up Time 25 ms i	minimum at 45 W, nominal input (120Vac)
Inrush Current	37A max., 264 Vac	Overvoltage Protection	120-150%, auto-reset
Input Fuses	F1, F2: 1.6A, 250Vac fuses provided internally	Overload Protection	Hiccup Mode, 58W typical
Power Factor	Complies with EN61000-3-2, Class A	Short Circuit Protection	Hiccup Mode, 58W typical
Efficiency	88% typical	Overtemperature Protection	Self-Recovering
Output Power	45 W continuous. See chart for operation above 50°C	Medical Safety Standards Methods Of Prot	CSA/EN/IEC/UL 60601-1, 3 <sup>rd</sup> Edition ection: 2 MOPP for Type BF Applications
Peak Output Pow	50 W for 1 minute, 10% duty cycle	•	CSA/EN/IEC/UL 60950-1, IEC 2 <sup>nd</sup> Edition ge 2 for detailed safety agency standards
Ripple and Noise Meas	1% pk-pk max., 20 MHz BW, differential mode sured with noise probe directly across output terminals	Isolation Input-	Output: 4500Vac, Input-Ground: 1900Vac Output-Ground: 1900Vac
Output Voltage	See chart	_	28V models: 120Vac: 30μA NC/70μA SFC 264Vac: 75μA NC/130μA SFC 48V model: 120Vac: 90μA NC/120μA SFC 264Vac: 190μA NC/220μA SFC
Voltage Adjustab	ility Not adjustable Factory set with fixed resistors for higher reliability	Operating Temperature	-20° to 70°C See derating chart
Minimum Load	Not required	Output Power Derating	Derate output power by 2.5% per °C above 50°C, up to 70°C max
<b>Total Regulation</b>	See chart	Storage Temperature	-40 to +85°C
Transient Respon	500µs max. to 1%, 50% load step 0.2A/µs, 3.5% deviation. typical	Relative Humidity	5% to 95%, non-condensing
Switching Freque	ency Fixed 65 kHz, typical	MTBF	300K hours per Telcordia

#### **Model Number Key**



# **MINT1045**





# Medical & ITE - Universal Input Power Supply

#### 3 Year Warranty

Output Parameters						
Model Number	Volts	Output Current	Ripple & Noise	Total Regulation	Initial Set-point Tolerance	
MINT1045A1275K01	12 V	3.75	120mV	±0.5%	±2%	
MINT1045A1575K01	15 V	3.00	150mV	±0.5%	±2%	
MINT1045A2475K01	24 V	1.90	240mV	±0.5%	±2%	
MINT1045A2875K01	28 V	1.60	280mV	±0.5%	±2%	Consult factory for availability
MINT1045A4875K01	48 V	0.95	480mV	±0.5%	±2%	

Notes:

<sup>1.</sup> Derate output power by 2% per volt AC for input voltage <90Vac.

Specifications (continued)					
Vibration	Random vibration per MIL-STD-810E, Method 514.4, Cat. 1, Figure 514.4-1, 1 hr in each of three axes	Shock	Half-sine, 40 gpk, 10 msec duration, +/- in each of three axes, total of 6 shocks		
<b>Enclosure Dimens</b>	ons See outline drawing	Operating Altitude	-500 to 10,000 ft		
Weight	113 grams	Non-operating Altitude	-500 to 40,000 ft		

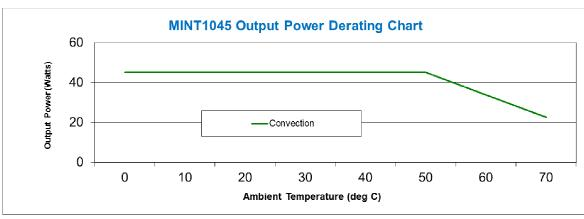
EMI/EMC Compliance			
Conducted Emissions	EN55011/22 Class B, FCC Part 15, Class B, 6db margin		
Radiated Emissions	EN55011/22 Class A, FCC Part 15, Class A, 10db margin To meet class B for grounded input (Class I), unit should be mounted on a metal plate.		
Static Discharge Immunity	EN61000-4-2, 6kV Contact Discharge, 8kV air discharge		
Radiated RF Immunity	EN61000-4-3, 3V/m.		
EFT/Burst Immunity	EN61000-4-4, 2kV/5kHz.		
Line Surge Immunity	EN61000-4-5, 1kV differential, 2kV common-mode		
Conducted RF Immunity	EN61000-4-6, 3Vrms		
Power Frequency Magnetic Field Immunity Convection Cooled	EN61000-4-8, 3A/m		
Voltage Dip Immunity	EN61000-4-11 100Vac, 95% dip/0.5 cycle (Criteria A), 60%/5cycles (Criteria A at 30% load), 30%/25 cycles (Criteria A).		
Line Frequency Harmonics	Complies with EN61000-3-2. EN60601-2-1		

#### **Medical Certification to the New 3rd Edition:**

- Demko certified to EN 60601-1:2005, 3rd Ed.
- CB certified to IEC 60601-1:2005, 3rd Edition
- UL Recognized to ANSI AAMI ES60601-1:2005
   & CAN/CSA C22.2, No. 60601-1-08

### ITE Certification to the New 2nd Edition:

- Demko certified to EN60950-1:2006+ A11:2009,2nd Ed.
- CB certified to IEC 60950-1:2005, 2nd Edition
- UL Recognized to UL 60950-1:2007, 2nd Edition & CAN/CSA C22.2, No. 60950-1-07, 2nd Edition



# **MINT1045**

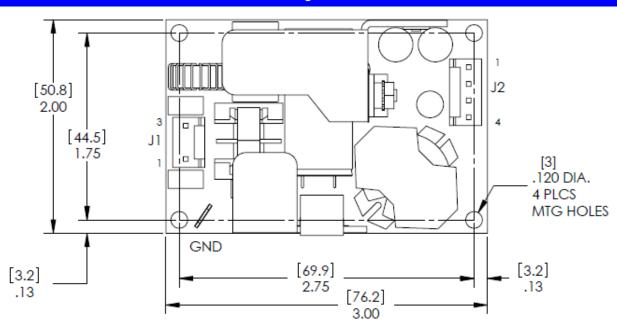


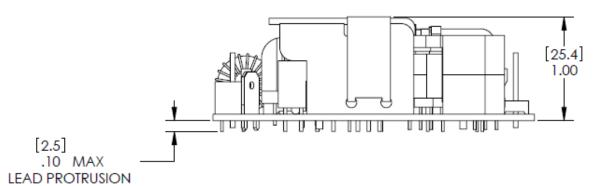


Medical & ITE - Universal Input Power Supply

### 3 Year Warranty

#### **Outline Drawing**





J1 - AC INPUT AMP 640445-3

PIN 1) LINE

PIN 2) REMOVED PIN 3) NEUTRAL

Mating Connectors: J1 = AMP 640250-3, J2 = 640250-4,

Contacts = AMP 770461-1

J2 - DC OUTPUT

AMP640445-4

PIN 1) +V1 PIN 2) +V1

PIN 3) RTN

PIN 4) RTN

GND - .25" X .032" FASTON TAB

Note: For Class II (No earth ground) applications, all mounting hardware must be non-conductive.

Data Sheet @ 2011 SL Power Electronics Corp. The information and specifications contained herein are believed to be correct at the time of publication. Rev. 6-7-2011 However, SL Power accepts no responsibility for consequences arising from reproduction errors or inaccuracies. Specifications are subject to change without notice.