

### **Features**

- Axial leaded
- Weldable nickel terminals
- Very low internal resistance
- Operating currents to 9.0 amps
- RoHS compliant\*
- Agency recognition: c 🔊 us 🚑

MF-LR Series - PTC Resettable Fuses

### **Applications**

Any application that requires protection at low resistances:

- Rechargeable battery pack protection
- Cellular phones
- Laptop computers

#### **Electrical Characteristics**

Model	V max. Volts	l max. Amps	I <sub>hold</sub>	l <sub>trip</sub>	Initial Resistance				Time Trip	Tripped Power Dissipation
			Amperes at 23 °C		Ohms at 23 °C		Ohms at 23 °C			Watts at 23 °C
			Hold	Trip	Min.	Max.	Max.			Тур.
MF-LR190	15	100	1.90	3.90	0.039	0.072	0.102	9.5	5.0	1.2
MF-LR260	15	100	2.60	5.80	0.020	0.042	0.083	13.0	5.0	1.3
MF-LR380	15	100	3.80	8.30	0.013	0.026	0.037	19.0	5.0	2.5
MF-LR450	16	100	4.50	8.90	0.011	0.020	0.028	22.5	5.0	1.4
MF-LR550	10	100	5.50	10.50	0.009	0.019	0.022	27.5	5.0	1.4
MF-LR550/20	20	100	5.50	10.50	0.009	0.019	0.022	27.5	5.0	1.4
MF-LR600	10	100	6.00	11.70	0.007	0.014	0.019	30.0	5.0	2.8
MF-LR730	10	100	7.30	14.10	0.006	0.012	0.015	30.0	5.0	3.0
MF-LR730/20	20	100	7.30	14.10	0.006	0.012	0.015	30.0	5.0	3.0
MF-LR900/20	20	100	9.00	16.70	0.006	0.010	0.014	45.0	5.0	3.0

#### **Environmental Characteristics**

Operating/Storage Temperature ...... -40 °C to +85 °C Passive Aging ..... Humidity Aging..... Vibration ..... MIL-STD-883C,..... No change Condition A

#### Test Procedures And Requirements For Model MF-LR Series

Test	Test Conditions	Accept/Reject Criteria
Visual/Mech.	Verify dimensions and materials	. Per MF physical description
	In still air @ 23 °C	
Time to Trip	At specified current, Vmax, 23 °C	. T ≤ max. time to trip (seconds)
Hold Current	30 min. at Ihold	. No trip
Trip Cycle Life	Vmax, Imax, 100 cycles	No arcing or burning
Trip Endurance	Vmax, 48 hours	. No arcing or burning
cUL File Number	E174545	
TÜV File Number	R2057213	

#### Thermal Derating Chart - Ihold (Amps)

Model	Ambient Operating Temperature										
	-40 °C	-20 °C	0°C	23 °C	40 °C	50 °C	60 °C	70 °C	85 °C		
MF-LR190	2.8	2.5	2.3	1.9	1.6	1.5	1.4	1.2	1.0		
MF-LR260	3.8	3.4	3.1	2.6	2.2	2.0	1.9	1.7	1.4		
MF-LR380	5.5	4.9	4.4	3.8	3.3	3.0	2.8	2.5	2.1		
MF-LR450	6.5	5.8	5.3	4.5	3.9	3.6	3.3	2.9	2.5		
MF-LR550	8.0	7.1	6.2	5.5	4.7	4.3	4.0	3.6	3.0		
MF-LR550/20	8.0	7.1	6.2	5.5	4.7	4.3	4.0	3.6	3.0		
MF-LR600	8.7	7.8	7.1	6.0	5.2	4.7	4.4	3.9	3.3		
MF-LR730	10.5	9.5	8.6	7.3	7.4	6.8	6.2	5.5	4.5		
MF-LR730/20	10.5	9.5	8.6	7.3	7.4	6.8	6.2	5.5	4.5		
MF-LR900/20	12.7	11.4	10.0	9.0	7.5	6.8	6.2	5.5	4.5		

Itrip is approximately two times Ihold.



\*RoHS Directive 2002/95/EC Jan. 27, 2003 including annex and RoHS Recast 2011/65/EU June 8, 2011. Specifications are subject to change without notice. Users should verify actual device performance in their specific applications.

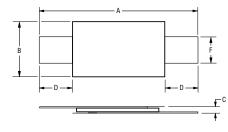
The products described herein and this document are subject to specific legal disclaimers as set forth on the last page of this document, and at www.bourns.com/docs/legal/disclaimer.pdf.

# **MF-LR Series - PTC Resettable Fuses**

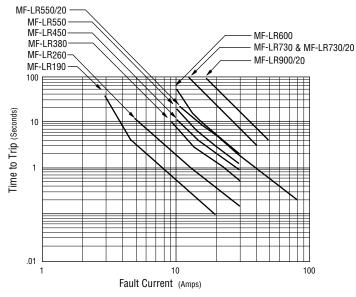
### BOURNS

#### **Product Dimensions**

Model	Α		В		С		D		F	
Model	Min.	Max.	Min.	Max.	Min.	Max.	Min.	Max.	Min.	Max.
	19.9	22.1	4.9	5.2	0.6	1.0	5.5	7.5	3.9	4.1
MF-LR190	(0.783)	(0.870)	(0.193)	(0.205)	(0.024)	(0.039)	(0.217)	(0.295)	(0.154)	(0.161)
MF-LR260	20.9	23.1	4.9	5.2	0.6	1.0	4.1	5.5	3.9	4.1
	(0.823)	(0.909)	(0.193)	(0.205)	(0.024)	(0.039)	(0.161)	(0.217)	(0.154)	(0.161)
MF-LR380	24.0	26.0	6.9	7.5	0.6	1.0	4.1	5.5	4.9	5.1
	(0.945)	(1.024)	(0.272)	(0.295)	(0.024)	(0.039)	(0.161)	(0.217)	(0.193)	(0.201)
MF-LR450	24.0	26.0	9.9	10.5	0.6	1.0	5.3	6.7	5.9	6.1
MF-LR430	(0.945)	(1.024)	(0.390)	(0.414)	(0.024)	(0.039)	(0.209)	(0.264)	(0.232)	(0.240)
MF-LR550	35.0	37.0	6.9	7.5	0.6	1.0	5.3	6.7	4.9	5.1
MF-LR000	(1.378)	(1.457)	(0.272)	(0.295)	(0.024)	(0.039)	(0.209)	(0.264)	(0.193)	(0.201)
MF-LR550/20	35.0	37.0	6.9	7.5	0.6	1.0	5.3	6.7	4.9	5.1
	(1.378)	(1.457)	(0.272)	(0.295)	(0.024)	(0.039)	(0.209)	(0.264)	$\begin{array}{c} \text{Min.} \\ 3.9 \\ \hline (0.154) \\ \hline 3.9 \\ \hline (0.154) \\ \hline 4.9 \\ \hline (0.193) \\ \hline 5.9 \\ \hline (0.232) \\ \hline 4.9 \\ \hline (0.193) \\ \hline 4.9 \\ \hline (0.193) \\ \hline 5.9 \\ \hline (0.232) \\ \hline \end{array}$	(0.201)
MF-LR600	24.0	26.0	13.9	15.9	0.6	1.0	4.1	5.5	5.9	6.1
	(0.945)	(1.024)	(0.547)	(0.626)	(0.024)	(0.039)	(0.161)	(0.217)	(0.232)	(0.240)
MF-LR730	30.0	29.1	13.9	15.0	0.6	1.0	4.1	5.5	5.9	6.1
	(1.18)	(1.146)	(0.547)	(0.590)	(0.024)	(0.039)	(0.161)	(0.217)	(0.232)	(0.240)
MF-LR730/20	27.1	29.1	13.9	14.5	0.6	1.0	4.1	5.5	5.9	6.1
WIF-LN/30/20	(1.067)	(1.146)	(0.547)	(0.571)	(0.024)	(0.039)	(0.161)	(0.217)	(0.232)	(0.240)
MF-LR900/20	45.4	47.6	7.9	8.5	0.6	1.3	4.6	9.2	5.9	6.1
WIF-LN900/20	(1.787)	(1.874)	(0.311)	(0.335)	(0.024)	(0.051)	(0.181)	(0.362)	(0.232)	(0.240)
Packaging: Bulk - 50	0 pcs. per bag.	Tape and Ree	el - Consult fact	tory.		In MM				
	· · · •	A			DIMENSION	IS: $\frac{10101}{(INCHES)}$	Typical Part Marking			

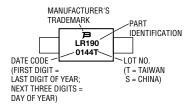


#### Typical Time to Trip at 23 °C



#### **Typical Part Marking**

Represents total content. Layout may vary.



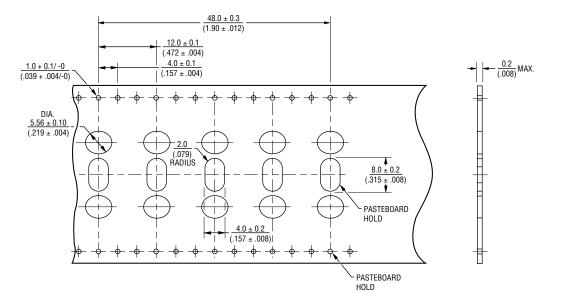
#### How to Order

	Ν		R 730	/20 - 0	)
Multifuse <sup>®</sup> F Designator					
	ial Leaded "St ponent	rap"			
	it, I <sub>hold</sub> /V <sub>max</sub> * ) (1.90 Amps -		nps)		
Packaging ( = -0 =	Dptions Bulk Packag for Models M MF-LR730 Bulk Packag for Models M MF-LR730/2 MF-LR900/2	MF-LR19 Jing Des MF-LR58 20 and	90 throu signator	gh	
MF-LR730	applies only to 20 & MF-LR90 per EIA 486-E	00/20.	Is MF-LF	3550/20	,
The products de	performance	ers shoul e in their and this o as set for	ld verify a specific documen th on the urns.con	actual de applicatio t are sub last pag	vice ons. oject e of gal/

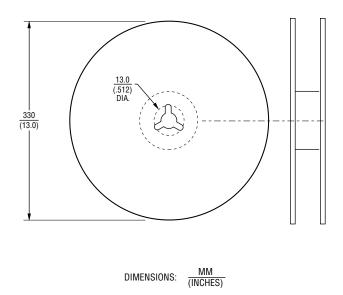
### MF-S, MF-LS, MF-LR\* and MF-VS Series Tape and Reel Specifications

BOURNS

#### **Taped Component Dimensions**



**Reel Dimensions** 



\*Bulk packaging is standard for Model MF-LR Series; consult factory for tape and reel option.

## **Legal Disclaimer Notice**

This legal disclaimer applies to purchasers and users of Bourns<sup>®</sup> products manufactured by or on behalf of Bourns, Inc. and its affiliates (collectively, "Bourns").

Unless otherwise expressly indicated in writing, Bourns<sup>®</sup> products and data sheets relating thereto are subject to change without notice. Users should check for and obtain the latest relevant information and verify that such information is current and complete before placing orders for Bourns<sup>®</sup> products.

The characteristics and parameters of a Bourns<sup>®</sup> product set forth in its data sheet are based on laboratory conditions, and statements regarding the suitability of products for certain types of applications are based on Bourns' knowledge of typical requirements in generic applications. The characteristics and parameters of a Bourns<sup>®</sup> product in a user application may vary from the data sheet characteristics and parameters due to (i) the combination of the Bourns<sup>®</sup> product with other components in the user's application, or (ii) the environment of the user application itself. The characteristics and parameters of a Bourns<sup>®</sup> product also can and do vary in different applications and actual performance may vary over time. Users should always verify the actual performance of the Bourns<sup>®</sup> product in their specific devices and applications, and make their own independent judgments regarding the amount of additional test margin to design into their device or application to compensate for differences between laboratory and real world conditions.

Unless Bourns has explicitly designated an individual Bourns<sup>®</sup> product as meeting the requirements of a particular industry standard (e.g., ISO/TS 16949) or a particular qualification (e.g., UL listed or recognized), Bourns is not responsible for any failure of an individual Bourns<sup>®</sup> product to meet the requirements of such industry standard or particular qualification. Users of Bourns<sup>®</sup> products are responsible for ensuring compliance with safety-related requirements and standards applicable to their devices or applications.

Bourns<sup>®</sup> products are not recommended, authorized or intended for use in nuclear, lifesaving, life-critical or life-sustaining applications, nor in any other applications where failure or malfunction may result in personal injury, death, or severe property or environmental damage. Unless expressly and specifically approved in writing by two authorized Bourns representatives on a case-by-case basis, use of any Bourns<sup>®</sup> products in such unauthorized applications might not be safe and thus is at the user's sole risk. Life-critical applications include devices identified by the U.S. Food and Drug Administration as Class III devices and generally equivalent classifications outside of the United States.

Bourns expressly identifies those Bourns<sup>®</sup> standard products that are suitable for use in automotive applications on such products' data sheets in the section entitled "Applications." Unless expressly and specifically approved in writing by two authorized Bourns representatives on a case-by-case basis, use of any other Bourns<sup>®</sup> standard products in an automotive application might not be safe and thus is not recommended, authorized or intended and is at the user's sole risk. If Bourns expressly identifies a sub-category of automotive application in the data sheet for its standard products (such as infotainment or lighting), such identification means that Bourns has reviewed its standard product and has determined that if such Bourns<sup>®</sup> standard product is considered for potential use in automotive applications, it should only be used in such sub-category of automotive applications. Any reference to Bourns<sup>®</sup> standard product in the data sheet as compliant with the AEC-Q standard or "automotive grade" does not by itself mean that Bourns has approved such product for use in an automotive application.

Bourns<sup>®</sup> standard products are not tested to comply with United States Federal Aviation Administration standards generally or any other generally equivalent governmental organization standard applicable to products designed or manufactured for use in aircraft or space applications. Bourns expressly identifies Bourns<sup>®</sup> standard products that are suitable for use in aircraft or space applications on such products' data sheets in the section entitled "Applications." Unless expressly and specifically approved in writing by two authorized Bourns representatives on a case-by-case basis, use of any other Bourns<sup>®</sup> standard product in an aircraft or space application might not be safe and thus is not recommended, authorized or intended and is at the user's sole risk.

The use and level of testing applicable to Bourns<sup>®</sup> custom products shall be negotiated on a case-by-case basis by Bourns and the user for which such Bourns<sup>®</sup> custom products are specially designed. Absent a written agreement between Bourns and the user regarding the use and level of such testing, the above provisions applicable to Bourns<sup>®</sup> standard products shall also apply to such Bourns<sup>®</sup> custom products.

Users shall not sell, transfer, export or re-export any Bourns<sup>®</sup> products or technology for use in activities which involve the design, development, production, use or stockpiling of nuclear, chemical or biological weapons or missiles, nor shall they use Bourns<sup>®</sup> products or technology in any facility which engages in activities relating to such devices. The foregoing restrictions apply to all uses and applications that violate national or international prohibitions, including embargos or international regulations. Further, Bourns<sup>®</sup> products and Bourns technology and technical data may not under any circumstance be exported or re-exported to countries subject to international sanctions or embargoes. Bourns<sup>®</sup> products may not, without prior authorization from Bourns and/or the U.S. Government, be resold, transferred, or re-exported to any party not eligible to receive U.S. commodities, software, and technical data.

To the maximum extent permitted by applicable law, Bourns disclaims (i) any and all liability for special, punitive, consequential, incidental or indirect damages or lost revenues or lost profits, and (ii) any and all implied warranties, including implied warranties of fitness for particular purpose, non-infringement and merchantability.

For your convenience, copies of this Legal Disclaimer Notice with German, Spanish, Japanese, Traditional Chinese and Simplified Chinese bilingual versions are available at:

Web Page: http://www.bourns.com/legal/disclaimers-terms-and-policies PDF: http://www.bourns.com/docs/Legal/disclaimer.pdf