

## **SPECIFICATION**

Part No. : **MA515.C.CG.001** 

Product Name : Heavy Duty Screw Mount Antenna

MIMO Single Band 2.4GHz

Features : 2.4GHz suitable for

ISM Bands/ZigBee/WLAN/Bluetooth

IEEE.802.11n

High Isolation between Antenna Elements

UV and vandal resistant PE housing

IP65 Rated Enclosure

Height 29mm Diameter 49mm

**RoHS & REACH Compliant** 





## 1. Introduction

MIMO communication systems are needed in high speed wireless applications. A MIMO (Multiple-Input-Multiple-Output) system uses at least two antenna structures and is more advantageous than single-input single-output (SISO) by increasing channel capacity and reducing transmitting power. MIMO antennas should have compact structure, high radiation efficiency, low envelope correlation, and high isolation between the signal ports.

In small structures (antennas spaced closely), the application of MIMO technology has been restricted by high degree of coupling and spatial correlation between antenna elements due to the limited available space. The isolation between antennas become critical as it can deteriorate the system performance and decreases channel capacity. Taoglas have designed the Hercules MA515 antenna to meet these demanding requirements

The Hercules MA515 MIMO 2.4GHz 3dBi antenna is low profile, heavy-duty, fully IP67 and IP69K waterproof external M2M antenna for use, transportation and remote monitoring applications. This unique omnidirectional 3dBi antenna provide high efficiency and high isolation (>20dB), between antennas elements in a heavy-duty low profile compact structure, delivering powerful MIMO antenna technology for Wi-Fi 802.11n.

The antenna screws down permanently onto a roof or metal panel and can be pole or wall-mounted. The two antenna elements are vertically polarized, matching well with the polarization of most wireless routers antennas. An envelope correlation co-efficiency of only 0.2 ensures good performance with the MIMO module.

For industries such as remote monitoring, smart meter systems, construction equipment, public safety at only 29mm high, the Hercules MA515 MIMO antenna provides an unobtrusive, robust, rugged, IP65 rated antenna that is durable even in extreme environments.



# 2. Specification

	Antenna Hercules MA515 MIMO		
	ELECTRICAL		
	Antenna 1	Antenna 2	
Operation Frequency (GHz)	2.4~2.5	2.4~2.5	
Polarization	Linear	Linear	
Impedance (ohms)	50	50	
Min Isolation (dB)	-25	-25	
Max VSWR	2.0:1	2.0:1	
Max Return Loss (dB)	-10	-10	
Peak Gain (dBi)	3.0	3.0	
Efficiency (%)	56	56	
Average Gain (dB)	-2.5	-2.5	
Radiation Properties	Omni	Omni	
Max Input Power	2W	/ max	
	MECHANICAL		
Dimensions (mm)	Height=29 Diameter=49		
Cable	1M RG316- Fully Customizable		
Casing	UV Resistant PC		
Base and Thread	Nickel plated Zinc Alloy/Steel		
Weather proof gasket	CR4305 foam with 3M9448WC double-side adhesive		
Connector	RP-SMA Male Fully Customizable		
Tread Diameter (mm)		18	
Sealant	Rubber Stopper		
	ENVIRONMENTAL		
Corrosion	5% NACI for 48hrs- Nickel plated steel base and thread		
Temperature Range	-40°C to +85°C		
Thermal Shock	100 cycles -40°C to +85°C		
Humidity	Non-condensing 65°C 95% RH		
Shock (Drop Test)	1m drop on concrete 6 axes		
Ingress Protection	IP65		

 $<sup>^{*}</sup>$  The Hercules MA515 MIMO antenna performance was measured with RG316 coaxial cable at 1 meter cable length on a 30x30 cm ground plane.



## 3. Antenna Characteristics

## 3.1 Test set-up




Figure 1. Impedance measurements.




Figure 2. Peak gain, efficiency and radiation pattern measurements.



#### 3.2 Return Loss

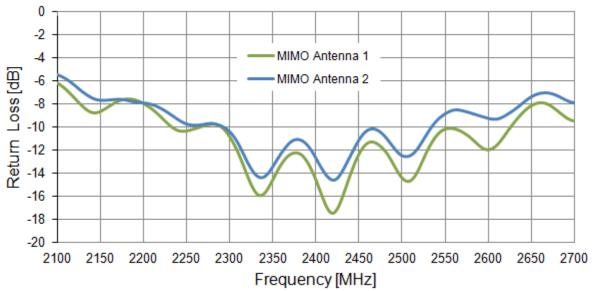


Figure 3. Return loss of the Hercules MA515 MIMO antenna from 2100 MHz to 2700 MHz.

#### **3.3 VSWR**

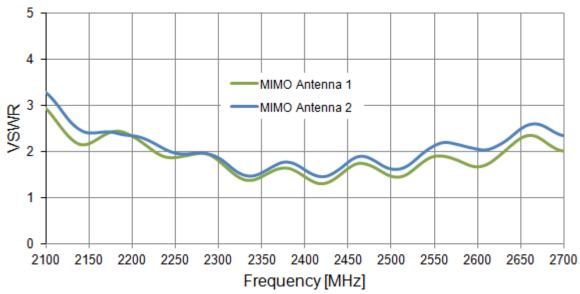


Figure 4. VSWR of the Hercules MA515 MIMO antenna from 2100 MHz to 2700 MHz



#### 3.4 Isolation

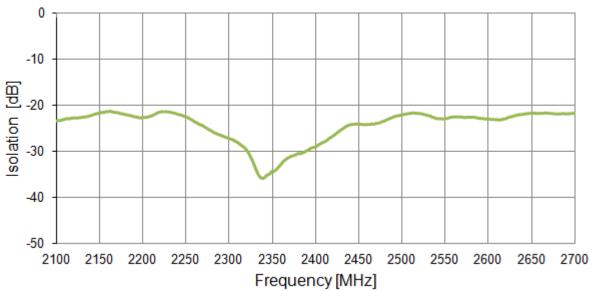


Figure 5. Isolation of the Hercules MA515 MIMO antenna from 2100 MHz to 2700 MHz

## 3.5 Envelope Correlation Coefficient (ECC)

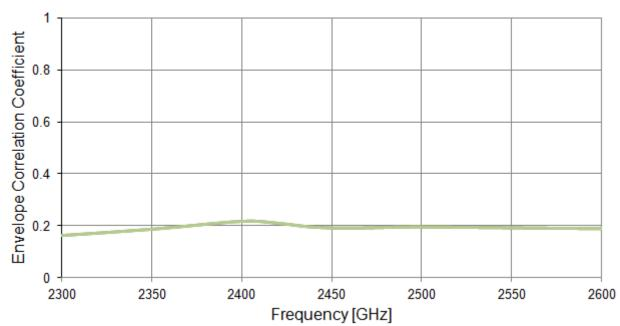


Figure 6. ECC of the Hercules MA515 MIMO antenna from 2300 MHz to 2600 MHz.



## 3.6 Efficiency

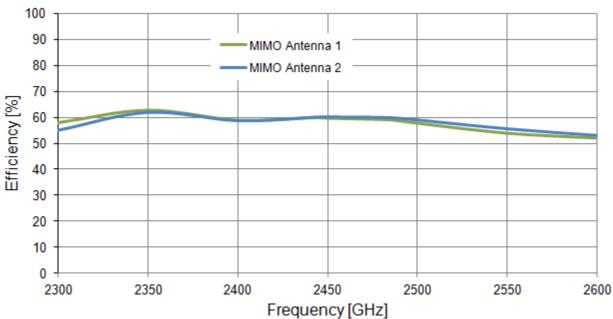


Figure 7. Efficiency of the Hercules MA515 MIMO antenna from 2300 MHz to 2600 MHz.

#### 3.7 Peak Gain

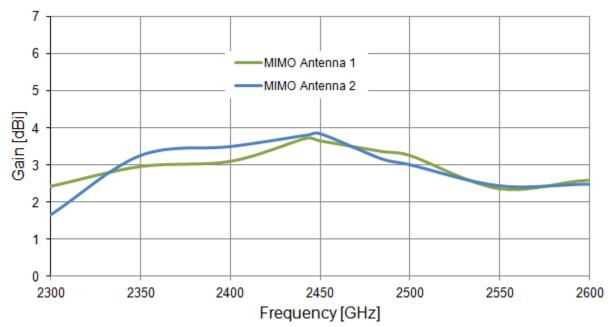


Figure 8. Peak Gain of the Hercules MA515 MIMO antenna from 2300 MHz to 2600 MHz.



## 3.8 Average Gain

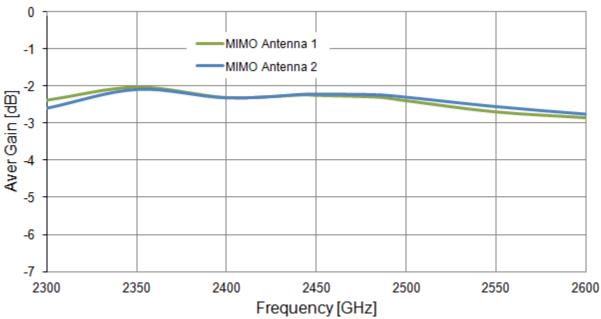


Figure 9. Average Gain of the Hercules MA515 MIMO antenna from 2300 MHz to 2600 MHz.

#### 3.9 3D Radiation Patterns

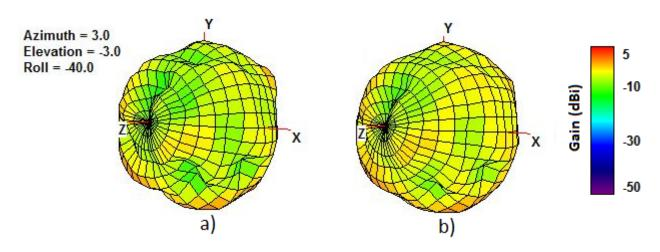
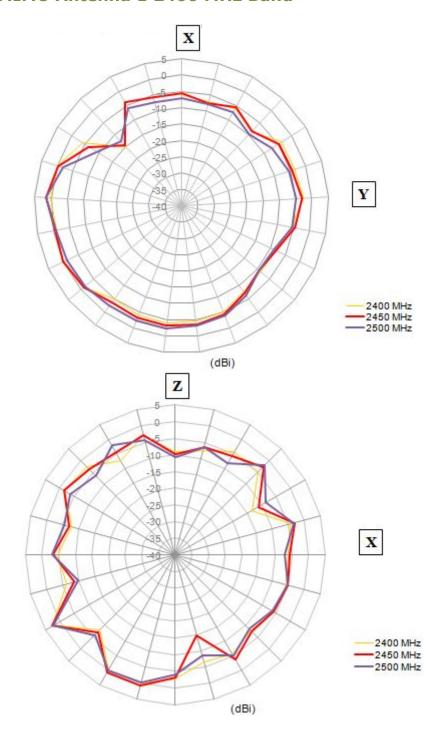


Figure 10. 3D Radiation Pattern at 2450 MHz of the MA515 Antenna, a) Antenna 1, b) Antenna 2



#### 3.10 2D Radiation Patterns

#### 3.10.1 MIMO Antenna 1 2400 MHz Band





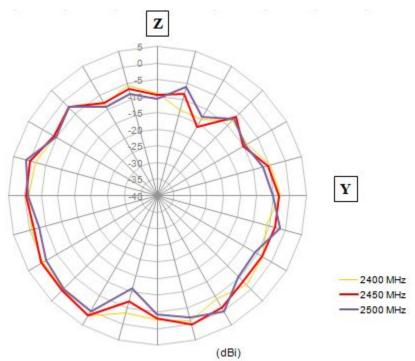
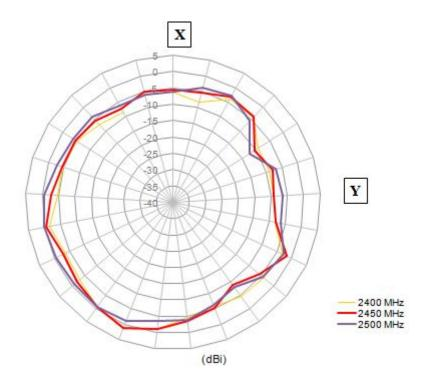


Figure 11. 2D Radiation Pattern at 2400MHz band

#### 3.10.2 MIMO Antenna 2 2400 MHz Band





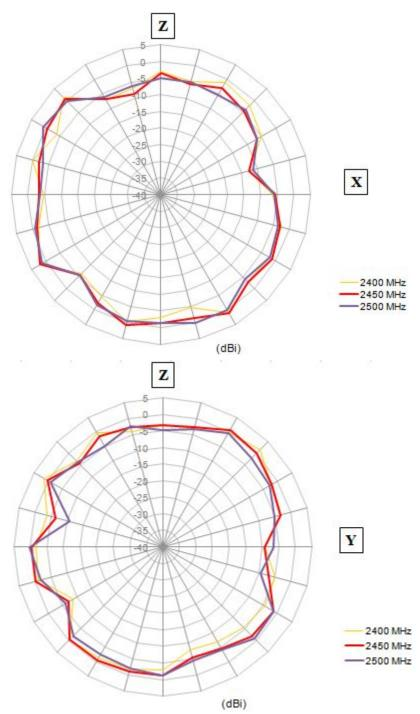


Figure 12. 2D Radiation Pattern at 2400MHz band



## 4. Antenna Drawing

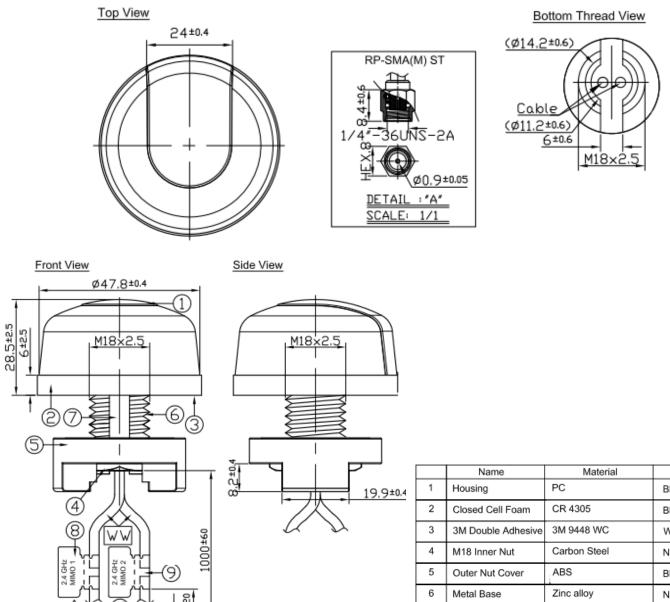


Figure 13. Antenna Drawing

3 3M 4 M18 5 Out 6 Met 7 Rut 8 2.4	sed Cell Foam  Double Adhesive  Inner Nut  Iter Nut Cover  Ital Base	CR 4305 3M 9448 WC Carbon Steel ABS Zinc alloy	Black White Liner Ni Plated Black	1 1 1 1
4 M18 5 Out 6 Met 7 Rut 8 2.4	8 Inner Nut er Nut Cover	Carbon Steel	Ni Plated	1
5 Out 6 Met 7 Rub 8 2.4	er Nut Cover	ABS		Η.
6 Met 7 Rut 8 2.4			Black	1
7 Rub	tal Base	Zine alley		Ι'
8 2.4		Ziric alloy	Ni Plated	1
	ober Stopper	Silicone	Black	1
	GHz MIMO1	Coated Paper	Sea Green	1
9 2.4	GHz MIMO2	Coated Paper	Forest Green	1
10 Hea	t Shrink Tube	PE	Black	2
	Name	Spec	Finish	QTY
WW Cat		RG316 Coaxial Cable	Brown	2
VV Cor	ole Type		Gold	2

QTY

Finish



## 5. Installation

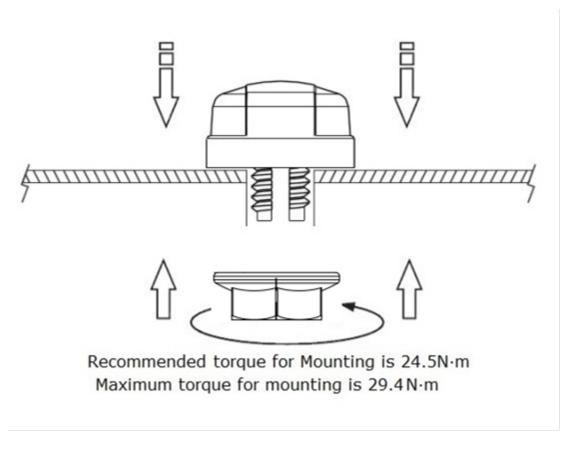
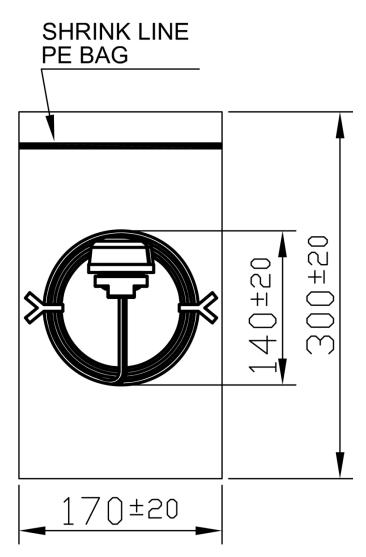


Figure 14. Installation



# 6. Packaging



PACKING:1PCS/BAG



Taoglas makes no warranties based on the accuracy or completeness of the contents of this document and reserves the right to make changes to specifications and product descriptions at any time without notice. Taoglas reserves all rights to this document and the information contained herein.

Reproduction, use or disclosure to third parties without express permission is strictly prohibited.

© Taoglas