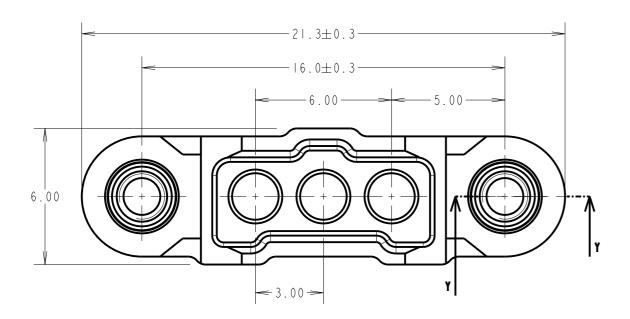
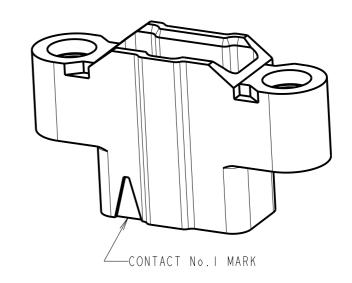
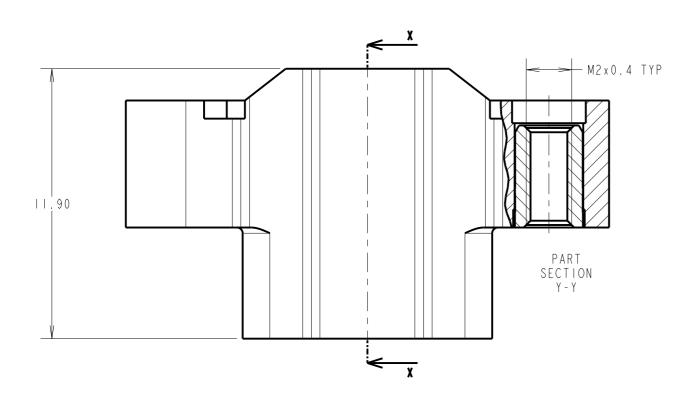
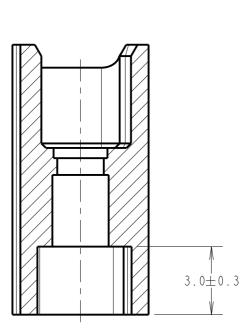
## Customer Information Sheet

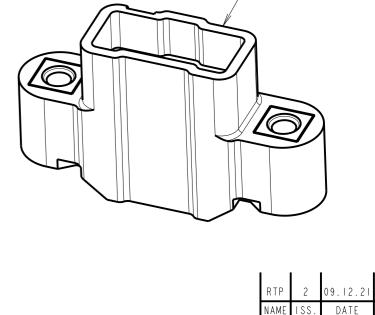
NOT TO SCALE DRAWING No.: M300-3250396MI THIRD ANGLE PROJECTION ALL DIMENSIONS IN mm











APPROVED: R.PORTLOCK

-POTTING WALL

CHECKED: M.RUDKIN

DRAWN: MARK G PLESTED CUSTOMER REF.:

ASSEMBLY DRG:

- I. FOR USE WITH M300-1010045 & M300-1020045 CONTACTS (NOT INCLUDED).
- 2. SEE COMPONENT SPECIFICATION CO48XX (LATEST ISSUE) FOR PRODUCT SPECIFICATION AND WIRING/CRIMPING ASSEMBLY INSTRUCTIONS.



www.harwin.com

technical@harwin.com

SECTION X-X

THIS DRAWING AND ANY
INFORMATION OR DESCRIPTIVE
MATTER SET OUT HEREON ARE
CONFIDENTIAL AND COPYRIGHT
PROPERTY OF THE HARWIN
GROUP AND MUST NOT BE
DISCLOSED, LOANED, COPIED
OR USED FOR MANUFACTURING,
TENDERING OR FOR ANY
OTHER PURPOSE WITHOUT
THEIR WRITTEN PERMISSION.

TOLERANCES X. = ±1mm X.X = ±0.50mm X.XX = ±0.20mm  $X.XXX = \pm 0.01$ mn

ANGLES =  $\pm 5^{\circ}$ 

UNLESS STATED

SEE ABOVE FINISH: SEE ABOVE

MATERIAL:

TITLE: Imm POWER CONNECTOR SIL CRIMP HOUSING WITH POTTING WALL MALE ASSEMBLY

DRAWING NUMBER:

M300-3250396MI