

Crystal Specification

Part No. + Packaging: LFXTAL026908REEL

Description

Industry standard SMD crystal

Resistance welded, hermetically sealed in an inert atmosphere, glass to metal seals on leads

Lead wires are mounted onto a plastic former to create a gull wing mount

Model

HC49/4HSMX

Model Issue number

Frequency Parameters

14.74560MHz Frequency Frequency Tolerance @ 25°C ±20.00ppm Frequency Stability ±50.00ppm **Operating Temperature Range** -10.00 to 60.00°C Overtone Order Fundamental

Ageing ±5ppm typ per year @ 25°C

Electrical Parameters

16.00pF Load Capacitance (CL) 7pF max Shunt Capacitance (Co) Drive Level 500µW max **ESR** 40Ω max

Environmental Parameters

- Shock: 981m/s², 6ms, 3 times in each of 3 mutually perpendicular
- Vibration: 10Hz-60Hz, 0.75mm amplitude, 60Hz-500Hz, 98.1m/s², 30mins in 3 mutually perpendicular planes
- Storage Temperature Range: -55 to 125°C

Compliance

RoHS Status Compliant **REACh Status** Compliant ■ MSL Rating (JDEC-STD-033): Not Applicable

Packaging

Tape & reel in accordance with Pack Type: Reel

FIA-481-D

Pack Size 1,000

Alternative packing option available

This document is correct at the time of printing; please contact your local office for the latest version.

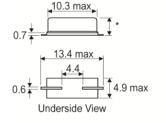


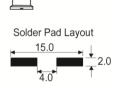
Outline (mm)



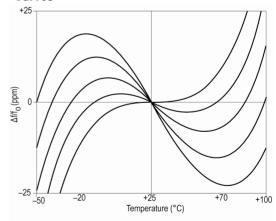
* Package Height Options HC49/4HSMX 4.3mm max HC49/3.5HSMX 3.7mm max HC49/3HSMX 3.1mm max HC49/2.5HSMX 2.85mm max

3.8 max





Typical Frequency vs Temperature Curves



Sales Office Contact Details:

UK: +44 (0)1460 270200 Germany: +49 (0) 30 408 192 300

France: +33 (0)5 34 50 91 18 USA: +1 408.273.4530

Email: info@iqdfrequencyproducts.com Web: www.iqdfrequencyproducts.com

Printed on 6 Aug 14 12:43 Page 1 of 1