The Brand Electricians Trust.™



Precision Tool











TABLE OF CONTENTS

www.idealind.com • 1-800-324-9571 Customer Service

Stripmaster® 950 Wire Stripper	4
STP Stripping System	6
Ringer™ Shielded Cable Strippers	8
STP Jacket Remover	10
Pneumatic Wire Strippers	12
Stripmaster® Wire Strippers Lite Custom Ergo-Elite	15 16
Heat Guns	29
Cable Lacing Fasteners	30





PRECISION TOOL

www.idealind.com • 1-800-324-9571 Customer Service

Wire Stripping Basics

There are two basic levels of wire stripping—precision and non-precision. The first type, precision wire stripping, is employed where extreme reliability and critical tolerances must be achieved. Aircraft, computers, aerospace, missiles, radar guidance systems, and communications systems are examples of applications where precision wire stripping is required. In many cases, the military standard is called for and meeting that standard is rigidly enforced and calls for the highest quality precision wire stripping.

The second, non-precision stripping, is used in the manufacturing of lighting fixtures, electrical appliances, automotive harnesses, etc. This requires wire strips that assure product reliability and are obtained at a relatively low cost.

For each type of wire stripping and production requirement, the best tool and/or method to get the job done right must be determined, and IDEAL Electrical is there to assist with free wire analysis.



Wire Dimensions

Wire dimensions affect stripping requirements. A variety of factors determine just how precisely a wire can be stripped, including gauge, insulation type and concentricity. A common misconception is that two wires with the same gauge will have identical measurements. Wire conductor diameters can differ just as insulation thicknesses vary. Both factors are important when selecting the proper blades, wire stripper and stripping method of specific applications. The type of wire to be stripped and the type of stripping required, non-precision or precision, will help determine the stripping tool and/or method to be employed for optimum results.







Stripmaster® 950 Wire Stripper

This electrically operated, pneumatic precision wire stripping unit is engineered to get the job done right every time. It accommodates six different wire diameters without switching tools or blade sets, making it one of the most versatile wire strippers IDEAL offers.



Stripmaster® 950 Wire Stripper

- Pneumatic precision wire stripper automatically strips 30 AWG through 10 AWG solid or stranded wire
- Accommodates six different wire diameters without switching tool or blade sets
- · Electronic triggering for easy and accurate strips
- · Meets military and commercial wire stripping specifications
- · Replaceable wire guides and blades for maximum flexibility
- · Controls strip length accurately from .125 in. min. to .630 in. max.
- · Enclosed blade and wire stripping area
- · Individual adjustable strip lengths for each port
- · Eliminates repetitive motion disorders
- · Meets AS5768 quality standard

Ordering Information

Description	Cat. No.
Stripmaster® with individually adjustable strip lengths per stripping hole*	45-950
Stripmaster® with external adjustment knob for common strip lengths *	45-950-1
Stripmaster® with permanent gripper assembly installed**	45-954

*3 ft. of wire for each wire stripping hole must be supplied at time of order.

**Permanent Gripper Assembly, available for 45-950 or 45-950-1, helps with hard to grip wires and provides longer gripper life in high production usage. Permanent grippers require a factory installed custom face plate with grippers sized to match your specific wire sizes and must be specified at time of order. 3 ft. of wire for each wire stripping hole must be supplied at time of order.

Technical Data

Strip Lengths:	Minimum: .125 in. (3mm)	Maximum: .630 in. (16mm)	
Capacities:	Minimum: 30 AWG (.05mm ²	Maximum: 10 AWG (6.0mm²)	
Accuracy:	Meets Military Specifications	s in most applications.	
Voltage:	12V required for operation. 120V/60Hz transformer supplied as standard. For 220V/50Hz application, order 45-951 transformer.		
Air Pressure:	65 PSI max.		
Air Filter:	Recommended, but not required.		
Blade Type:	Heat treated steel knife or die-type blades are available.		
Guide Bushings:	Precision molded and machined Delrin.		
Dimensions:	Width: 6.6 in. (168mm) Design Height: 6.8 in. (173mm)	Depth: 11.3 in. (287mm)	
Weight:	13 lbs. (5.90 Kgs)		
Warranty:	1-year limited warranty		



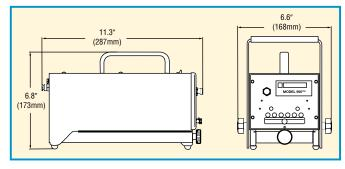
Accessories

Description	Cat. No.
Standard blade and bushings	Consult Factory
Permanent Gripper Assembly	45-950-4
Air filter/regulator	45-906
220V, 50Hz Transformer	45-951
T®-Cutter Lite Wire Cutter	45-260
Hex Key Set	691.020
12V Adapter (transformer)	K-7156

Production Rates

Production Conditions	Pieces/Hour	Hours/100 Pcs.
Short Strip ¹ / ₈ in. (3mm)	2,200-3,000	.033040
Medium Strip 1/4 in. (6mm)	2,000-2,200	.046056
Long Strip 1/2 in. (13mm)	1,500–1,700	.059–.067

Dimensional Information





STP Stripping System

The STP (Shielded Twisted Pair) Stripping System is programmable and meets strict tolerances. The hot-blade thermal cable stripping system adjusts to protect shielded cable for accurate stripping every time. The system automatically adjusts for cable up to .3125 in. (7.9mm) diameter and cycles in as little as six seconds. This system fits in a 24 in. work space and stores up to 500 batch programs.

Precision Stripping Applications



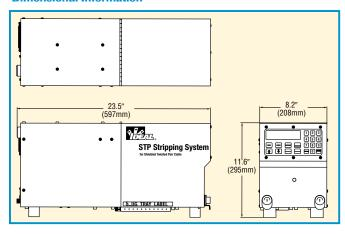
STP Stripping System

- The STP automatically adjusts to the size of cable being stripped and readily accepts cable diameters up to a maximum of 0.3125 in. (7.9mm).
- Strip lengths are adjustable in inches or millimeters from a minimum of 1.25 in. to a maximum of 6.00 in. (31.7mm to 152.4mm).
- · Cycle times may be completed in as little as six seconds.
- · User-friendly keypad emits audible tone and provides tactile feedback.
- Large, easy-to-read display shows program mode, operating functions, input prompts and service message.
- Stores up to 500 batch programs for frequently run jobs in non-volatile memory, optimizing setup and production.
- · Password Security System protects against program modification.
- · Safety interlock disconnects electrical power if machine is opened during operation.
- · Keyed locking mechanism inhibits unauthorized entry into the machine.
- Developed for bench-top use, the STP Stripping System fits on a 24 in. deep workspace.

Ordering Information

Description	Cat. No.
Shielded Twisted Pair Cable Stripping System w/one set of blades, one set of front and rear gripper pads, power cord, 6 ft. air hose, slug ejector tray, T®-Cutter Lite Wire Cutter, keys and operation manual	
STP, 115 VAC, 60 Hz 4A	45-930
STP, 230 VAC, 50 Hz 2A	45-935
Air Regulator	45-906
Replacement Blade Set	K-7763
Replacement Front Grip Pad (two required)	LA-2408
Replacement Standard Rear Grip Pad (six required)	LA-2414
Gripper Slug Remover	45-333
T®-Cutter Lite Wire Cutter	45-260
Mounting Bracket	K-6809

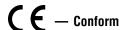
Dimensional Information





Technical Data

Technical Data		
Strip Lengths:	Minimum: 1.25 in. (31.7mm) Maximum: 6.00 in. (152.4mm)	
Strip Diameter Range:	Minimum: 0.06 in. (1.5mm) Maximum: 0.3125 in. (7.9mm)	
Voltage:	Selectable power supply is equipped with an EIC power line receptacle and can easily switch between 110–120V 60Hz to 220–240V 50Hz.	
Air Requirements:	Air must be clean, dry and pressure regulated to 100 PSI. An optional air regulator (IDEAL Part No. 45-906) is available.	
Blade Type:	Thermal/mechanical	
Dimensions:	Width: 10.5 in. (261mm) Depth: 23.5 in. (597mm) Height: 12.25 in. (318mm)	
Weight:	65 lbs. (29.5 Kgs)	
Warranty:	1-year limited warranty	



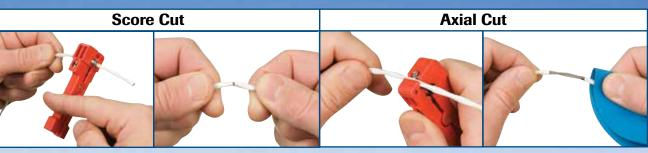


Ringer[™] Shielded Cable Strippers



Precision stripping for most non-round shielded cable and other outer cable jackets, including extruded PTFE insulations.

Stripping Applications

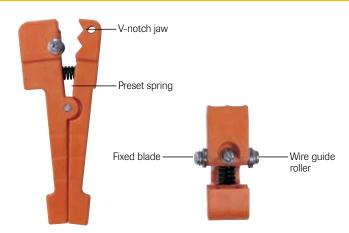


Rotate tool down and away from you. Only 2 or 3 revolutions are usually required to score insulation. Remove tool and bend cable at high spots on score line, breaking insulation loose. Use front blade (sold separately). Blade can be used for making length-wise cut or to remove long insulation slugs. Place cable in front notch, press tool head together and pull tool through end of cable, flex along cut line.

Use IDEAL Gripper™ Slug Remover (sold separately) to grasp slug and pull.

Ringer[™] Shielded Cable Strippers

- Spring-loaded cutting head holds cable with consistently accurate tension, removing any need for adjustment.
- V-notch jaw automatically positions and holds cable, increasing cutting accuracy.
- Fixed blades are sized to insulation thickness, preventing inaccurate cuts, and 17-4 stainless steel construction assures long life.
- Wire guide roller maintains stripping head alignment, producing a square, clean cut.
- · Not recommended for layered wrapped cable constructions.



Description	Blade	Color	Cat. No.
Cable Stripper, 5 Mil insulation, includes Blade	K-6492	Orange	45-401
Cable Stripper, 8-10 Mil insulation, includes Blade	K-6493	Yellow	45-402
Cable Stripper, Cable diameters up to 0.12 in.	sold separately	Blue	45-400
Cable Stripper, Cable diameters from 0.12 in. to 0.22 in.	sold separately	Red	45-403
Cable Stripper, w/"deep V" for cable diameters up to 0.30 in.	sold separately	Green	45-404

Blades

For use with any Ringer™ shielded Cable Stripper. Select blade with cutting depth less than insulation thickness. Contact IDEAL at 800-435-0705 for FREE Application Engineering Service, blade selection or special stripping requests.

Cutting Depth	Cat. No.
.0030 in.	K-6491
.0044 in.	K-6492
.0060 in.	K-6493
.0070 in.	K-6494
.0080 in.	K-6495
.0090 in.	K-6496
.0100 in.	K-6497
.0110 in.	K-6498
.0120 in.	K-6499
.0130 in.	K-6500
.0140 in.	K-6501
.0160 in.	K-6502
.0180 in.	K-6503
.0200 in.	K-6504
.0220 in.	K-6505
.0250 in.	45-2108-1

Select blade with cutting depth less than insulation thickness.

Wire Stops

Provides uniform stripping length



IDEAL Gripper™ Slug Remover




Description	Cat. No.
Slug Remover	45-333



STP Jacket Remover

The STP Jacket Remover offers the perfect solution for removing the outer jacket of Shielded Twisted Pair (STP) Cables. The compact, user friendly pneumatic STP Jacket Remover reduces the effect of Repetitive Motion Disorder by eliminating the manual removal of difficult STP jacket insulations up to .250 in. diameter. The partial strip mode slides the outer jacket up to .250 in. creating a window strip application. Its compact design requires minimum bench space with an option of vertical storage when not in use.



STP Jacket Remover

- Designed for removing the outer jacket of Shielded Twisted Pair (STP) cable
- · Partial strip mode
- · Compact bench machine design
- · Easy view wire entry port
- · Deep storage tray
- · Removes outer jacket insulation up to .250 in. diameter
- Removes insulation jacket up to .5 in. min. to a 4.5 in. slug length. Capable of removing up to 6 in. max. slug length with an additional operation.

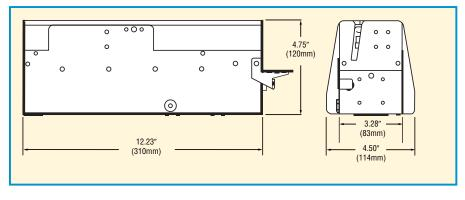


Description	Cat. No.
STP Jacket Remover	45-910
Replacement Gripper Pad/Set	LA-2415

Replacement Parts

Description	Cat. No.
Sweep Brush Retrofit Kit	ND-7920
Sweep Cylinder Assembly	ND-7921
Slug Tray	ND-7922
Cover/Guard Assembly - Old Style	ND-7923
Screws for Cover (45-910)	ND-7924
Air Inlet Tube Fitting, Straight	ND-7925
Air Inlet Tube Fitting, 90° Swivel	ND-7926

Dimensional Information





Precision Tool

www.idealind.com • 1-800-324-9571 Customer Service

Pneumatic Wire Strippers

- · Hand-held pneumatic powered wire strippers for various single wire conductors
- Interchangeable blade offers versatility using either the Custom Stripmaster® Die-Type blade series for Mil-Spec wire stripping applications or the standard Stripmaster® Knife-Type blade series for general purpose wire stripping
- Rotating stripping head for ease of left-hand or right-hand operation
- Adjustable Speed Control allows the operator to regulate the speed of the stripping operation
- In-line stripping reduces potential blade contact with conductors

Technical Information

		45-2530	45-600	45-650
Ctrip I apatha	Minimum:		1/8 in.	
Strip Lengths	Maximum:			
	Length:	6-5/8 in.	7-7/8 in.	8-7/8 in.
Dimensions	Width:	2 in. dia.	1-1/2 in. dia.	1-7/8 in. dia.
DIIIIGIISIUIIS	Height:	2-5/8 in.	2-1/2 in.	2-5/8 in.
	Weight:	1.75 lb.	1.65 lb.	2.32 lb.
Air Requirements (5	CFM/Cycle)	.002	.002	.004
PSI Requirements		80-120 PSI	80-120 PSI	95-120 PSI
Air Hose Length			9 ft.	
Warranty			1-Year Limited	



Standard Pneumatic Wire Stripper

- Uses Custom Stripmaster® and standard Stripmaster® 16-30 AWG blades
- · Blades sold separately
- Refer to specification charts for Stripmaster® and Custom Stripmaster® for blade selection
- For Mil-Spec blades not referenced in this catalog, refer to the Mil-Aero Wire Processing Catalog or take advantage of our free Applications Engineering service for wire evaluation

Description	Air Regulator	Wire Stop	Cat. No.
Standard Pneumatic Wire Stripper	45-906	L-5270	45-2530

Heavy-Duty Pneumatic Wire Stripper

- Uses Custom Stripmaster® and standard Stripmaster® 10-30 AWG blades
- · Blades sold separately
- Refer to specification charts for Stripmaster® and Custom Stripmaster® for blade selection
- For Mil-Spec blades not referenced in this catalog, refer to the Mil-Aero Wire Processing Catalog or take advantage of our free Applications Engineering service for wire evaluation

Description	Air Regulator	Wire Stop	Cat. No.
Heavy-Duty Pneumatic Wire Stripper	45-906	L-5270	45-650

Lite Pneumatic Wire Stripper

- Uses Custom Stripmaster® Lite and standard Stripmaster® Lite 16-30 AWG blades
- Blades sold separately
- Refer to specification charts for Stripmaster[®] Lite and Custom Stripmaster[®] Lite for blade selection
- For Mil-Spec blades not referenced in this catalog, refer to the Mil-Aero Wire Processing Catalog or take advantage of our free Applications Engineering service for wire evaluation

Description	Air Regulator	Wire Stop	Cat. No.
Lite Pneumatic Wire Stripper	45-906	LB-1195	45-600







Stripmaster® & Stripmaster® Lite Wire Strippers

The versatile Stripmaster®/Stripmaster® Lite Wire Strippers are the standard of the industry. They incorporate a gripper that firmly holds the wire in a center-line position with the stripping hole. The lever action of the stripper offers a mechanical advantage that makes stripping easier. This aids in production applications and reduces operator fatigue. One squeeze strips the wire clean, up to a full 7/8 in. (22mm). The jaws are automatically held open to allow removal of the wire without damaging its end. This stripper virtually eliminates all nicking, cutting or fraying on non-precision wire.

Custom Stripmaster® Wire Strippers

The Custom Stripmaster® Wire Stripper has set the industry standard in hand-held, precision wire stripping. It provides fast, accurate wire stripping with its one-step, squeeze-action stripping and unique precision blade design. This light-weight wire stripper, made from sturdy die-cast zinc, is designed for maximum mobility and high productivity in all types of non precision and precision stripping applications. The Custom Stripmaster® Wire Stripper offers extra leverage with its spring-action mechanical design for reduced operator effort. It can be customized with your choice of gripper pads and blade sets to match your wire stripping requirements.

The comfort grip handles are color-coded to identify the best tool for the application. Red handles are used for larger wire (10–14 AWG) and black handles are used for smaller wire (16–30 AWG). The blades and grippers installed in the tool are specific to the application. Optional short-stop latch and transparent wire stop increases tool versatility and insures consistent strip lengths.

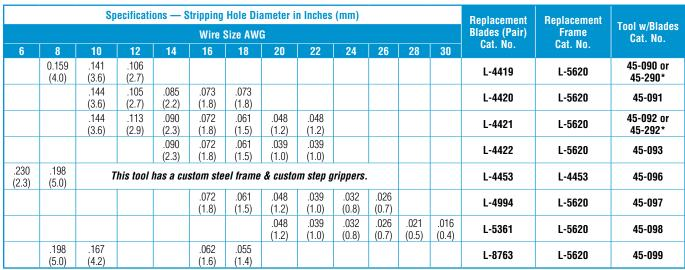
Custom Stripmaster® Lite Wire Strippers

The Custom Stripmaster® Lite Wire Stripper marks the beginning of a new era of light-weight, precision wire strippers designed specifically for improved operator comfort. It utilizes the same type of precision die-blade construction and features an optional short-stop latch and transparent wire stop. Built of sturdy die-cast zinc, this compact stripper weighs 50% less than its full-sized counterparts, and will impress you with both its ease of operation and durable performance.

Stripmaster® & Stripmaster® Lite Wire Strippers

- · One-step stripping enhances productivity
- · Precision-ground, knife-type blades provide clean, accurate stripping
- · Sturdy die-cast zinc frame provides long-term durability
- Stripmaster® Lite designed for smaller hands 3/4 the size of the standard Stripmaster®
- · 90-day warranty

Stripmaster® Wire Strippers and Knife-Type Blades



^{*} Blister Card Tolerances ±.001"

Stripmaster® Lite Wire Strippers and Knife-Type Blades

		Specifica	itions —	Stripping	Hole Diar	neter Incl	hes (mm)			Replacement	Donlossmont	Tool w/Blades	
				Wire Si	ze AWG					Blades (Pair)	Replacement Frame Cat. No.	Cat. No.	
12	14	16	18	20	22	24	26	28	30	Cat. No.			
		.072 (1.8)	.061 (1.5)	.048 (1.2)	.039 (1.0)					LB-1001	LB-1421	45-671	
						.032 (0.8)	.026 (0.7)	.021 (0.5)	.016 (0.4)	LB-1002	LB-1421	45-672	
.113 (209)	.090 (2.3)	.072 (1.8)	.061 (1.5)	All stranded wire						LB-1003	LB-1421	45-673	
.096 (2.4)	.085 (2.2)	.073 (1.9)	.061 (1.5)		12 & 14 So	olid Wire, 1	6 & 18 Str	anded Wire		LB-1004	LB-1421	45-674	

Tolerances ±.001"

Stripmaster® Wire Strippers and Knife-Type Blades for Metric Wire

	Replacement	Replacement		Specifications — Stripping Hole Diameter (mm)												
Tool w/Blade Cat. No.	Frame	Blades (Pair)		Wire Size mm ²												
	Cat. No.	Cat. No.	10	8	6	4	2.5	1.5	1	0.75	0.5	0.34	0.22	0.15	0.1	0.05
45-090-341	LA-2358	L-4419M	5.0	4.3												
45-092-341 (45-292-341)	LA-2358	L-4421M			3.6	3	2.4	1.9	1.6	1.3						
45-098-341	LA-2358	L-5361M									1.1	1.0	0.9	0.8	0.7	0.6

^{*}Blister Card Tolerances ±.025mm



Stripmaster® Lite Wire Strippers

Stripmaster® Lite Wire Strippers and Knife-Type Blades for Metric Wire

		Specifica	ations — S	Stripping H	ole Diame	ter (mm)			Replacement	les (Pair) Frame 1001 W/Blade						
			W	ire Size m	m²				Blades (Pair)	Frame 1001 W/Blade						
0.05	0.1	0.15	0.22	0.34	0.5	0.75	1	1.5	Cat. No.	Cat. No.						
				1.0	1.1	1.3	1.6	1.9	LB-1001M	H-2909	45-671-341					
0.6	0.7	0.8	0.9						LB-1002M	H-2909	45-672-341					

Coax Stripmaster® Wire Strippers & Blades



Description	Repl. Blade Cat. No.	Tool w/Blade Cat. No.
Coax Stripmaster® for RG-6	LB-740	45-262
Coax Stripmaster® for RG-58	LB-742	45-264
Coax Stripmaster® for RG-59	LB-743	45-265
Coax Stripmaster® for RG-6 QuadShield	LA-3953	45-282

Coaxial Cables: two-step strip for termination, jacket and dielectric.

Stripmaster® Wire Strippers with Rectangular Holes



Description	Replacement Blades (Pair) Cat. No.	Tool w/Blade Cat. No.
For Flat Telephone Cable (.060 in. or 1.52mm)	LB-1155	N/A
For European Flat Lamp Cord	L-8762	45-089
For SP-SPT Lamp Cord	L-4452	45-095*

^{*}Also strips 2- and 3-conductor low-voltage wire used in E.E. and Touchplate remote control wiring system.

Optional Accessories





• Short stop latches protect wire strands by limiting stripping stroke to 5/32 in. and retain slug until wire is ready for terminating.

Description	Cat. No.
Transparent Adjustable Wire Stop (for Stripmaster® Wire Strippers)	L-5270
Transparent Adjustable Wire Stop (for Stripmaster® Lite Wire Strippers)	LB-1195
Transparent Adjustable Wire Stop (for Metric Stripmaster® Wire Strippers)	45-2019
Short Stop Latch for Custom & Customer Steel Stripmaster® Wire Strippers	L-5269
Short Stop Latch for Custom Stripmaster® Lite Wire Strippers	LB-1194

Replacement Parts

Description	Cat. No.
Replacement Frame for Stripmaster® Wire Strippers	L-5620
Replacement Frame for Stripmaster® Lite Wire Strippers	LB-1421
Replacement Moveable Gripper for Stripmaster® Wire Strippers	L-1953

Free Application Engineering Service available. Contact IDEAL Electrical for complete information at 1-800-324-9571 or download application at www.idealind.com/products/wire-processing.

Custom Stripmaster® Wire Strippers

- Meets SAE-AS5768 standards
- Strips 30 10 AWG solid or stranded wire
- · Mil-spec die-type blades allow precision stripping
- Inner cutting hole sized to conductor and counter-bored holes sized to insulation
- · Replaceable grippers
- · Optional short stop-latch and transparent wire stop
- · Cushioned, comfort grip handles
- Engineering service and made-to-order blades available. Contact factory for complete product and blade number listing.
- 90-day Warranty

Die-Type Blades

			Specificatio	$ns - \frac{Cutting}{Count}$	g Hole Dian erbore Dian	neter neter in Inc	hes						
	Wire Size AWG												
10	12	14	16	18	20	22	24	26	28	30	Blade Only	Strippe	
For MIL16	878 Type E	(600V)									Cat. No.	Cat. No	
.119/.136	.096/.113	.076/.0935									L-5559	45-176	
			.061/.081	.052/.070	.042/.0595	.034/.052	.028/.043	.023/0.39			L-5560	45-177	
								.023/.039	.019/.035	.016/.032	L-5561	45-178	
For MIL16	878 Type EE	(1000V)											
.119/.144	.096/.125	.076/.104									L-5562	45-173	
			.061/.089	.052/.0735	.042/.067	.034/.0595	.028/.055	.023/.0465			L-5563	45-174	
								.023/.0465	.019/.043	.016/.042	L-5564	45-175	
For Other I	Misc. Insula	itions											
.116/.154	.0937/.136	.076/.113									L-5210	45-170	
			.062/.096	.052/.086	.042/.073	.035/.0635	.0292/.0595	.022./052			L-5211	45-171	
								.024/.043	.020/.040	.016/.037	L-5436	45-172	
Other Thin	Insulations												
							Three	e identical ho	les	.012./020	L-7625	45-179	
					Solid Wires		.024/.033	.018/.025	.014/.023	.012/.019	L-9300	45-169	

Tolerances: Cutter Dia.: ± .001; Counter-bore Dia.: ± .002. The 45-170 Series is a Custom Stripmaster® Wire Stripper frame without the short stop latch and wire stop.

Custom Steel Stripmaster® Wire Strippers and Special Flat-Blades for Ribbon and Multi-Conductor Cable

Description	Blade Gap ("x") vertical height	Blade Only Cat. No.	Frame & Blade Cat. No.
Custom Steel frame only	N/A	N/A	LB-1091
Flat blade for 26 AWG (.40mm dia.) multi-conductor	.022 in.	LB-1151	45-890
Flat blade for 24 AWG (.00mm dia.) multi-conductor	.030 in.	LB-1152	45-891
Flat blade for 22 AWG (.64mm dia.) multi-conductor	.038 in.	LB-1153	45-892
Flat blade for 20 AWG (.00mm dia.) multi-conductor	.050 in.	LB-1154	45-893
Flat blade for 18 AWG (1.02mm dia.) multi-conductor	.060 in.	LB-1155	45-894
Flat blade for 16 AWG (1.29mm dia.) multi-conductor	.075 in.	LB-1156	45-895





Custom Stripmaster® Lite Wire Strippers

- Meets SAE-AS5768 standards
- Custom Stripmaster[®] Lite is 3/4's the size of Custom Stripmaster[®] Wire Stripper and strips 16 - 30 AWG solid or stranded wire
- · Custom Stripmaster® Lite requires one-third less hand pressure for each strip actuation
- Engineering Service and made-to-order blades available. Contact factory for complete product and blade number listing.





	Specifications – Cutting Hole Diameter on Inches									
16 For MIL16878	18 3 Type E (600V)	20	22	24	26	28	30	Blade Only Cat. No.	Stripper Cat. No.	
.061/.081	.052/.070	.042/.0595	.034/.052					LB-918	45-638	
		.042/.0595	.034/.052	.028/.043	.023/.039			LB-919	45-639	
				.028/.043	.023/.039	.019/.035	.016/.032	LB-920	45-640	
For MIL16878	3 Type EE (1000	DV)					•			
.061./089	.052./0785	.042./067	.034/.0595					LB-915	45-635	
		.042./067	.034/.0595	.028/.055	.023/.0465			LB-916	45-636	
				.028/.055	.023/.0465	.019/.043	.016./042	LB-917	45-637	
For Other Mis	c. Insulations									
.062./096	.052./086	.042./073	.035/.0635					LB-912	45-632	
		.042./073	.035/.0635	.0292/.0595	.022/.052			LB-913	45-633	
				.0292/.0595	.024/.043	.020/.040	.016/.037	LB-914	45-634	
Other Thin In:	sulations									
							.012/.020	LB-921	45-641	
				.024/.033	.018/.025	.014/.023	.012/.019	LB-911	45-631	

Tolerances: Cutter Dia.: ± .001; Counter-bore Dia.: ± .002.

Custom Steel Stripmaster® Wire Strippers & Special Flat-Blades for Ribbon and Multi-Conductor Cable

Description	Blade Gap vertical height	Blade Only Cat. No.	Frame & Blade Cat. No.
Custom Steel frame only	N/A	N/A	LB-1091
Flat blade for 26 AWG (.40mm dia.) multi-conductor	.022 in.	LB-1151	45-890
Flat blade for 24 AWG (.00mm dia.) multi-conductor	.030 in.	LB-1152	45-891
Flat blade for 22 AWG (.64mm dia.) multi-conductor	.038 in.	LB-1153	45-892
Flat blade for 20 AWG (.00mm dia.) multi-conductor	.050 in.	LB-1154	45-893
Flat blade for 18 AWG (1.02mm dia.) multi-conductor	.060 in.	LB-1155	45-894
Flat blade for 16 AWG (1.29mm dia.) multi-conductor	.075 in.	LB-1156	45-895

Replacement Gripper Pads







Surface Type	Gripper Set* Cat. No.	Movable Gripper Cat. No.	Stationary Gripper (Thickness)
Grit**	LB-197	L-5212	L-5215 (.129 in.)
Grit**	LB-198	L-5212	L-5217 (.156 in.)
File ‡	LB-721	LB-718	LB-719 (.129 in.)
File ‡	LB-722	LB-718	LB-720 (.156 in.)
Parallel	LB-730	LB-727	LB-728 (.129 in.)
Parallel	LB-731	LB-727	LB-729 (.156 in.)
For Custom Stripmaster® Lite Wire	Strippers		
Surface Type	Gripper Set* Cat. No.	Movable Gripper Cat. No.	Stationary Gripper (Thickness)
Grit**	LB-1188	LB-882	LB-883 (.109 in.)
File ‡	LB-1189	LB-1184	LB-1185 (.109 in.)
Parallel	LB-1190	LB-1186	LB-1187 (.109 in.)

^{*} Gripper Set includes one movable gripper, one stationary gripper.

Gripper pad selection depends on insulation type and user preference.

Note: For 10-14 AWG, use .129 in. stationary gripper. For 16-30 AWG, use .156 in. gripper.

Replacement Frame Assemblies with Grit Grippers

For Custom Stripmaster® Wire Strippers	Cat. No.
Frame only, 10-14 AWG	L-5616
Frame only, 16-30 AWG	L-5617
Frame only, 10-14 AWG, Wire Stop and Latch	L-5618
Frame only, 16-30 AWG, Wire Stop and Latch	L-5619
Frame only, 10-14 AWG, internal spring (see note)	L-9039
Frame only, 16-30 AWG, internal spring (see note)	L-9038

Note: Frames with internal springs allow additional blade penetration pressure for difficult and multi-layered insulation types.

For Custom Stripmaster® Lite Wire Strippers	Cat. No.
Frame only	LB-895
Frame only, Wire Stop and Latch	LB-896

For Custom Steel Stripmaster® Wire Strippers	Cat. No.
Frame only, 10-14 AWG	LB-1091
Frame only, 16-30 AWG	LB-1092
Frame only, 10-14 AWG, internal spring (see note)	LB-1090
Frame only, 16-30 AWG, internal spring (see note)	LB-1089

Note: Frames with internal springs allow additional blade penetration pressure for difficult and multi-layered insulation types.

^{**} Grit pads are standard for most Custom Stripmaster® and Custom Stripmaster® Lite products.

[‡] These are for use on hard-to-grip surfaces.

MIL-Spec Application Guide

	Custom Stripmaster®			Custom Stripmaster® Lite			
	Hand Tool w/	Replacement	Wire Range	Hand Tool w/	Replacement	Wire Range	
	Blade	Blade Only	AWG	Blade	Blade Only	AWG	
5 MDI AIRFRAME TYPE A&B	45-2691	45-2691-1	10-14	N/A 45-2685	N/A 45-2685-1	N/A 16-24	
5 MDI HOOK-UP TYPE C	45-2694	45-2694-1	10-14	N/A	N/A	N/A	
				45-2693 45-2692	45-2693-1 45-2692-1	16-22 20-26	
AD	45-2824 45-2825	48-2824-1 45-2825-1	16-26 10-14	N/A N/A	N/A N/A	N/A N/A	
DR	45-2824 45-2825	48-2824-1 45-2825-1	16-26 10-14	N/A N/A	N/A N/A	N/A N/A	
AEP System 2112	45-2903* 45-1987	55-2903-1* 45-1987-1	16-24 16-26				
AK	45-1513	45-1513-1	16-26	45-2128 45-2129	45-2128-1 45-2129-1	16-22 20-26	
AKA	45-1654	45-1654-1	16-26	45-2132	45-2132-1	16-24	
	45-171	L-5211	16-26	45-632	LB-912	16-22	
	45-1608	45-1608-1	10-14	N/A	N/A	N/A	
AVD	45-170	L-5210	10-14	N/A	N/A	N/A	
АКВ	45-1654 45-171	45-1654-1	16-26 16-26	45-2132 45-632	45-2132-1	16-24 16-22	
	45-171 45-1608	L-5211 45-1608-1	10-26	45-632 N/A	LB-912 N/A	N/A	
	45-170	L-5210	10-14	N/A	N/A	N/A	
BE	45-171 45-170	L L	16	45	N		
DE	45-171 45-170	L L	16	45	N		
BF	45-1773	45-1773-1	18-24	45-2126	45-2126-1	16-22	
	45-1774 55-1775*	45-1774-1 55-1773-1*	12-14 16-26	45-2127	45-2127-1	20-26	
CF	45-1773	45-1773-1	18-24	45-2126	45-2126-1	16-22	
	45-1774 55-1775*	45-1774-1 55-1773-1*	12-14 16-26	45-2127	45-2127-1	20-26	
DK	45-1773	45-1773-1	18-24	45-2126	45-2126-1	16-22	
	45-1774 55-1775*	45-1774-1 55-1773-1*	12-14 16-26	45-2127	45-2127-1	20-26	
BMS13-48 TYPES 1-7, 25, 26, 30 (6mil	45-1551	45-1551-1	16-26	45-2612	45-2612-1	16-24	
Wall Thickness)	45-2500	45-2500-1	10-14				
DM010 /0 TVDE0 10 1/ 07 00 01 00 05	55-1987*	55-1987-1*	16-26			10.0/	
BMS13-48 TYPES 10-14, 27, 28, 31, 32, 35, 36 (8mil Wall Thickness)	45-1654 45-2500	45-1654-1 45-2500-1	16-26 10-14	45-2132	45-2132-1	16-24	
Jo (Gilli Wali Illichiless)	45-2500 45-1611	45-2500-1 45-1611-1	10-14				
	55-1987*	55-1987-1*	16-26				
BMS13-48 TYPES 8, 9, 15, 23, 24 (10mil	45-1987	45-1987-1	16-26	45-2133	45-2133-1	16-24	
Wall Thickness)	45-2500	45-2500-1	10-14				
	45-1611	45-1611-1	10-14				
	55-1987*	55-1987-1*	16-26				
BMS13-60 TYPE 1-6, 19-21, 23-27, 33-34	45-2541	45-2541-1	10-14	N/A	N/A	N/A	
	45-2543 55-2543*	45-2543-1 55-2543-1*	16-26 16-24	45-2697	45-2697-1	16-24	
BMS13-60 TYPE 12-18, 28-32	45-2542 45-2544	45-2542-1 45-2544-1	10-14 16-24	N/A N/A	N/A N/A	N/A N/A	
BMS13-60 TYPE 13-18, 28-32	45-2686	45-2686-1	16-24	45-2698	45-2698-1	16-24	

^{*}Note: 55-Series frames or replacement blades are not interchangeable with the 45-Series tools

MIL-Spec Application Guide (continued)

	Custom Stripmaster®			Custom Stripmaster® Lite			
	Hand Tool w/	Replacement	Wire Range	Hand Tool w/	Replacement	Wire Range	
	Blade	Blade Only	AWG	Blade	Blade Only	AWG	
BMS13-60 TYPE 7-12	45-2565	45-2565-1	10-14	N/A	N/A	N/A	
	45-2564	45-2564-1	16-26	N/A	N/A	N/A	
DM010 70	55-2564*	45-2564-1*	16-26				
BMS13-78	55-2933*	55-2933-1*	16-22				
BMS13-80	55-2934*	55-2934-1*	22-26				
CF	45-1939	45-1939-1	10-14	N/A	N/A	N/A	
DK	45-1939	45-1939-1	10-14	N/A	N/A	N/A	
DL	45-1939	45-1939-1	10-14	N/A	N/A	N/A	
DM	45-1939	45-1939-1	10-14	N/A	N/A	N/A	
DL	55-2905*	55-2905-1*	16-22				
DM	45-2811	45-2811-1	16-24				
JN 1007 CH 002 TO 012	45-2775	45-2775-1	16-24				
	55-2775*	55-2775-1*	16-24				
JN 1007 CH 020 to 030	45-2776	45-2776-1	12-14				
MIL-W-16878/4	45-1611	45-1611-1	10-14	N/A	N/A	N/A	
MIL-W-16878/5	45-174	L-5563	16-26	45-635	LB-915	16-22	
MIL-W-22759/11/12/22/23	45-177	L-5560	16-26	45-2138	45-2138-1	16-24	
	55-5560*	55-5560-1*	16-26	45-2139	45-2139-1	18-26	
	15-178	L-5561	26-30	45-640	LB-920	24-30	
MIL-W-22759/16/17	45-1611	45-1611-1	10-14	N/A	N/A	N/A 16-24	
	15-1987 55-1987*	45-1987-1 55-1987-1*	16-26 16-26	45-2133 45-2118	45-2133-1 45-2118-1	20-26	
MIL-W-22759/18/19	45-1608	45-1608-1	10-14	N/A	N/A	N/A	
WILL W 22700710710	45-1551	45-1551-1	16-26	45-2612	45-2612-1	16-24	
				45-2125	45-2125-1	20-26	
MIL-W-22759/32/33/44/45/46	45-1987	45-1987-1	16-26	45-2133	45-2133-1	16-24	
	55-1987*	55-1987-1*	16-26	45-2118	45-2118-1	20-26	
	45-1654	45-1654-1	16-26	45-2132	45-2132-1	16-24	
MIL-W-22759/7/8	55-1500*	55-1500-1*	16-22	45-2114 N/A	45-2114-1 N/A	20-26 N/A	
	+		10-22			N/A	
MIL-W-22759/80/81/82/91/92	45-2542 45-2544	45-2542-1 45-2544-1	16-24	N/A 45-2693	N/A 45-2693-1	16-22	
	55-2693*	55-2693-1*	16-26	45-2692	45-2692-1	20-26	
MIL-W-22759/83/84/85/86/87/88/89/90	45-2541	45-2541-1	10-14	N/A	N/A	N/A	
	45-2543	45-2543-1	16-26	45-2685	45-2685-1	16-24	
	45-2618	45-2618-1	16-26	45-2799	45-2799-1	16-24	
MIL W 24640/10/22/22/24	55-2685*	55-2685-1*	16-26	NI/A	N/A	NI/A	
MIL-W-24640/19/22/23/24	45-1957	45-1957-1	14-22	N/A	N/A	N/A	
MIL-W-25038/3	55-2901*	55-2901-1*	16-22	N / 2	N1 / 2	NI/A	
MIL-W-5086 TYPE I MIL-W-5086 TYPE II	45-1192 45-1150	45-1192-1 45-1150-1	8-12 10-14	N/A	N/A	N/A N/A	
IVIIL-VV-JUOU I IFL II	45-1159 45-1302	45-1159-1 45-1302-1	10-14 16-22	N/A N/A	N/A N/A	N/A N/A	
MIL-W-5086/1/7	45-171	L-5211	16-26	45-634	LB-914	24-30	
MIL-W-81044/11/12/13	45-1611	45-1611-1 45-2500-1	10-14 10-14	N/A	N/A	N/A N/A	
	45-2500 45-1987	45-2500-1 45-1987-1	10-14 16-26	N/A 45-2133	N/A 45-2133-1	16-24	
	55-1987*	55-1987-1	16-26	45-2118	45-2118-1	20-26	
	45-178	L-5561	26-30	45-640	LB-920	24-30	

^{*}Note: 55-Series frames or replacement blades are not interchangeable with the 45-Series tools

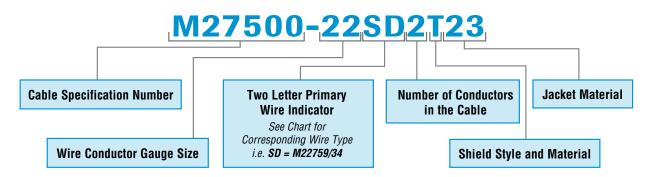
MIL-Spec Application Guide (continued)

	Custom Stripmaster®			Custom Stripmaster® Lite			
	Hand Tool w/ Blade	Replacement Blade Only	Wire Range AWG	Hand Tool w/ Blade	Replacement Blade Only	Wire Range AWG	
MIL-W-22759/34/35/41/42/43	45-1611	45-1611-1	10-14	N/A	N/A	N/A	
	45-2500	45-2500-1	10-14	N/A	N/A	N/A	
	45-1987	45-1987-1	16-26	45-2133	45-2133-1	16-24	
	55-1987*	55-1987-1	16-26	45-2118	45-2118-1	20-26	
	45-178	L-5561	26-30	45-640	LB-920	24-30	
MIL-W-81044/16/17	45-1611	45-1611-1	10-14	N/A	N/A	N/A	
	45-1610	45-1610-1	16-26	N/A	N/A	N/A	
				45-2112	45-2112-1	20-26	
				45-2131	45-2131-1	16-24	
MIL-W-81044/4/5/6	45-170	L-5210	10-14	45-632	LB-912	16-22	
				45-633	LB-913	20-26	
MIL-W-81044/8/9/10	45-173	L-5662	10-14	N/A	N/A	N/A	
	45-174	L-5563	16-26	45-635	LB-915	16-22	
	45-175	L-5564	26-30	45-637	LB-917	24-30	
	55-2901*	55-2901-1*	16-26	45-636	LB-916	20-26	
MIL-W-81381/1/2/6/7/8/9/10/17/21	45-1609	45-1609-1	10-14	N/A	N/A	N/A	
	45-1551	45-1551-1	16-26	45-2612	45-2612-1	16-24	
		_		45-2125	45-2125-1	20-26	
	45-178	L-5561	26-30	45-640	LB-920	24-30	
MIL-W-81381/11/12/13/14/22	45-1608	45-1608-1	10-14	N/A	N/A	N/A	
	45-1654	45-1654-1	16-26	45-2114	45-2114-1	20-26	
	45-178	L-5561	26-30	45-2132	45-2132-1	16-24	
				45-640	LB-920	24-30	
MIL-W-81381/17/21	45-1523	45-1523-1	16-26	45-2120	45-2120-1	20-26	
	45-1672	45-1672-1	16-26	45-2121	45-2121-1	16-24	
	45-1633	45-1633-1	16-26	N/A	N/A	N/A N/A	
NUL 144 04 004 /40 /40 /40	55-1633*	45-1633-1*	16-26	N/A	N/A		
MIL-W-81381/18/19/20	45-1609	45-1069-1	10-14	N/A	N/A	N/A	
	45-1672 45-1551	45-1672-1 45-1551-1	16-26 16-26	45-2612 45-2125	45-2612-1 45-2125-1	16-24 20-26	
MIL W 01201/0/6		L-5564		45-637	49-2125-1 LB-917		
MIL-W-81381/3/4	45-175		26-30		_	24-30	
MIL-W-85485/5/6/7/8	45-1925	45-1925-1	10-14	N/A	N/A	N/A	
	45-1924	45-1924-1	16-24	N/A	N/A	N/A	
MIL-W-85485/9/10	45-1610	45-1610	16-26	45-2131	45-2131-1	16-24	
MIL-W-85485/9/10/11/12	45-1611	45-1611-1	10-14	N/A	N/A	N/A	
PAN 6411 DP 002 TO 012	45-2801	45-1773-1	16-24	45-2126	45-2126-1	16-22	
				45-2127	45-2127-1	20-26	
PAN 6411 DP 020 & 030	45-2802	45-1774-1	12-14	N/A	N/A	N/A	
PAN 6420 YR 004 TO 006	55-2903*	55-2903-1*	16-26				
PAN 6429 BE 002 TO 006	45-171	L-5211	16-24	45-632	LB-912	16-22	
PAN 6588TW002	55-2775*	55-2775-1*	16-24				
Raychem 44A021X, 44/051X	45-176	L-5559	10-14	N/A	N/A	N/A	

^{*}Note: 55-Series frames or replacement blades are not interchangeable with the 45-Series tools

MIL-Spec Cable to MIL-Spec Primary Wire Cross Reference

Many manufacturers and wire harness projects designed for MIL-Spec work use cable. The most recognized cable standard is M27500. This chart will help identify the primary wires used for each type of cable. Once the primary wires are identified please refer to the MIL-Spec Reference Chart for the proper Custom Stripmaster® or Custrom Stripmaster® Lite Wire Strippers.



Symbol Sequence			Specification Sequence				
А	MIL-W-5086/1	NK	MIL-W-81381/21	MIL-W-5086/1	А	MIL-W-22759/43	SP
AA	MIL-W-5086/5	NL	MIL-W-81381/22	MIL-W-5086/2	В	MIL-W-22759/44	SR
AB	MIL-W-5086/6	Р	MIL-W-5086/4	MIL-W-5086/3	С	MIL-W-22759/45	SS
AD	MIL-W-5086/7	RA	MIL-W-22759/3	MIL-W-5086/4	Р	MIL-W-22759/46	ST
В	MIL-W-5086/2	RB	MIL-W-22759/4	MIL-W-5086/5	AA	MIL-W-22759/80	WB
С	MIL-W-5086/3	RC	MIL-W-22759/11	MIL-W-5086/6	AB	MIL-W-22759/81	WC
CA	MIL-W-22759/13	RE	MIL-W-22759/12	MIL-W-5086/7	AD	MIL-W-22759/82	WE
CB	MIL-W-22759/14	SA	MIL-W-22759/7	MIL-W-8777, MS25471	Н	MIL-W-22759/83	WF
CC	MIL-W-22759/15	SB	MIL-W-22759/32	MIL-W-8777, MS27110	F	MIL-W-22759/84	WG
Е	MIL-W-22759/2	SC	MIL-W-22759/33	MIL-W-22759/1	EA	MIL-W-22759/85	WH
EA	MIL-W-22759/1	SD	MIL-W-22759/34	MIL-W-22759/2	E	MIL-W-22759/86	WJ
F	MIL-W-8777, MS27110	SE	MIL-W-22759/35	MIL-W-22759/3	RA	MIL-W-22759/87	WK
Н	MIL-W-8777, MS25471	SM	MIL-W-22759/41	MIL-W-22759/4	RB	MIL-W-22759/88	WL
JA	MIL-W-25038/1	SN	MIL-W-22759/42	MIL-W-22759/5	VA	MIL-W-22759/89	WM
JB	MIL-W-22759/28	SP	MIL-W-22759/43	MIL-W-22759/6	WA	MIL-W-22759/90	WN
JC	MIL-W-22759/29	SR	MIL-W-22759/44	MIL-W-22759/7	SA	MIL-W-22759/91	WP
JD	MIL-W-22759/30	SS	MIL-W-22759/45	MIL-W-22759/8	TA	MIL-W-22759/92	WR
JE	MIL-W-22759/31	ST	MIL-W-22759/46	MIL-W-22759/9	LE	MIL-W-25038/1	JA
JF	MIL-W-25038/3	TA	MIL-W-22759/8	MIL-W-22759/10	LH	MIL-W-25038/3	JF
LE	MIL-W-22759/9	TE	MIL-W-22759/16	MIL-W-22759/11	RC	MIL-W-81044/5	MD
LH	MIL-W-22759/10	TF	MIL-W-22759/17	MIL-W-22759/12	RE	MIL-W-81044/6	ME
MD	MIL-W-81044/5	TG	MIL-W-22759/18	MIL-W-22759/13	CA	MIL-W-81044/7	MF
ME	MIL-W-81044/6	TH	MIL-W-22759/19	MIL-W-22759/14	CB	MIL-W-81044/8	MG
MF	MIL-W-81044/7	TK	MIL-W-22759/20	MIL-W-22759/15	CC	MIL-W-81044/9	MH
MG	MIL-W-81044/8	TL	MIL-W-22759/21	MIL-W-22759/16	TE	MIL-W-81044/10	MJ
MH	MIL-W-81044/9	TM	MIL-W-22759/22	MIL-W-22759/17	TF	MIL-W-81044/11	MK
MJ	MIL-W-81044/10	TN	MIL-W-22759/23	MIL-W-22759/18	TG	MIL-W-81044/12	ML
MK	MIL-W-81044/11	VA	MIL-W-22759/5	MIL-W-22759/19	TH	MIL-W-81044/13	MM
ML	MIL-W-81044/12	WA	MIL-W-22759/6	MIL-W-22759/20	TK	MIL-W-81381/7	MR
MM	MIL-W-81044/13	WB	MIL-W-22759/80	MIL-W-22759/21	TL	MIL-W-81381/8	MS
MR	MIL-W-81381/7	WC	MIL-W-22759/81	MIL-W-22759/22	TM	MIL-W-81381/9	MT
MS	MIL-W-81381/8	WE	MIL-W-22759/82	MIL-W-22759/23	TN	MIL-W-81381/10	MV

Note: Chart is for reference only.

MIL-Spec Cable to MIL-Spec Primary Wire Cross Reference (continued)

	Symbo			Specificat	ion Sequence		
MT	MIL-W-81381/9	WF	MIL-W-22759/83	MIL-W-22759/28	JB	MIL-W-81381/11	MW
MV	MIL-W-81381/10	WG	MIL-W-22759/84	MIL-W-22759/29	JC	MIL-W-81381/12	MY
MW	MIL-W-81381/11	WH	MIL-W-22759/85	MIL-W-22759/30	JD	MIL-W-81381/13	NA
MY	MIL-W-81381/12	WJ	MIL-W-22759/86	MIL-W-22759/31	JE	MIL-W-81381/14	NB
NA	MIL-W-81381/13	WK	MIL-W-22759/87	MIL-W-22759/32	SB	MIL-W-81381/17	NE
NB	MIL-W-81381/14	WL	MIL-W-22759/88	MIL-W-22759/33	SC	MIL-W-81381/18	NF
NE	MIL-W-81381/17	WM	MIL-W-22759/89	MIL-W-22759/34	SD	MIL-W-81381/19	NG
NF	MIL-W-81381/18	WN	MIL-W-22759/90	MIL-W-22759/35	SE	MIL-W-81381/20	NH
NG	MIL-W-81381/19	WP	MIL-W-22759/91	MIL-W-22759/41	SM	MIL-W-81381/21	NK
NH	MIL-W-81381/20	WR	MIL-W-22759/92	MIL-W-22759/42	SN	MIL-W-81381/22	NL

Note: Chart is for reference only.

Calibration Procedures

For Custom Stripmaster® and Custom Stripmaster® Lite Wire Strippers with Die-Type Blades



Step 1

Place the lower stationary blade half over the blade mounting studs.



Step 2

The blade dogleg should be attached first then depressed to seat itself. Slightly depress blade handle to allow the blade to be properly seated. Insert the dogleg of the upper movable blade into the locating slot of the side latch.



Step 3

Position the blade retaining plate over the mounting studs. Install split lock-washers and hex nuts onto the mounting studs. Do not tighten hex nuts at this time.




Step 4

First, position the lower blade half cutting surface in line with the lower gripper pad surface by slightly depressing the gripper handle.

Next, depress both handles just enough to allow the top and bottom blade surfaces to meet. (Exerting too much pressure on the handles could

force the bottom blade out of alignment.) Now tighten the hex nuts to a maximum torque value of 10 in. lbs.



Step 5

Visually check the upper and lower blade alignment by depressing the blade handle only until the blade surfaces make contact. Leaving the

gripper pads in the open position, look at the blade cutting holes and mating surface between holes. This is most effectively accomplished with a light source behind the stripper. Look for light in cracks between the cutting holes. If light can be seen in these areas, inspect the blades' mating surfaces for debris or imperfections. Clean the blades and check for light "leaks" again. If the blades have debris or imperfections, set-up was not correctly performed. In this case, repeat the set-up procedures.

Step 6

The final checking procedure to confirm proper blade set-up and calibration is to perform a series of strips on wire samples for which the blades were designed. In doing so, be sure the one-step stripping action is smooth with positive slug removal. During the stripping process check that the wire does not slip in the grippers and that the wire is not excessively bent by the gripper pads. Finally, closely inspect the stripped wire to be certain there are no nicks, scrapes or other defects in the conductor.

Should any of the above occur, repeat the blade set-up and calibration procedures. Also, be certain that the sample wire is indeed correctly matched with the cutting blades used. Refer to the blade reference charts on pages 20 through 22 for blade selection guidelines.

Optical Comparator

Some customers will have access to an optical comparator which can assist in determining proper blade alignment. In this case, light is used to project blade gap onto a screen. A template affixed to the screen verifies blade hole size and position. A fixture should be used for repeat comparisons. This fixture blocks the moveable blade into the stationary blade.

Caution: Never plug or mechanically gauge blade holes as this could result in damage to the blade.

With the cutting blades properly set-up and calibrated, the Custom Stripmaster® and Standard Stripmaster® Wire Strippers provide automatic, repeatable and superior quality wire stripping in a wide variety of production applications. Quality control and efficiency are assured.



PRECISION TOOL

www.idealind.com • 1-800-324-9571 Customer Service

Ergo-Elite Stripmaster® Wire Stripper

IDEAL has set the aviation industry's standard in hand-held, precision wire stripping for over 70 years. IDEAL is known for it's innovative one-step squeeze-action stripper and patented blade design.

The Ergo-Elite Stripmaster® Wire Stripper offers the latest light-weight, ergonomically engineered wire stripper for the aerospace industry. The tilted wire stripping head in this sleek 5 oz. design provides better leverage and clear view for wire positioning. The advanced jaw position ensures a quality strip on a wide range of wire gauges while eliminating potential scraping of the inner conductor and leaving a squared finish.



Advanced blade design has a built-in guiding system for loading the wire properly into position.



Ergo-Elite Stripmaster® Wire Stripper

- · Ergonomically engineered for superior comfort, balance and control
- Tool constructed of rigid polyurethane reinforced with carbon fiber providing excellent strength at 40% the weight of metal hand tools
- · Unmatched MIL-Spec precision blades with a patented, revolutionary design
- Tilted head assembly maintains a neutral wrist posture allowing an unobstructed view of wire positioning
- · One-step stripping action, grips, penetrates and removes wire insulation with unmatched precision in one effortless squeeze

Call IDEAL to coordinate your Ergo-Elite Stripmaster® blade tool configuration to meet your specific application needs at 800-324-9571.

Accessories

Description	Cat. No.
Ergo-Elite Stripmaster® Frame Only, less blades	LB-4617
Ergo-Elite Stripmaster® Frame w/grit pad, less blades	LB-4618
Ergo-Elite Stripmaster® Frame w/parallel pad, less blades	LB-4619
Gripper Set, Ergo-Elite Stripmaster®, Grit	LB-4620
Gripper Set, Ergo-Elite Stripmaster®, Parallel	LB-4621
Ergo-Elite Stripmaster® Wire Stop	LB-1904
Blade Cover, Purple	IA-5170
Blade Cover, Red	IA-5171
Blade Cover, Blue	IA-5173

Blade Ordering Information

Description	Cat. No.
Blade Cover, Purple	IA-5170
Blade Cover, Red	IA-5171
Blade Cover, Blue	IA-5173

MIL-Spec Reference Chart

Wire Specification	Cat. No. Complete Assy.	Cat. No. Blade Only	Wire Range AWG	Wire Specification	Cat. No. Complete Assy.	Cat. No. Blade Only	Wire Range AWG
MIL-W-16878/4	55-5560	55-5560-1	16 – 26	ASN-E0261-CF EN2266	55-1773	55-1773-1	16 – 26
AEP System 2112	55-2903	55-2903-1	16 – 24	ASN-E0262-DK	55-1773	55-1773-1	16 – 26
MIL-W-22759/7/8	55-1500	55-1500-1	16 – 22	BMS 13-31	55-1500	55-1500-1	16 – 22
MIL-W-22759/11/12	55-5560	55-5560-1	16 – 26	BMS 13-52	55-2934	55-2934-1	22 – 26
MIL-W-22759/32-46/16/17	55-1987	55-1987-1	16 – 26	BMS 13-48 (10, 8, 6 MIL)	55-1987	55-1987-1	16 – 26
Mil-W-22759/81/82/91/92	55-2693	55-2693-1	16 – 26	BMS 1358	55-2904	55-2904-1	16 – 22
MIL-W-22759/83 thru /90	55-2685	55-2685-1	16 – 26	BMS 1360 type 1-6, 17, 18,	55-2543	55-2543-1	16 – 24
MIL-W-25038/3	55-2902	55-2902-1	16 – 22	BMS 1360 types 7 thru 12	55-2564	55-2564-1	16 – 24
MIL-W-81044/9/10	55-2901	55-2901-1	16 – 24	BMS 13-78	55-2933	55-2933-1	16 – 22
MIL-W-81044/11/12/13	55-1987	55-1987-1	16 – 26	"DL" ASNE EO 437	55-2905	55-2905-1	16 – 22
5 Mil Kapton	55-1633	55-1633-1	16 – 26	PAN 6588TW002	55-2775	55-2775-1	1.2 – 0.2
ASN-E0260-BF	55-1773	55-1773-1	16 – 26	JN 1007 CH	55-2775	55-2775-1	0.2 - 0.12

Tolerances: ± .0008 blade to blade / ±.0009 Cutter Dia; Counter-bore Dia.: ± .0010.



Heat Elite Heat Guns

IDEAL Heat Guns employ highly useful technical features for limitless application. Three different heat guns allow users to fit capabilities to their own needs. The Heat Elite has a two step on/off temperature and airflow control switch for general applications. For more specific temperature control, the HEAT ELITE PRO™ features a stepless temperature adjustment dial. And for the greatest level of control, the Heat Elite Plus employs an intelligent LCD digital terminal with seven preset application functions.

- · Three guns with different levels of adjustability
- Designed for a variety of applications including shrinkable tubing
- · Ergonomic design comfortably distributes weight
- Double-insulated power cord
- Comfortable non-slip handle for easy of use
- Adjustable temperature ranges as high as 1200°F
- All heat guns are 120V and have CFM rating of 8.8 to 14



Heat Elite Heat Gun Kit

- Temperature range: 660°-930°F (300°-500°)
- · Two step switch for heat and air flow adjustments

Description

Heat Elite Heat Gun Kit includes: Heat Gun (1200 Watts) 46-202, Small Deflector 46-941 and Wide-Slot Adapter 46-654

Cat. No.

46-202

HEAT ELITE PRO™ Heat Gun Kit

- Temperature range: 180°-1020°F (80°-550°)
- · LCD display with memory functions
- · Temperature and airflow adjustments
- · Stand-by mode to minimize the energy consumption
- · Ceramic heating element ensures long-term coil performance



HEAT ELITE PRO™ Heat Gun Kit includes: Heat Gun (1400 Watts) 46-203, Small Deflector 46-941, Reduction Adapter 46-950 and Wide Slot Adapter 46-954

Cat. No.

46-203

Heat Elite Plus LCD Heat Gun Kit

- Temperature range: 180°-1200°F (80°-650°)
- · Two-step switch for heat and air flow adjustments
- · Infinite temperature adjustment



Cat. No.

46-204

Description

Heat Elite Plus LCD Heat Gun Kit includes: Heat Gun (1500 Watts) 46-204, Small Deflector 46-941, Welding Adapter 46-952, Solder Reflector Adapter 46-953, Overlap Adapter 46-955 and Pressure Roller 46-956



















46-951 46-954 46-956 46-953 46-955

Description	For Use With:	Cat. No.
Small Deflector, 1-1/4 in. diameter	46-202, 46-203, 46-204	46-941
Reduction Adapter	46-203, 46-204	46-950
Glass Protection Adapter	46-202, 46-203, 46-204	46-951
Welding Adapter	46-203, 46-204	46-952
Solder Reflector Adapter	46-204	46-953
Wide-Slot Adapter	46-202, 46-203, 46-204	46-954
Overlap Adapter	46-203, 46-204	46-955
Pressure Roller	46-204	46-956





PRECISION TOOL

www.idealind.com • 1-800-324-9571 Customer Service

Cable Lacing Fastener

Cable Lacing Fasteners are used as secondary supports for cable and wire bundling. They were developed to replace cable ties and hand tied lace, providing ease of installation similar to a cable tie with preferred properties of the lace.

- Small, rounded fastener head reduces damage to wire bundles and surrounding components
- Installs faster and easier than hand tying lace reducing labor costs
- Laces constructed of Nomex® for excellent chemical and temperature resistance as well as low abrasion to wire bundles
- In weight critical applications, compare to cable ties, Cable Lacing Fasteners weight less and contribute more to overall fuel efficiency
- Cable Lacing Fasteners can be single, double or triple wrapped around wire bundles for increased tensile strength

Nomex[®] is a registered trademark of E.I. du Pont de Nemours and Co.







Cable Lacing Fasteners can be single, double or triple wrapped around wire bundles for increased tensile strength









Cable Lacing Fastener

Specifications Fastener Physical Dimensions (nominal) Length (A) 0.276 in. (7.01mm) Width (B) 0.230 in. (5.84mm) Height (C) 0.175 in. (4.44mm) Weight 0.0095 oz. (.0269g) Overall Length 6 - 44 in. (152-1118mm) Construction Fastener Head Ultra high temperature thermoplastic, UV resistant black Lace NOMEX® White **Environmental** Operating Temperature -55° to 150°C (-67°F to 302°F) Chemical Resistance Hydraulic fluid, turbine fuel, lubricating oil Standards & Specifications Lace meets MIL SPEC A-A52084 Size 2 Finish C; Cable Lacing Fastener compliant with MIL SPEC: Pending; Must be installed using IDEAL Installation Tool

Ordering Information

IDEAL Cable Lacing Fastener Sizes		Part No. *	Wire Bundle Size	Cable Lacing Fasteners per bag	Cabling Lacing Fasteners
in.	mm		3126	hei nay	per carton
6	152	M4-1-06-*	< 1 in.	500	10,000 (20 bags/carton)
10	254	M4-1-10-*	≤1 in.	500	10,000 (20 bags/carton)
18	457	M4-1-18-*	≤2 in.	500	5,000 (10 bags/carton)
24	610	M4-1-24-*	≤ 3 in.	500	5,000 (10 bags/carton)
44	1118	M4-1-44-*	≤ 4 in.	250	2,500 (10 bags/carton)
Tool		TBD	Cable Lacing Fastener Tool		

^{*}B = Bag; C = Carlon 6 in. Cable Lacing Fastener used for single wrap bundles up to 1 in. (25.4mm); 10 in. Cable Lacing Fastener used for double wrap bundles up to 1 in. (25.4mm)

Cable Ties vs. IDEAL Cable Lacing Fastener

	Nylo	Nylon® Cable Ties		e Lacing Fa	stener
Bundle Diameter in. (mm)	Length in. (mm)	Tensile Strength lbf. (Newtons)	Length in. (mm)	No. of IDEAL Fastener Wraps	Tensile Strength Ibf. (Newtons)
< 1 (< 25.4)	4 (102)	18 (80)	6 (152)	1	39 (173)
1 (25.4)	5 (200)	30 (133)	6 (152)	1	39 (173)
1 (25.4)	7 (200)	50 (222)	10 (254)	2	98 (435)
1.5 (38.1)	7 (200)	50 (222)	18 (457)	2	98 (435)
2 (50.8)	11 (282)	50 (222)	18 (457)	2	98 (435)
2.5 (63.5)	11 (282)	50 (222)	24 (610)	2	98 (435)
3 (76.2)	11 (282)	50 (222)	24 (610)	2	98 (435)
3.5 (88.9)	14 (366)	120 (534)	44 (1118)	3	164 (729)
4 (101.6)	14 (366)	120 (534)	44 (1118)	3	164 (729)

Weight Comparison - Cable Ties vs. IDEAL Cable Lacing Fastener

	Brand						
Spec. Description	Leading Ny	lon® Cable Tie Mi	Spec Brand	IDEAL	IDEAL Cable Lacing Fastener		
Cp30. 20301p1011	4 in. (102mm) 18 lbf. (80N)	7 in. (200mm) 50 lbf. (222N)	14 in. (368mm) 120 lbf. (534N)	Single Wrap 39 lbf.	Double Wrap 98 lbf.	Triple Wrap 164 lbf.	
0.5 in. Diameter Bundle – Avg. Installed Weight	0.16g	0.50g		0.19g	0.22g		
0.5 in. Diameter Bundle – Weight Comparison				15%	-57%		
1 in. Diameter Bundle – Avg. Installed Weight		0.72g			0.26g		
1 in. Diameter Bundle – Weight Comparison					-63%		
1-1/2 in. Diameter Bundle – Avg. Installed Weight		0.95g	1.90g		0.31g	0.39g	
1-1/2 in. Diameter Bundle — Weight Comparison					-67%	-79%	



T®-Cutter Lite Wire Cutter

- · Knife-type blade provides a shear-type cut
- Lightweight, compact design with cushioned ESD grip
- · Perfect for copper and aluminum wire

Description	Cat. No.
T®-Cutter lite Wire Cutter	45-260

Data T®-Cutters

- · Cuts round communication cable and maintains cable geometry for better cable performance
- Blade cutting capabilities suitable for soft cable (not ACSR)
- · Steel reinforced center conductors can be trimmed with bolt cutting holes
- · Cushioned comfort grip handles
- · Locking latch keeps tool closed in pouch

Description	Cat. No.
Data T®-Cutter	45-074

Reflex[™] Premium T®-Stripper Wire Strippers

- · Ergonomic design for maximum comfort
- · Curved handles reduce wrist fatigue
- · Sleeves that extend to stripping head to cushion thumb and fingers
- · Textured, no-slip sleeves provide a sure, easy grip

Description	Cat. No.
Reflex™ Premium T®-Stripper Wire Strippers	45-074

T®-Cutter Wire Cutter

- · Hardened steel, sheer-type blades
- Spring-loaded automatic opening
- · Convenient plier nose for extra gripping strength
- · Corrosion-resistant, black oxide finish
- · Locking tab keeps spring in place

Description	Cat. No.
T®-Cutter Wire Cutter	45-074

Round Cable Slitting & Ringer Tool

- · Cuts around cable jacket as well as slits the length of jacket for easy removal
- Use with single or multiple conductor cable up to 1.75 in. O.D.
- Blade adjusts for jacket thicknesses up to .125 in.
- · Spare blade in handle base

Description	Replacement Blade*	Cat. No.
Round Cable Slitting and Ringing Tool	LB-1748	45-144











Ringer Adjustable Blade Strippers

- · Four models cover cable diameters up to 9/16 in.
- All models include two adjustable depth blades and one adjustable slitting blade
- Common uses are for fiber jackets, mini-coax prep, twisted pair cables and other specialty copper ables where standard stripping products are not available
- · Replacement blades available for all models



^{*}A set of blades consists of three straight blades and one round blade.

Slim Electronics


- Designed for maximum handling comfort when working in tight areas
- · Tough, chrome vanadium steel shank
- · Phosphate tip for longer wear life
- Color-coded cap for easy identification



Description	Blade Length	Handle Length	Overall Length	Cat. No.
Cabinet, 3/32 in.	2-1/2 in.	3-9/16 in.	6-1/16 in.	36-240
Cabinet, 3/32 in.	3 in.	3-9/16 in.	6-9/16 in.	36-241
Cabinet, 1/8 in.	4 in.	3-9/16 in.	7-9/16 in.	36-242
Cabinet, 1/8 in.	6 in.	3-9/16 in.	9-9/16 in.	36-243
Cabinet, 5/32 in.	4 in.	3-9/16 in.	7-9/16 in.	36-244
Cabinet, 5/32 in.	6 in.	3-9/16 in.	9-9/16 in.	36-245
Phillips, #0	2-1/2 in.	3-9/16 in.	6-1/16 in.	36-246
7-Piece Set includes one each of 36-240 thru 36-246				36-248
4-Piece Set includes one each of 36-240, -241, -242, & -246				36-249

MiniLite-Strip™ Optical Fiber Stripper

- Small strip notch engineered and precision-ground to strip 900 micron or 250 micron buffer coatings from 125 micron fiber
- · Larger round strip notch machined to remove the 3mm outer jacket
- · Strip notches pre-set and locked, no field adjustment necessary







FREE Application Engineering Service

Whatever your particular wire or cable preparation challenge, we're ready to assist you with practical solutions. Simply send us at least five feet of your wire or cable and complete the questionnaire below. Copy this form and mail to:

IDEAL INDUSTRIES, INC. Precision Tool Labe Attn: Wire Stripping Application Analysis 1101 Park Avenue Sycamore, IL 60178

We'll quickly recommend a practical stripping or cutting solution designed to meet your needs. Remember, this is a free service that we're eager to provide whenever you need it.

For immediate assistance, call our Industrial Support Line at 800-324-9571 or e-mail industrial@idealindustries.com.

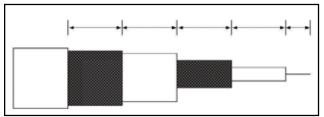
Wire Stripping Recommendations

Completion of this information is a request for recommended tools or equipment only and does not place the individual or the company inquiring under any obligation to purchase. This is a free service of IDEAL INDUSTRIES, INC., Sycamore, Illinois.

Please enclose at least **five feet of your wire or cable** and answer the following questions to expedite a reply for your particular application.

- 1. Method Preference:
 - A. Hand Type
 - **B. Production Strippers**
 - 1. 45-930 STP Stripping System
 - 2. 45-950 Stripmaster® Model 950 Wire Stripper
- 2. Stripping Tolerance:
 - A. Precision
 - **B. Non-Precision**
- 3. Present Method:
- 4. Type of Insulation:

3. Present Method:



5. Remarks:

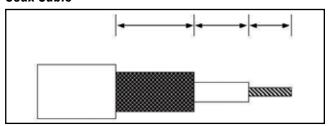
Customer Information

Please enclose business card or complete the following:

Name		
Title		
Company		
Street		
City	State	Zip
Phone	Fax	
E-mail		

- 5. Wire Gauge:
- 6. MIL-Spec:
- 7. Number of Strips per Day:

Coax Cable





IDEAL INDUSTRIES, INC. 1375 Park Ave., Sycamore, IL 60178, USA / 815-895-5181 • 800-435-0705 in USA

International offices: Australia • Brazil • Canada • China • Germany • Mexico • UK

For complete sales office contact information, visit us at: www.idealind.com







Form No. P-086 U.S. Precision Wire Processing Catalog ©2015 IDEAL INDUSTRIES, INC.

