

3.2x1.6mm SMD CHIP LED LAMP

Part Number: KPTR-3216QBC-D Blue



ATTENTION OBSERVE PRECAUTIONS FOR HANDLING **ELECTROSTATIC** DISCHARGE SENSITIVE **DEVICES**

Features

- 3.2mmx1.6mm SMT LED,1.05mm thickness.
- Low power consumption.
- Wide viewing angle.
- Ideal for backlight and indicator.
- Vavrious colors and lens types available.
- Package: 2000pcs / reel.
- Moisture sensitivity level : level 3.
- RoHS compliant.

Description

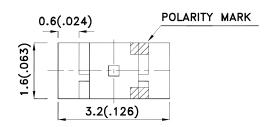
The Blue source color devices are made with InGaN Light Emitting Diode.

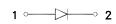
Static electricity and surge damage the LEDS.

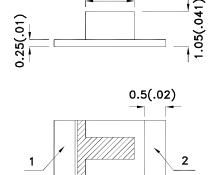
It is recommended to use a wrist band or anti-electrostatic glove when handling the LEDs.

All devices, equipment and machinery must be electrically grounded.

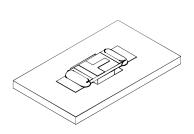
Package Dimensions







1.4(.055)



SPEC NO: DSAA8680

APPROVED: WYNEC

- 1. All dimensions are in millimeters (inches).
- 2. Tolerance is $\pm 0.2(0.008")$ unless otherwise noted.
- The specifications, characteristics and technical data described in the datasheet are subject to change without prior notice.
 The device has a single mounting surface. The device must be mounted according to the specifications.

REV NO: V.10A

CHECKED: Allen Liu

PAGE: 1 OF 5 **DATE: NOV/06/2011** DRAWN: Y.H.Wu ERP: 1203002394

Selection Guide

Part No.	Dice	Lens Type	lv (mcd) [2] @ 20mA		Viewing Angle [1]
		2.	Min.	Тур.	201/2
KPTR-3216QBC-D	Blue (InGaN)	Water Clear	40	100	120°

- 1. 01/2 is the angle from optical centerline where the luminous intensity is 1/2 of the optical peak value.
 2. Luminous intensity/ luminous Flux: +/-15%.
 3. Luminous intensity value is traceable to the CIE127-2007 compliant national standards.

Electrical / Optical Characteristics at TA=25°C

Symbol	Parameter	Device	Ту	γp.	Max.	Units	Test Conditions
λpeak	Peak Wavelength	Blue	468	*460		nm	IF=20mA
λD [1]	Dominant Wavelength	Blue	470	*465		nm	IF=20mA
Δλ1/2	Spectral Line Half-width	Blue	25			nm	IF=20mA
С	Capacitance	Blue	100			pF	VF=0V;f=1MHz
VF [2]	Forward Voltage	Blue	3.	.3	4	V	IF=20mA
lr	Reverse Current	Blue			50	uA	V _R =5V

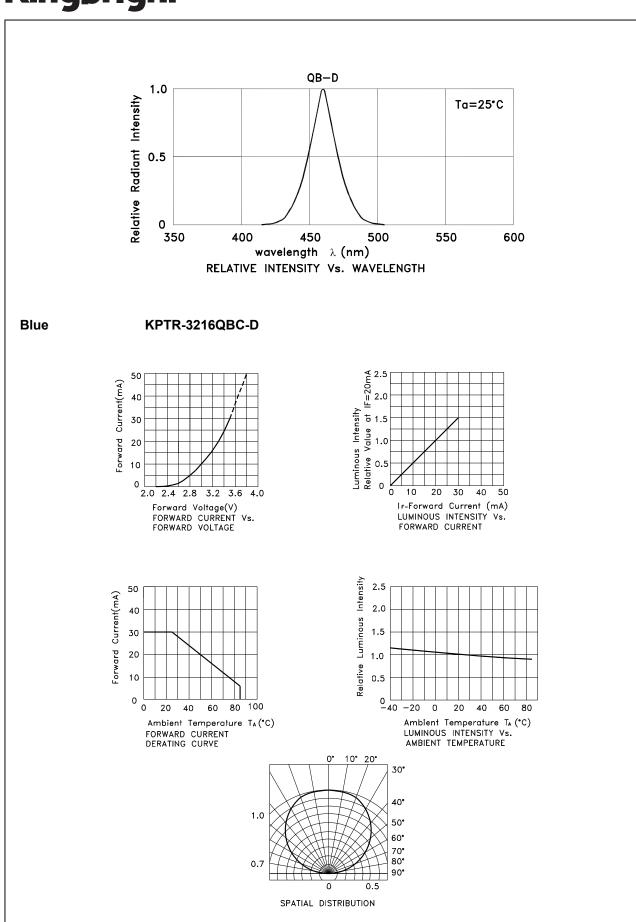
Absolute Maximum Ratings at TA=25°C

Absolute maximum rutings at 1A 20 0					
Parameter	Blue	Units			
Power dissipation	120	mW			
DC Forward Current	30	mA			
Peak Forward Current [1]	150	mA			
Reverse Voltage	5	V			
Operating Temperature	-40°C To +85°C				
Storage Temperature	-40°C To +85°C				

1. 1/10 Duty Cycle, 0.1ms Pulse Width.

SPEC NO: DSAA8680 **REV NO: V.10A** DATE: NOV/06/2011 PAGE: 2 OF 5 APPROVED: WYNEC **CHECKED: Allen Liu** DRAWN: Y.H.Wu ERP: 1203002394

Notes:
1.Wavelength: +/-1nm.
2.Forward Voltage: +/-0.1V.
*Wavelength value is traceable to the CIE127-2007 compliant national standards.



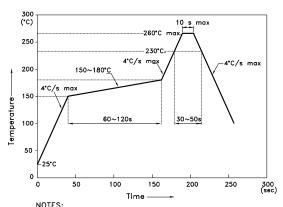
 SPEC NO: DSAA8680
 REV NO: V.10A
 DATE: NOV/06/2011
 PAGE: 3 OF 5

 APPROVED: WYNEC
 CHECKED: Allen Liu
 DRAWN: Y.H.Wu
 ERP: 1203002394

KPTR-3216QBC-D

Reflow soldering is recommended and the soldering profile is shown below. Other soldering methods are not recommended as they might cause damage to the product.

Reflow Soldering Profile For Lead-free SMT Process.



- NOTES:

 1.We recommend the reflow temperature 245°C(+/-5°C). The maximum soldering temperature should be limited to 260°C.

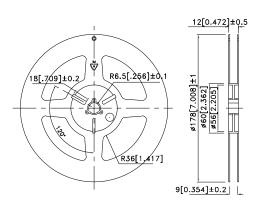
 2.Don't cause stress to the epoxy resin while it is exposed to high temperature.
- to high temperature.

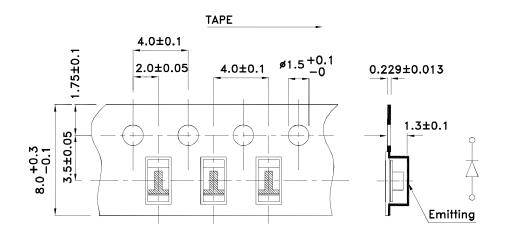
 3.Number of reflow process shall be 2 times or less.

Recommended Soldering Pattern (Units: mm; Tolerance: ± 0.1)

Tape Dimensions (Units : mm)

Reel Dimension



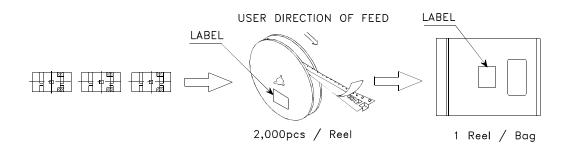


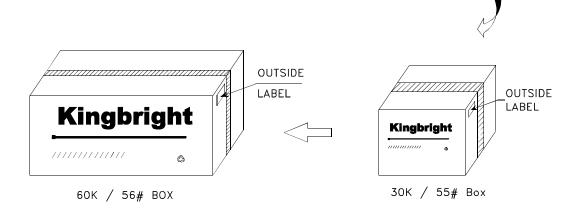
 SPEC NO: DSAA8680
 REV NO: V.10A
 DATE: NOV/06/2011
 PAGE: 4 OF 5

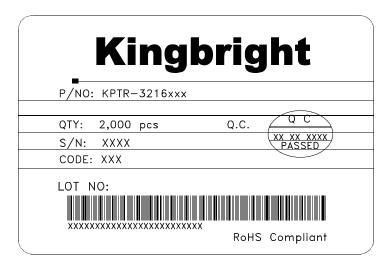
 APPROVED: WYNEC
 CHECKED: Allen Liu
 DRAWN: Y.H.Wu
 ERP: 1203002394

PACKING & LABEL SPECIFICATIONS

KPTR-3216QBC-D







SPEC NO: DSAA8680 APPROVED: WYNEC REV NO: V.10A CHECKED: Allen Liu DATE: NOV/06/2011 DRAWN: Y.H.Wu PAGE: 5 OF 5 ERP: 1203002394