

### 1.0X0.5mm SMD CHIP LED LAMP

Part Number: KPHHS-1005QBC-D-V Blue



**ATTENTION** OBSERVE PRECAUTIONS FOR HANDLING **ELECTROSTATIC** DISCHARGE SENSITIVE **DEVICES** 

### **Features**

- 1.0mmX0.5mm SMT LED, 0.5mm thickness.
- Low power consumption.
- Wide viewing angle.
- Ideal for backlight and indicator.
- Various colors and lens types available.
- Package: 2000pcs / reel .
- Moisture sensitivity level : level 3.
- RoHS compliant.

### Description

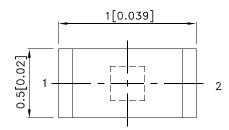
The Blue source color devices are made with InGaN Light Emitting Diode.

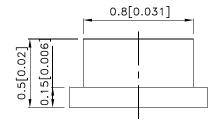
Static electricity and surge damage the LEDS.

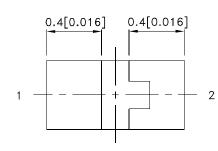
It is recommended to use a wrist band or anti-electrostatic glove when handling the LEDs.

All devices, equipment and machinery must be electrically grounded.

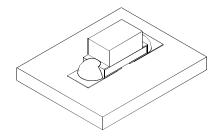
### **Package Dimensions**











- 1. All dimensions are in millimeters (inches).
- 2. Tolerance is  $\pm 0.1 (0.004")$  unless otherwise noted.
- The specifications, characteristics and technical data described in the datasheet are subject to change without prior notice.
   The device has a single mounting surface. The device must be mounted according to the specifications.

SPEC NO: DSAI7742 **REV NO: V.5A DATE: NOV/10/2011** PAGE: 1 OF 5 APPROVED: WYNEC **CHECKED: Allen Liu** ERP: 1203008565 DRAWN: D.M.Su

### **Selection Guide**

Part No.	Dice	Lens Type	lv (mcd) [2] @ 20mA		Viewing Angle [1]
			Min.	Тур.	201/2
KPHHS-1005QBC-D-V	Blue (InGaN)	Water Clear	60	100	- 120°
		Water Clear	*40	*60	

### Notes:

- 1. 01/2 is the angle from optical centerline where the luminous intensity is 1/2 of the optical peak value.
  2. Luminous intensity/ luminous Flux: +/-15%.

  \* Luminous intensity value is traceable to the CIE127-2007 compliant national standards.

### Electrical / Optical Characteristics at TA=25°C

Symbol	Parameter	Device	Тур.		Тур.		Max.	Units	Test Conditions
λpeak	Peak Wavelength	Blue	468	*460		nm	IF=20mA		
λD [1]	Dominant Wavelength	Blue	470	*465		nm	IF=20mA		
Δλ1/2	Spectral Line Half-width	Blue	25			nm	IF=20mA		
С	Capacitance	Blue	100			pF	VF=0V;f=1MHz		
VF [2]	Forward Voltage	Blue	3.3		4	V	IF=20mA		
lr	Reverse Current	Blue			50	uA	VR = 5V		

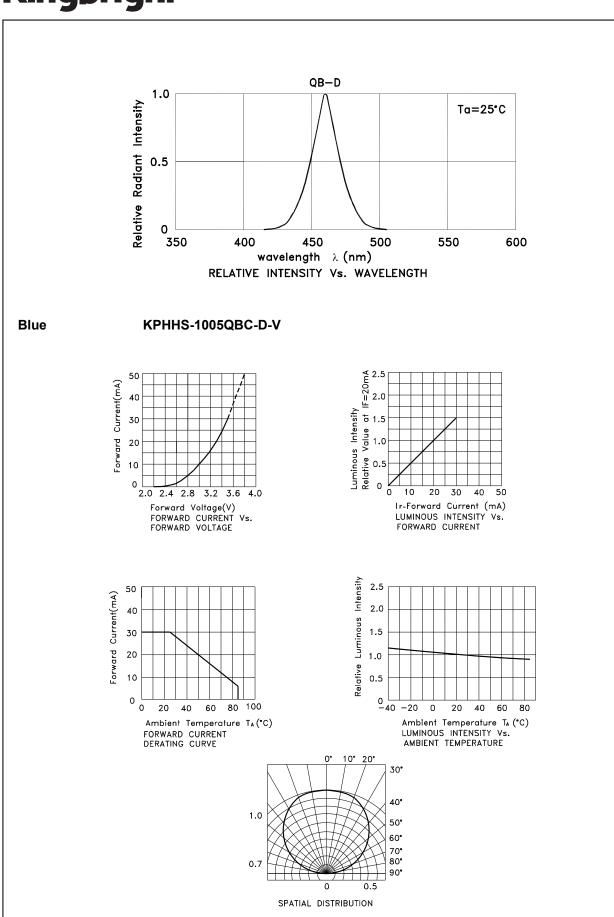
### Absolute Maximum Ratings at TA=25°C

Parameter	Blue	Units		
Power dissipation	120	mW		
DC Forward Current	30	mA		
Peak Forward Current [1]	150	mA		
Reverse Voltage	5	V		
Operating Temperature	-40°C To +85°C			
Storage Temperature	-40°C To +85°C			

1. 1/10 Duty Cycle, 0.1ms Pulse Width.

SPEC NO: DSAI7742 **REV NO: V.5A DATE: NOV/10/2011** PAGE: 2 OF 5 APPROVED: WYNEC **CHECKED: Allen Liu** DRAWN: D.M.Su ERP: 1203008565

NWavelength: +/-1nm.
 Forward Voltage: +/-0.1V.
 \*Wavelength value is traceable to the CIE127-2007 compliant national standards.



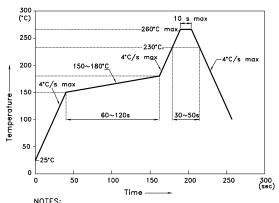
 SPEC NO: DSAI7742
 REV NO: V.5A
 DATE: NOV/10/2011
 PAGE: 3 OF 5

 APPROVED: WYNEC
 CHECKED: Allen Liu
 DRAWN: D.M.Su
 ERP: 1203008565

### KPHHS-1005QBC-D-V

Reflow soldering is recommended and the soldering profile is shown below. Other soldering methods are not recommended as they might cause damage to the product.

Reflow Soldering Profile For Lead-free SMT Process.



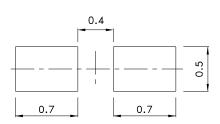
- NOTES:

  1.We recommend the reflow temperature 245°C(+/-5°C). The maximum soldering temperature should be limited to 260°C.

  2.Don't cause stress to the epoxy resin while it is exposed to high temperature.
- to high temperature.

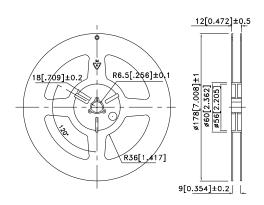
  3.Number of reflow process shall be 2 times or less.

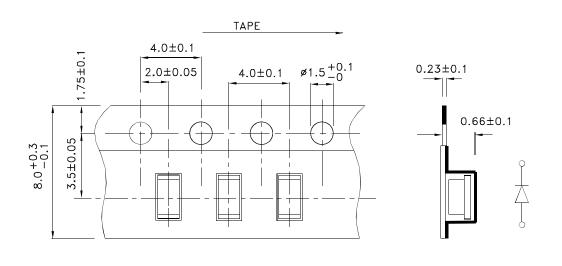
### Recommended Soldering Pattern (Units: mm; Tolerance: ± 0.1)



## Tape Dimensions (Units : mm)

### **Reel Dimension**



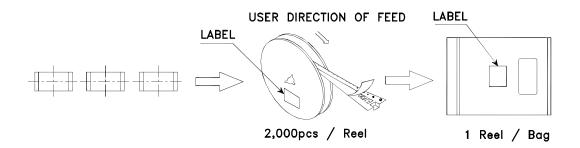


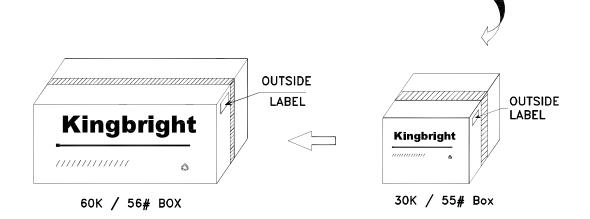
 SPEC NO: DSAI7742
 REV NO: V.5A
 DATE: NOV/10/2011
 PAGE: 4 OF 5

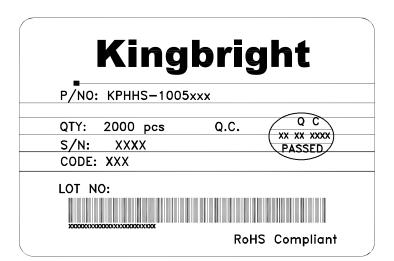
 APPROVED: WYNEC
 CHECKED: Allen Liu
 DRAWN: D.M.Su
 ERP: 1203008565

### **PACKING & LABEL SPECIFICATIONS**

### KPHHS-1005QBC-D-V







SPEC NO: DSAI7742 APPROVED: WYNEC **REV NO: V.5A CHECKED: Allen Liu**  **DATE: NOV/10/2011** DRAWN: D.M.Su

PAGE: 5 OF 5 ERP: 1203008565