

## 2.1x0.6mm RIGHT ANGLE SURFACE LED **LAMP**

Part Number: KPA-2106SECK

Super Bright Orange

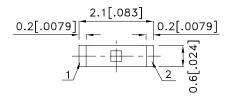
### **Features**

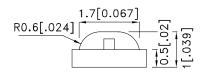
- 2.1mmX0.6mm right angle SMT LED, 1.0mm thickness.
- Low power consumption.
- Wide viewing angle.
- Ideal for backlight and indicator.
- Various colors and lens types available.
- Package: 2000pcs / reel.
- Moisture sensitivity level : level 3.
- RoHS compliant.

## Description

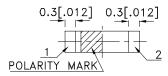
The Super Bright Orange device is made with AlGaInP (on GaAs substrate) light emitting diode chip.

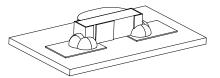
# **Package Dimensions**











SPEC NO: DSAA4770

APPROVED: WYNEC

- 1. All dimensions are in millimeters (inches).
- 2.Tolerance is ±0.1(0.004") unless otherwise noted.
- 3.The specifications, characteristics and technical data described in the datasheet are subject to change without prior notice.
  4. The device has a single mounting surface. The device must be mounted according to the specifications

DATE: NOV/29/2011

**REV NO: V.15A CHECKED: Allen Liu** DRAWN: C.H.Han



PAGE: 1 OF 5

ERP: 1203000518

## **Selection Guide**

Part No.	rt No. Dice Lens Type	lv (mcd) [2] @ 20mA		Viewing Angle [1]	
			Min.	Тур.	201/2
KPA-2106SECK	Compan Bright Organia (AlCala B)	Matau Class	110	250	120°
	Super Bright Orange (AlGalnP)	Water Clear	*80	*180	

### Notes:

- 1.  $\theta$ 1/2 is the angle from optical centerline where the luminous intensity is 1/2 of the optical peak value.

# Electrical / Optical Characteristics at TA=25°C

Symbol	Parameter	Device	Тур.	Max.	Units	Test Conditions
λpeak	Peak Wavelength	Super Bright Orange	610		nm	IF=20mA
λD [1]	Dominant Wavelength	Super Bright Orange	601		nm	I=20mA
Δλ1/2	Spectral Line Half-width	Super Bright Orange	29		nm	IF=20mA
С	Capacitance	Super Bright Orange	15		pF	VF=0V;f=1MHz
VF [2]	Forward Voltage	Super Bright Orange	2.1	2.5	V	IF=20mA
lR	Reverse Current	Super Bright Orange		10	uA	V <sub>R</sub> =5V

### Notes:

- 1.Wavelength: +/-1nm. 2. Forward Voltage: +/-0.1V.
- 3. Wavelength value is traceable to the CIE127-2007 compliant national standards.

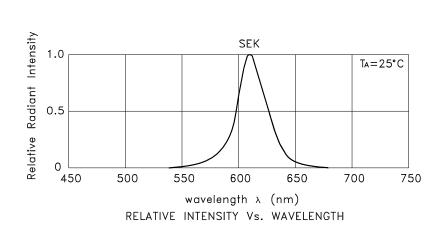
### Absolute Maximum Ratings at TA=25°C

Parameter Super Bright Orange Units					
Parameter	Super Bright Orange				
Power dissipation	75	mW			
DC Forward Current	30	mA			
Peak Forward Current [1]	195	mA			
Reverse Voltage	5	V			
Operating Temperature	-40°C To +85°C				
Storage Temperature	-40°C To +85°C				

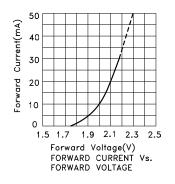
Note: 1. 1/10 Duty Cycle, 0.1ms Pulse Width.

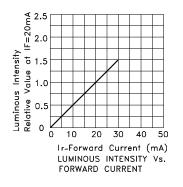
SPEC NO: DSAA4770 **REV NO: V.15A DATE: NOV/29/2011** PAGE: 2 OF 5 APPROVED: WYNEC **CHECKED: Allen Liu** DRAWN: C.H.Han ERP: 1203000518

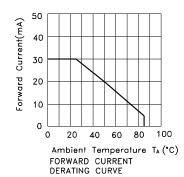
<sup>2.</sup> Luminous intensity/ luminous Flux: +/-15%.
\*Luminous intensity value is traceable to the CIE127-2007 compliant national standards.

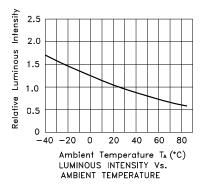


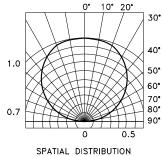
Super Bright Orange KPA-2106SECK











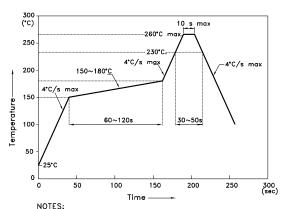
 SPEC NO: DSAA4770
 REV NO: V.15A
 DATE: NOV/29/2011
 PAGE: 3 OF 5

 APPROVED: WYNEC
 CHECKED: Allen Liu
 DRAWN: C.H.Han
 ERP: 1203000518

### KPA-2106SECK

Reflow soldering is recommended and the soldering profile is shown below. Other soldering methods are not recommended as they might cause damage to the product.

Reflow Soldering Profile For Lead-free SMT Process.



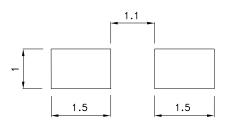
- NOTES:

  1.We recommend the reflow temperature 245°C(+/-5°C). The maximum soldering temperature should be limited to 260°C.

  2.Don't cause stress to the epoxy resin while it is exposed to high temperature.

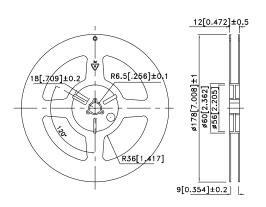
  3.Number of reflow process shall be 2 times or less.

# **Recommended Soldering Pattern** (Units: mm; Tolerance: ± 0.1)



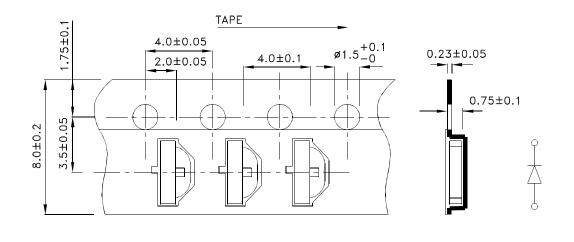
# **Tape Dimensions** (Units: mm)

# **Reel Dimension**



PAGE: 4 OF 5

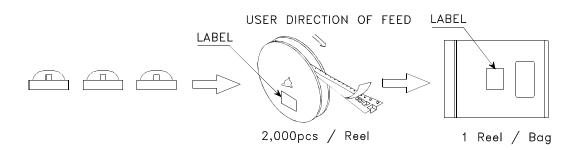
ERP: 1203000518

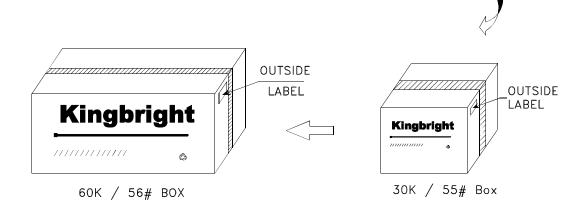


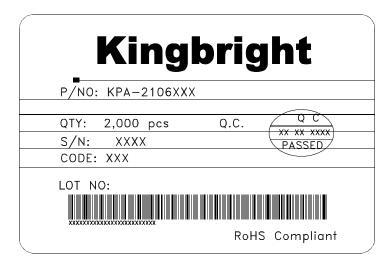
SPEC NO: DSAA4770 **REV NO: V.15A** DATE: NOV/29/2011 APPROVED: WYNEC **CHECKED: Allen Liu** DRAWN: C.H.Han

**PACKING & LABEL SPECIFICATIONS** 

## KPA-2106SECK







SPEC NO: DSAA4770 APPROVED: WYNEC

**REV NO: V.15A CHECKED: Allen Liu**  DATE: NOV/29/2011 DRAWN: C.H.Han

PAGE: 5 OF 5 ERP: 1203000518