

SOT-23 SURFACE MOUNT LED LAMP

Part Number: KM-23SGD Super Bright Green

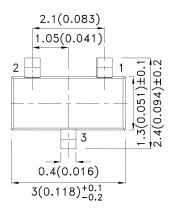
Features

- SOT-23 package surface mount LED lamp.
- Low power consumption.
- Long life solid state reliability.
- Package: 2000pcs / reel.
- Moisture sensitivity level : level 3.
- RoHS compliant.

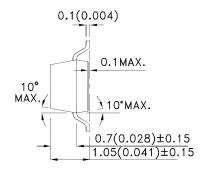
Description

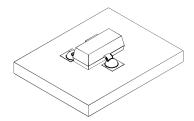
The Super Bright Green source color devices are made with Gallium Phosphide Green Light Emitting Diode.

Package Dimensions



- 1 N.C.
- 2 ANODE
- 3 CATHODE





Notes:

- All dimensions are in millimeters (inches).
 Tolerance is ±0.25(0.01") unless otherwise noted.
- 3. Lead spacing is measured where the leads emerge from the package.
- 4. The specifications, characteristics and technical data described in the datasheet are subject to change without prior notice.
- 5. The device has a single mounting surface. The device must be mounted according to the specifications.

PAGE: 1 OF 5 SPEC NO: DSAA5563 **REV NO: V.9B** DATE: JUL/20/2012 **APPROVED: WYNEC** CHECKED: Allen Liu DRAWN: D.M.Su ERP: 1202000059

Selection Guide

Part No.	Dice	Lens Type	lv (mcd) [2] @ 20mA		Viewing Angle [1]
			Min.	Тур.	201/2
KM-23SGD	Super Bright Green (GaP)	Green Diffused	3	8	140°

- 1. 01/2 is the angle from optical centerline where the luminous intensity is 1/2 of the optical peak value.
 2. Luminous intensity/ luminous Flux: +/-15%.
- 3. Luminous intensity value is traceable to the CIE127-2007 compliant national standards.

Electrical / Optical Characteristics at TA=25°C

Symbol	Parameter	Device	Тур.	Max.	Units	Test Conditions
λpeak	Peak Wavelength	Super Bright Green	565		nm	IF=20mA
λD [1]	Dominant Wavelength	Super Bright Green	568		nm	IF=20mA
Δλ1/2	Spectral Line Half-width	Super Bright Green	30		nm	IF=20mA
С	Capacitance	Super Bright Green	15		pF	VF=0V;f=1MHz
VF [2]	Forward Voltage	Super Bright Green	2.2	2.5	V	IF=20mA
lr	Reverse Current	Super Bright Green		10	uA	V _R =5V

Notes:

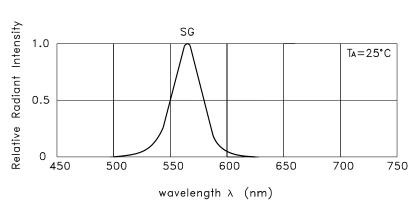
- 1.Wavelength: +/-1nm. 2. Forward Voltage: +/-0.1V.
- 3. Wavelength value is traceable to the CIE127-2007 compliant national standards.

Absolute Maximum Ratings at TA=25°C

Parameter	Super Bright Green	Units	
Power dissipation	62.5	mW	
DC Forward Current	25	mA	
Peak Forward Current [1]	140	mA	
Reverse Voltage	5	V	
Operating Temperature	-40°C To +85°C		
Storage Temperature	-40°C To +85°C		

1. 1/10 Duty Cycle, 0.1ms Pulse Width.

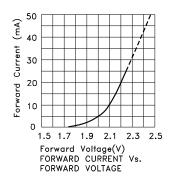
REV NO: V.9B DATE: JUL/20/2012 PAGE: 2 OF 5 SPEC NO: DSAA5563 APPROVED: WYNEC **CHECKED: Allen Liu** DRAWN: D.M.Su ERP: 1202000059

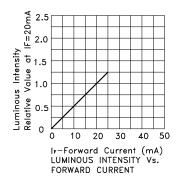


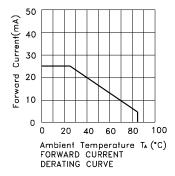
RELATIVE INTENSITY Vs. WAVELENGTH

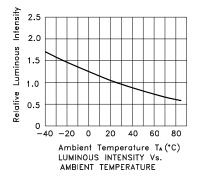
Super Bright Green

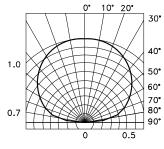
KM-23SGD











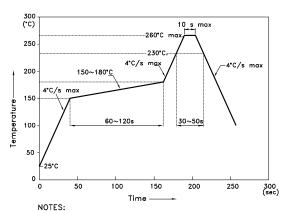
SPATIAL DISTRIBUTION

SPEC NO: DSAA5563 APPROVED: WYNEC REV NO: V.9B CHECKED: Allen Liu DATE: JUL/20/2012 DRAWN: D.M.Su PAGE: 3 OF 5 ERP: 1202000059

KM-23SGD

Reflow soldering is recommended and the soldering profile is shown below. Other soldering methods are not recommended as they might cause damage to the product.

Reflow Soldering Profile For Lead-free SMT Process.



- NOTES:

 1.We recommend the reflow temperature 245°C(+/-5°C). The maximum soldering temperature should be limited to 260°C.

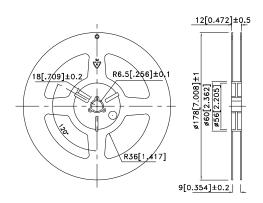
 2.Don't cause stress to the epoxy resin while it is exposed to high temperature.
 - to high temperature.

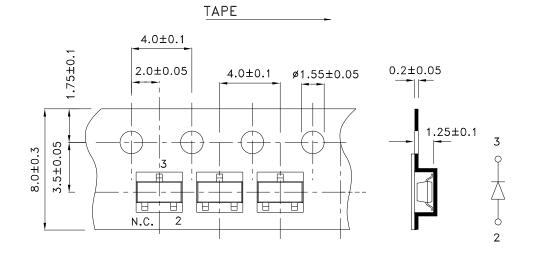
 3.Number of reflow process shall be 2 times or less.

Recommended Soldering Pattern (Units: mm; Tolerance: ± 0.1)

Tape Dimensions (Units: mm)

Reel Dimension



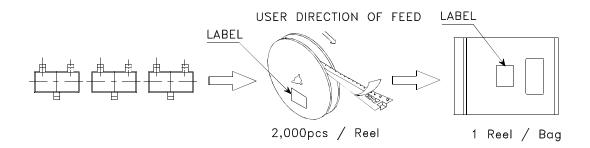


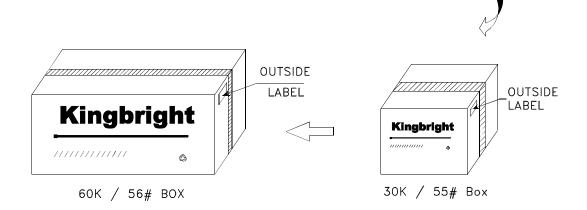
 SPEC NO: DSAA5563
 REV NO: V.9B
 DATE: JUL/20/2012
 PAGE: 4 OF 5

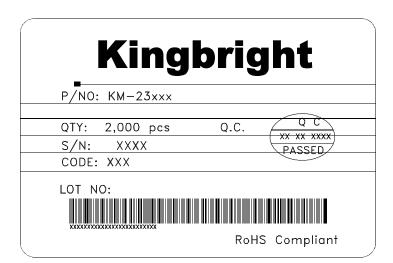
 APPROVED: WYNEC
 CHECKED: Allen Liu
 DRAWN: D.M.Su
 ERP: 1202000059

PACKING & LABEL SPECIFICATIONS

KM-23SGD







Detailed application notes are listed on our website. http://www.kingbright.com/application notes

SPEC NO: DSAA5563 APPROVED: WYNEC REV NO: V.9B CHECKED: Allen Liu DATE: JUL/20/2012 DRAWN: D.M.Su PAGE: 5 OF 5 ERP: 1202000059