Illuminated SPDT/DPDT Pushbutton









Features/Benefits

- Positive tactile feedback
- Momentary or Lock version
- SPDT & DPDT configuration
- Gold or silver contact materials
- Choices of color on LED illumination
- 3 different CAP styles & sizes
- CAP with printed or etched logo*

Typical Applications

- Audio/video system
- Vending machine
- Kiosks
- Network equipment

Specifications

FUNCTION: SPDT, DPDT CONTACT ARRANGEMENT: N.C. MOUNTING TYPE: Straight PCB terminals

Mechanical

OPERATING LIFE: 1,000,000 cycles

TOTAL TRAVEL: 2.2 mm

OPERATING FORCE: 200 ± 100 gf (SPDT)

300 ± 150 gf (DPDT)

Electrical

CONTACT RATING; See table on contact material OPERATING LIFE: 200,000 cycles on both gold & silver plating DIELECTRIC STRENGTH: 1,000 V AC for 1 min. INSULATION RESISTANCE: 100 M Ω min. @ 500 VDC INITIAL CONTACT RESISTANCE: 50 mΩ max. (silver contact)

100 mΩ max/ (gold contact)

Materials

CASE: PA66+70G33L (Black) ACTUATOR: POM (White)

CAP: PC

SPRING: Black wire / Stainless steel SPRING PLATE: Phosphor bronze

TERMINALS / CONTACT: Brass / Copper with silver or gold plated

TERMINAL SEAL: Epoxy

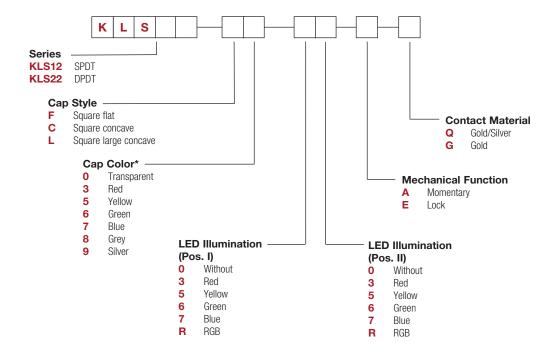
Operating Environment

OPERATING TEMPERATURE: -40°C to +85°C

Note: Specifications and materials listed above are for switches with standard options. For information on specific and custom switches, consult Customer Service Center.

Build-A-Switch

To order, simply select desired option from each category and place it in the appropriate box.



^{*} For CAP with logo or symbol, please contact your sales representative.

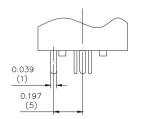


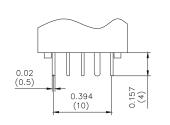


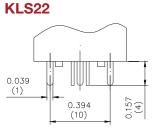
KLS Illuminated SPDT/DPDT Pushbutton

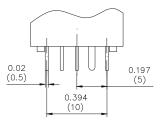
SERIES

KLS12







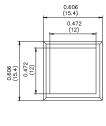


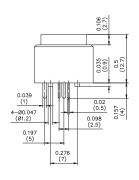
		SWITCH FUNCTION		CONNECTED TERMINALS		
		POS. 1	POS. 2	POS. 1	POS. 2	
NO. POLES	MODEL NO.					SCHEMATIC
SP	KLS12	ON	(ON)	1-3	1-2	COMM
		ON	ON			SPDT N.C •3 2• N.O
DP	KLS22	ON	(ON)	1-3,4-6	1-2,4-5	COMM COMM
		ON	ON			DPDT N.C ♥3 2 N.O N.C ♥6 5 N.O

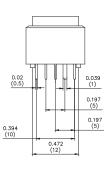
()=Momentary

CAP

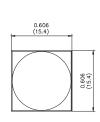
F SQUARE FLAT

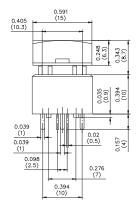


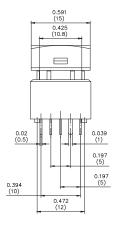




C SQUARE CONCAVE









Dimensions are shown: mm Specifications and dimensions subject to change



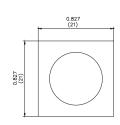


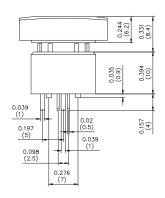
KLS Illuminated SPDT/DPDT Pushbutton

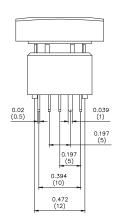


CAP

L SQUARE LARGE CONCAVE





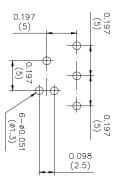


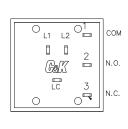
TERMINATION

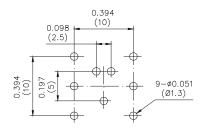
PCB LAYOUT

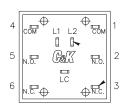
KLS12









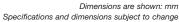


CONTACT MATERIAL

Option Code	Contact Material	Terminal Plating	Rating
Q	Copper / Gold ¹ Brass / Silver ²	Silver	25VDC 500 mA
G	Copper, Gold	Copper, Gold	28 VDC 100 mA

¹ Movable contact







² Stationary contact