

Features

- Dual coil latching relay accepts a momentary impulse to one coil to latch and a second impulse to the other coil to release.
- · Enclosed in a clear polycarbonate dust cover.
- AC or DC coils.
- Contacts up to 5PDT.
- Mounts in 11 or 20-pin octal-type plugs.

Contact Data @ +25°C

Arrangements: From 2 Form C (DPDT) to 5 Form C (5PDT),

(3PDT each coil). Ratings: 10 amps @ 120VAC.

Materials: 10 amp models: Silver-cadmium oxide.

Expected Life: 500,000 operations, mechanical; 50,000 operations

minimum at rated loads.

KBP series

10 Amp Dual Coil Latching Relay

FII File E29244

Users should thoroughly review the technical data before selecting a product part number. It is recommended that users also seek out the pertinent approvals files of the agencies/laboratories and review them to ensure the product meets the requirements for a given application.

Coil Data

	Nominal Voltage	Resistance in Ohms ±10% @ 25°C	Nominal Current Milliamperes
DC Coils (to 5 pole)	12 24 48 110	52.0 230 850 4560	230 104 56.5 24
	Use 110 volt relay with 5000 Ohms, 5 watt resistor in series.		
	Nominal Voltage	Resistance in Ohms ±15% @ 25°C	Nominal Current Milliamperes
	Up to 4 Pole Relays		
AC Coils	24 120 240	42 1030 4100	210 44 22
	For 5 Pole Relays		
	24 120	27 700	325 68

Operate Data @ +25°C

Must-Operate Voltage:

DC: 75% of nominal voltage AC: 85% of nominal voltage

Operate Time: 25 milliseconds excluding bounce.

Initial Dielectric Strength

Between Open Contacts: 500V rms. Between Adjacent Contacts: 1,000V rms. Between Contacts and Coil: 1,000V rms.

Environmental Data

Temperature Range: Storage: 105°C

Operating: -45°C to +85°C.

Coil Data @ +25°C

Nominal Power: DC Coils: 2.7W.

AC Coils: 5.3VA to 4 pole; 7.8VA to 5 pole.

Maximum Power: DC coils - 4.0W.

Duty Cycle: Intermittent.

Initial Insulation Resistance: 100 megohms.

Mechanical Data

Termination: See terminals table on next page.

Enclosures: Plastic dust cover standard. Hermetically sealed

metal case available on special order.

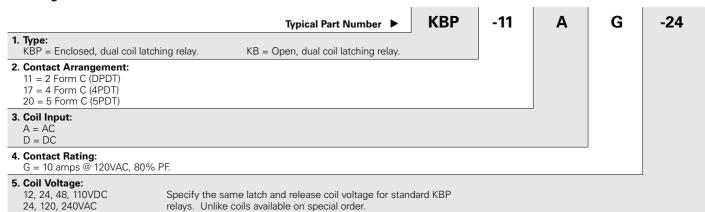
Weight: 10.8 oz. (306g) approximately.



 type
 Catalog 1308242

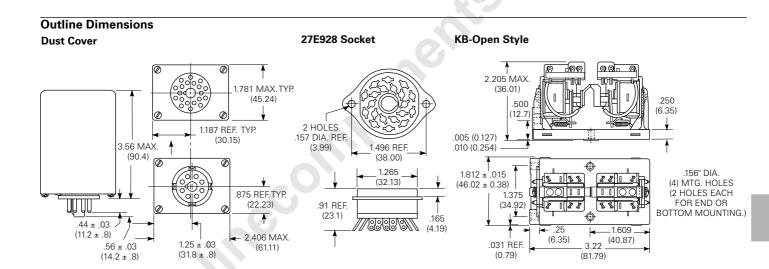
 Electronics
 Issued 3-03

Ordering Information

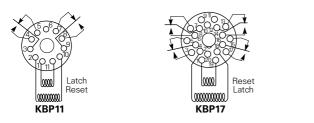


Our authorized distributors are more likely to maintain the following items in stock for immediate delivery.

KB-17AG-120 KBP-11AG-120 KBP-11DG-110 KBP-17DG-12 KBP-11DG-24 KBP-20AG-120



Wiring Diagrams (Bottom Views)



Note: Shown with reset coil energized last.



Reset

Latch

(000000000)

KBP20