## PHOTOCOUPLER

# Kingbright

# Part Number: KB817-B

### GENERAL PURPOSE HIGH ISOLATION VOLTAGE SINGLE TRANSISTOR TYPE PHOTOCOUPLER SERIES

# FEATURES

- 1.Lead forming (gull wing) type, for surface mounting.
- 2.High isolation voltage between input and output (Viso=5000 Vrms).
- 3.Compact dual-in-line package
  - KB817-B:1-channel type
- 4.Recognized by UL and CUL, file NO.E225308.
- 5.Approved by VDE 0884 Teil2(NO:40006364)
- (Creepage distance between input and output:7mm or more).
- 6.Moisture Sensitivity Level : Level 4.
- 7.RoHS Compliant.

# DESCRIPTION

1.The KB817-B (1-channel) is optically coupled isolators containing a GaAS light emitting diode and an NPN silicon phototransistor.

2.The lead pitch is 2.54mm.

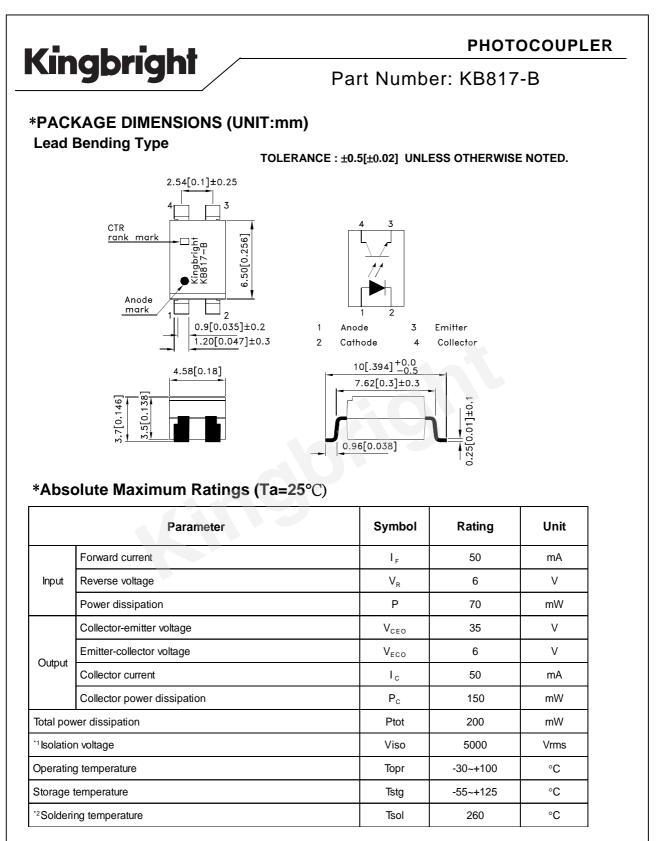
3.Solid insulation thickness between emitting diode and output phototransistor:>=0.6mm.

# **APPLICATIONS**

- 1.Computer terminals.
- 2.Registers,copiers,automatic vending machines.
- 3.System appliances, measuring instruments.
- 4. Programmable logic controller.
- 5.Signal transmission between circuits of different potentials and impedances.



PAGE: 1 OF 8 ERP: 1205000007



<sup>\*1</sup> 40 to 60% RH,AC for 1 minute.

 $^{*2}$  For 10 seconds.

<sup>\*3</sup> Relative humidity levels maintained between 40% and 60% in production area are recommended to avoid the build-up of static electricity – Ref JEDEC/JESD625-A and JEDEC/J-STD-033.



# PHOTOCOUPLER

# Part Number: KB817-B

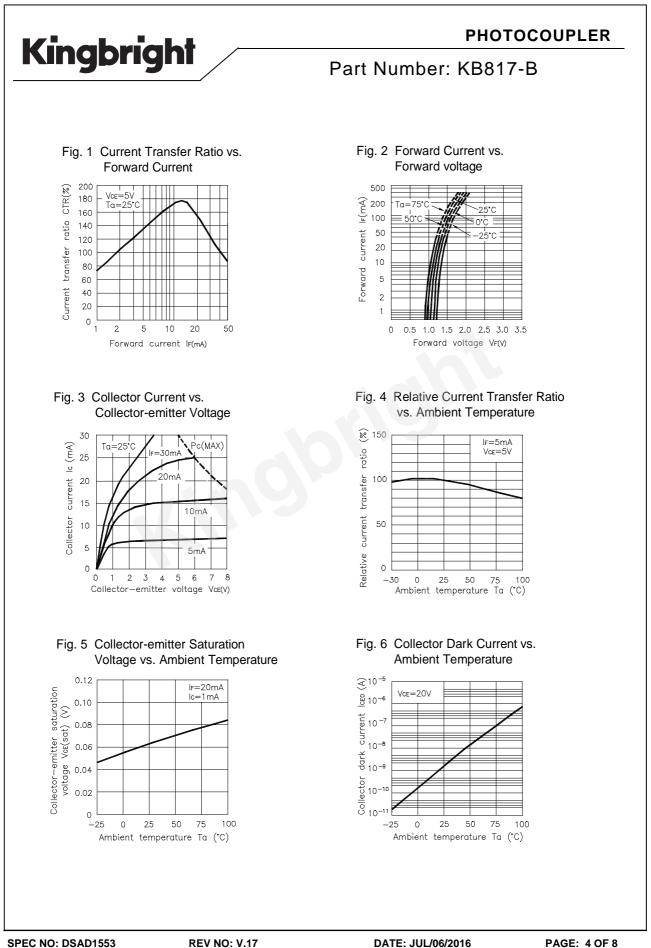
# **\*Electro-optical Characteristics**

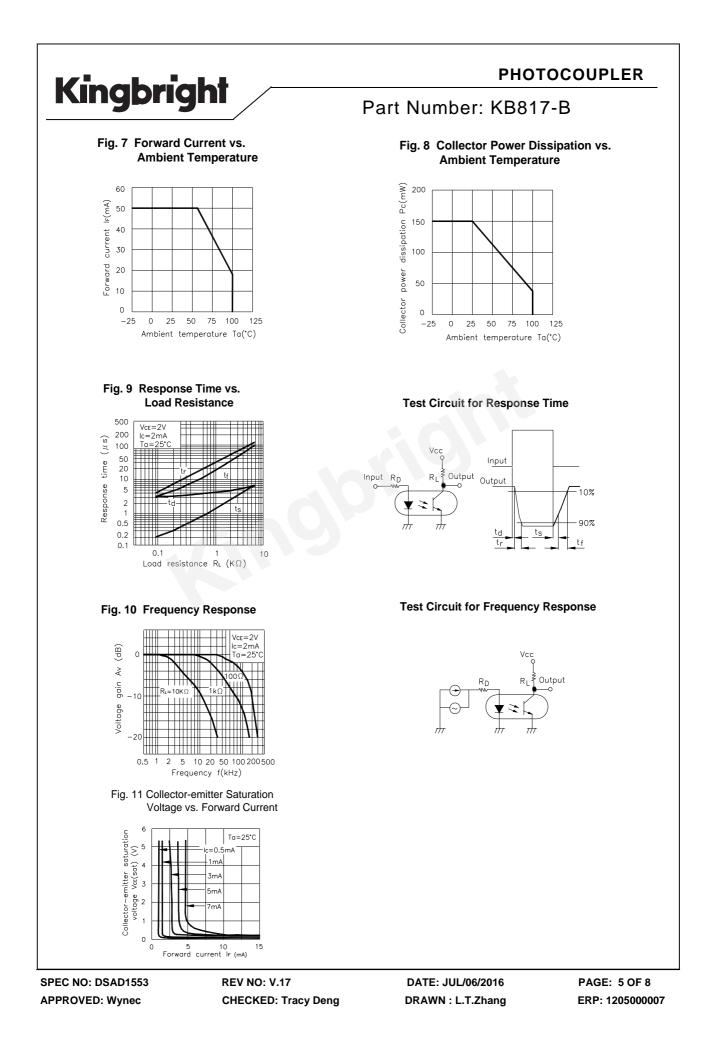
Parameter			Symbol	Conditions	Min.	Тур.	Max.	Unit
Input	Forward voltage		Vf	IF=20mA		1.2	1.4	V
	Peak forward voltage		Vfm	Ігм=0.5А			3.0	V
	Reverse current		lR	VR=4V			10	μΑ
Output	Collector dark current		ICEO	Vce=20V,IF=0mA			10 <sup>-7</sup>	А
Transfer charact- eristics	*1Current transfer ratio		CTR	IF=5mA,Vce=5V	50		600	%
	Collector-emitter saturation voltage		Vce(sat)	IF=20mA, Ic=1mA		0.1	0.2	V
	Cut-off frequency		fc	Vcε=5V, lc=2mA R∟=100Ω,-3dB	Ι	80		KHz
	Response time	Rise time	tr	Vcε=2V, lc=2mA R∟=100Ω		4	18	μs
		Fall time	tf			3	18	μS

\*1 Classification table of current transfer ratio is shown below.

 $CTR = \frac{Ic}{IF} X 100\%$ 

Model No.	Rank mark	CTR(%)		
KB817L-B	L	50 to 100		
KB817A-B	А	80 to 160		
KB817B-B	В	130 to 260		
KB817C-B	С	200 to 400		
KB817D-B	D	300 to 600		
KB817AB-B	A or B	80 to 260		
KB817BC-B	B or C	130 to 400		
KB817CD-B	C or D	200 to 600		
KB817AC-B	A,B or C	80 to 400		
KB817BD-B	B,C or D	130 to 600		
KB817AD-B	A,B,C or D	80 to 600		
KB817-B	L,A,B,C,D or No mark	50 to 600		





PHOTOCOUPLER

# Part Number: KB817-B

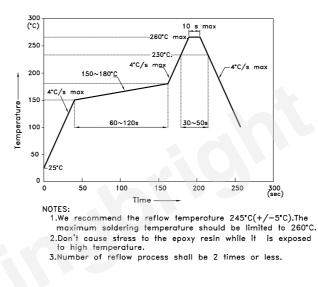
## **\*NOTES ON HANDLING**

**Kingbright** 

#### 1.Cautions regarding noise

Be aware that power is suddenly into the componment any surge current may cause damage happen, even if the voltage is within the absolute maximum ratings.

Reflow Soldering Profile For Lead-free SMT Process.



#### CAUTION

Within this device there exists GaAs (Gallium Arsenide) material which is a harmful substance if ingested.

GaAs dust and fumes are toxic. Do not break, cut or pulverize the product, or use chemicals to dissolve them.

## RESTRICTIONS ON PRODUCT USE

The information in this document is subject to change without notice. Before using this document, please confirm that this is the latest version. Not all devices / types available in every country.

We are mention about our product quality stablity, semiconductor devices in general can malfunction or fail due to their inherent electrical sensitivity and vulnerability to physical stress. It is the responsibility of the buyer, when utilizing KINGBRIGHT products, to observe standards of safety, and to a avoid situations in which a malfunction or failure of a KINGBRIGHT product could cause loss of human life, bodily injury or damage to property. In developing your designs, please ensure that KINGBRIGHT products are used within specified operating ranges as set forth in the most recent products specifications.

