Kingbright

PHOTOCOUPLER

Part Number: KB354NT

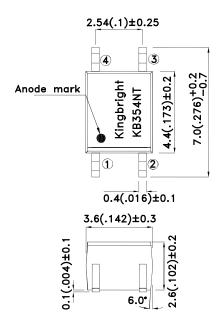
Features

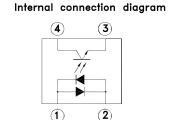
- 1.AC inputs.
- 2. High current transfer ratio.
- 3. Opaque type, mini-flat package.
- 4.Subminiature type (The volume is smaller than that of our conventional DIP type by as far as 30%).
- 5. Isolation voltage between input and output Viso: 3750 Vrms.
- 6. Employs double transfer mold technology.
- 7. Recognized by UL and CUL, file NO.E225308.
- 8.Approved by VDE 0884 Teil2(NO:40017614).
- 9.Package: 1000Pcs / Reel.
- 10.RoHS Compliant.

Applications

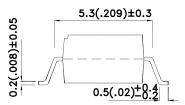
- 1. Hybrid substrates that require high density mounting.
- 2. Programmable controllers.

*PACKAGE DIMENSIONS (UNIT:mm) SMD Type





- 1 Anode/Cathode
- 3 Emitter
- (2) Cathode/Anode
- (4) Collector



UNIT: MM[INCH]

TOLERANCE: $\pm 0.5[\pm 0.02]$ UNLESS OTHERWISE NOTED.





 SPEC NO: DSAD2837
 REV NO: V.15
 DATE: JAN/13/2009
 PAGE: 1 OF 8

 APPROVED: WYNEC
 CHECKED: Tracy Deng
 DRAWN: D.M.Su
 ERP: 1205000038



Part Number: KB354NT

*Absolute Maximum Ratings (Ta=25°C)

| | Parameter | Symbol | Rating | Unit |
|--------------------------|-----------------------------|--------|-------------|------|
| | Forward current | lF | ±50 | mA |
| Input | Power dissipation | Р | 70 | mW |
| Output | Collector-emitter voltage | VCEO | 35 | V |
| | Emitter-collector voltage | Veco | 6 | V |
| | Collector current | IC | 50 | mA |
| | Collector power dissipation | Pc | 150 | mW |
| Total power dissipation | | P tot | 170 | mW |
| *1 Isolation voltage | | V iso | 3750 | Vrms |
| Operating temperature | | T opr | -30 to +100 | °C |
| Storage temperature | | T stg | -40 to +125 | °C |
| *2 Soldering temperature | | T sol | 260 | °C |

^{*1 40} to 60%RH, AC for1 minute.

*Electro-optical Characteristics

| Parameter | | Symbol | Conditions | Min. | Тур. | Max. | Unit | |
|---------------------------|--------------------------------------|-----------|-------------------|----------------------------|------|------|------------------|----|
| Input | Forward voltage | | VF | IF=± 20mA | | 1.2 | 1.4 | V |
| | Peak forward voltage | | VFM | IFM=0.5A | - | - | 3.0 | V |
| Output | Collector dark current | | ICEO | Vce=20V IF=0 | - | - | 10 ⁻⁷ | Α |
| | Collector-emitter breakdown voltage | | BV _{CEO} | I _C =0.1mA IF=0 | 35 | - | - | V |
| | Emitter-collector breakdown voltage | | BV _{ECO} | I _E =10uA IF=0 | 6 | - | | V |
| Transfer charact-eristics | Current transfer ration | | CTR | IF=± 1mA Vce=5V | 20 | - | 400 | % |
| | Collector-emitter saturation voltage | | VCE (sat) | IF=± 20mA IC=1mA | = | 0.1 | 0.2 | V |
| | Response | Rise time | tr | Vce=2V IC=2mA | - | 4 | 18 | uS |
| | | Fall time | tf | RL=100Ω | | 3 | 18 | uS |

| Model No. | Rank mark | CTR(%) |
|-----------|-----------|------------|
| KB354N1T | Α | 50 to 150 |
| | L | 20 to 60 |
| KB354NT | Α | 50 to 150 |
| | В | 130 to 400 |

SPEC NO: DSAD2837 REV NO: V.15 DATE: JAN/13/2009 PAGE: 2 OF 8

APPROVED: WYNEC CHECKED: Tracy Deng DRAWN: D.M.Su ERP: 1205000038

^{*2} For 10 seconds.

Kingbright

Part Number: KB354NT

Fig. 1 Current Transfer vs. Forward Current

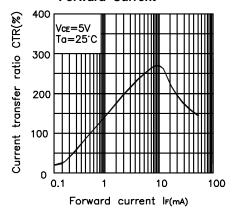


Fig. 2 Forward Current vs. Forward voltage

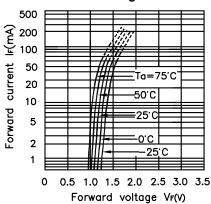


Fig. 3 Collector Current vs.
Collector-emitter Voltage

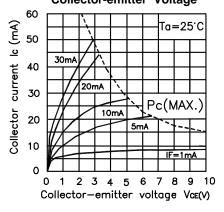


Fig. 4 Forward Current vs.

Ambient Temperature

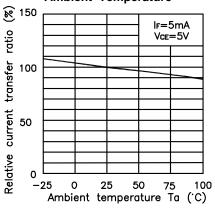
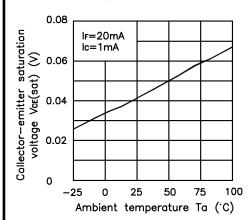


Fig. 5 Collector-emitter Saturation Voltage vs. Ambient Temperature



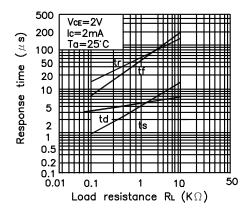
 SPEC NO: DSAD2837
 REV NO: V.15
 DATE: JAN/13/2009
 PAGE: 3 OF 8

 APPROVED: WYNEC
 CHECKED: Tracy Deng
 DRAWN: D.M.Su
 ERP: 1205000038

Kingbright

Part Number: KB354NT

Fig. 6 Response Time vs. Load Resistance



Test Circuit for Response Time

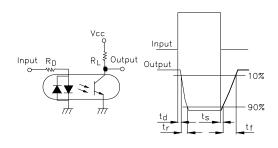


Fig. 7 Collector-emitter Saturation Voltage vs. Forward Current

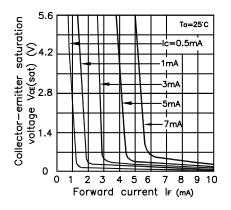
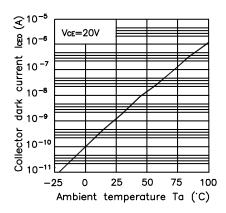


Fig. 8 Collector Dark Current vs.
Ambient Temperature



SPEC NO: DSAD2837 REV NO: V.15 DATE: JAN/13/2009 PAGE: 4 OF 8

APPROVED: WYNEC CHECKED: Tracy Deng DRAWN: D.M.Su ERP: 1205000038



Part Number: KB354NT

* NOTES ON HANDLING

1.Recommended soldering conditions (Dip soldering)

(1) Dip soldering

Temperature 260°C or below (molten solder temperature)

Time Less than 10 seconds.

Cycle One cycle allowed to be dipped in solder including plastic nold portion.

Flux Rosin flux containing small amount of chlorine

(The flux with a maximum chlorine content of 0.2 Wt % is recommended.)

(2) Cautions

Fluxes

Avoid removing the residual flux with freon-based and chlorine-based cleaning solvent.

2. Cautions regarding noise

Be aware that power is suddenly into the component any surge current may cause damage happen, even if the voltage is within the absolute maximum ratings.

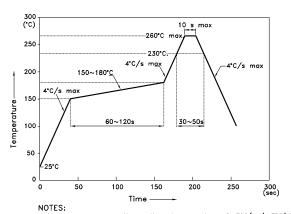
 SPEC NO: DSAD2837
 REV NO: V.15
 DATE: JAN/13/2009
 PAGE: 5 OF 8

 APPROVED: WYNEC
 CHECKED: Tracy Deng
 DRAWN: D.M.Su
 ERP: 1205000038

Kingbright

Part Number: KB354NT

Reflow Soldering Profile For Lead-free SMT Process.



- 1.We recommend the reflow temperature 245°C(+/-5°C). The maximum soldering temperature should be limited to 260°C.
 2.Don't cause stress to the epoxy resin while it is exposed
- to high temperature.
 3.Number of reflow process shall be 2 times or less.

CAUTION

Within this device there exists GaAs (Gallium Arsenide) material which is a harmful substance if ingested. GaAs dust and fumes are toxic. Do not break, cut or pulverize the product, or use chemicals to dissolve them.

RESTRICTIONS ON PRODUCT USE

- The information in this document is subject to change without notice. Before using this document, please confirm that this is the latest version. Not all devices / types available in every country.
- We are mention about our product quality stablity, semiconductor devices in general can malfunction or fail due to their inherent electrical sensitivity and vulnerability to physical stress. It is the responsibility of the buyer, when utilizing KINGBRIGHT products, to observe standards of safety, and to a avoid situations in which a malfunction or failure of a KINGBRIGHT product could cause loss of human life, bodily injury or damage to property. In developing your designs, please ensure that KINGBRIGHT products are used within specified operating ranges as set forth in the most recent products specifications.

 SPEC NO: DSAD2837
 REV NO: V.15
 DATE: JAN/13/2009
 PAGE: 6 OF 8

 APPROVED: WYNEC
 CHECKED: Tracy Deng
 DRAWN: D.M.Su
 ERP: 1205000038

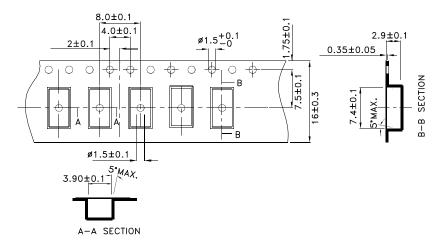
Kingbright

PHOTOCOUPLER

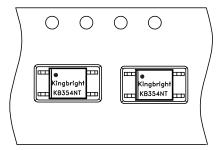
Part Number: KB354NT

Outline and Dimension (Tape)

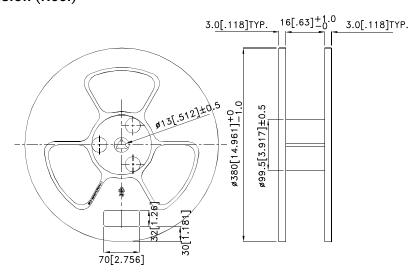
(Units:mm)



Tape Direction



Outline and Dimension (Reel)



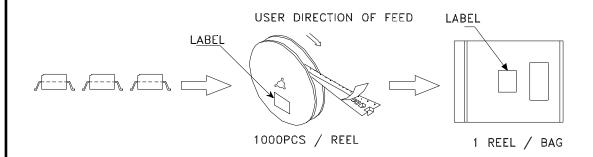
Packing:1000pcs/reel

SPEC NO: DSAD2837 APPROVED: WYNEC REV NO: V.15 CHECKED: Tracy Deng DATE: JAN/13/2009 DRAWN: D.M.Su PAGE: 7 OF 8 ERP: 1205000038

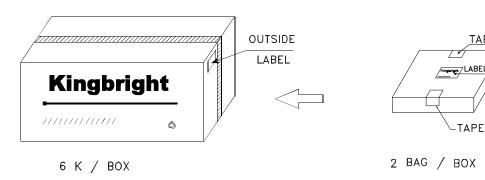
Kingbright

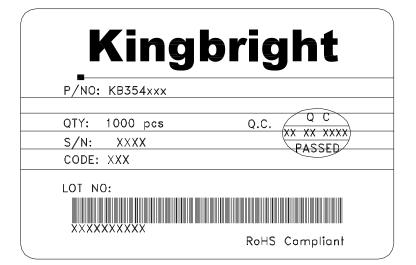
PHOTOCOUPLER

Part Number: KB354NT









SPEC NO: DSAD2837 APPROVED : WYNEC REV NO: V.15 CHECKED: Tracy Deng DATE: JAN/13/2009 DRAWN: D.M.Su PAGE: 8 OF 8 ERP: 1205000038