APEM IR Series

Sealed momentary pushbutton switches

- Sealed to IP67
- Illuminated and non-illuminated
- Wide choice of terminals





Ø16 mm bushing

Sealed momentary pushbutton switches - bushing \emptyset 16

Distinctive features

The IR series is a range of sealed momentary pushbutton switches with dia. 16 mm bushing. This series is divided into 2 families: standard models and microswitch technology models.

Common features

- Sealed to IP67
- Illuminated or non-illuminated
- Tactile feedback
- Square or round actuator
- Wide choice of bezel and actuator colours
- Wide choice of illumination colours

Standard versions

- Numerous terminal options : solder, wire lead, straight PC, quickconnect, screw
- Screw versions withstanding up to 4A
- Electrical function: NO (2 terminals)



NO - Screw terminals NO - Illuminated



Wire lead terminals



NO - Solder lug terminals

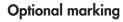
Microswitch versions

- Withstanding up to 5A
- Two electrical functions : NC+NO (3 terminals) NC/NO combined (4 terminals)



NC+NO - 3 terminals NC/NO - 4 terminals - Illuminated





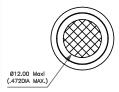
Actuator marking is available on request for models with flat round actuator.



Standard version



Microswitch version



Integrated resistor

On wire lead illuminated versions, the LED resistor can be integrated in the product by APEM. On request.



Sealed momentary pushbutton switches - bushing \emptyset 16 - standard version

Distinctive features and specifications



			•	
	luminated	land	l non-il	luminated
_	IUIIIIIIIIIII	ı ullu		iviiiiilaiet

☐ Tactile feedback

Flat round actuator for optional marking

☐ Sealed to IP67

☐ Screw version up to 4A

ENVIRONMENTAL SPECIFICATIONS

Degree of protection : IP67

Shock resistance: 100 g according to IEC 512-4, test 6c
Vibration resistance: 10-500Hz - 10 g according to IEC 512-4, test 6d
Salt spray: IEC 512-6, test 11f
Robustness (non-illuminated switch): IKO6 according to EN 50102 (1 joule)

• Operating temperature : -40°C to +85°C

GENERAL SPECIFICATIONS

• Panel thickness: 8 mm (.314) max.

Total travel: 1,7 mm (.066)Operating force: 2N to 5N

• Mechanical life: 1.000.000 cycles

• Torque: 0,8 Nm max. applied to nut

Soldering: 320°C max. for 3 sec.

Max. current/voltage rating with resistive load :

Gold plated silver contacts (code 4): 200mA 48VDC - 200mA 250VAC

• Initial contact resistance : $100 \text{ m}\Omega$ max.

• Insulation resistance : 1 $G\Omega$ min. at 500VDC

ELECTRICAL	SPECIFICATIONS	ì
------------	----------------	---

- Silver contacts (code 2) - screw terminals : 2A 250VAC - 4A 48VDC • Electrical life at full load: 500.000 cycles

• Dielectric strength: 1.500 Vrms Contact bounce: 10 ms

LED COMPONENT SPECIFICATIONS						
LED colour	Forward current	Typ. forward voltage	Max. forward voltage			
Super red (LOS)	20mA	2,1V	2,3V			
Yellow (LOY)	20mA	2,1V	2,3V			
Green (LOG)	20mA	2,1V	2,3V			
Blue (LOB)	20mA	3,2V	3,8V			
White (LOW)	20mA	3,35V	4,25V			

A resistor must be series-connected by the user.

Resistor value = supply voltage - LED forward voltage

LED forward current

On wire lead versions, the LED resistor can be integrated by APEM on request.

MATERIALS

• Case: thermoplastic UL94-V0

Plunger: polyamide 6/6Bushing/bezel: polyamide 6/6

• Contacts :

4 : silver, gold plated

2: silver (screw terminals)

Multi-wire lead AWG20,

section 0,6 mm², UL approved

LED wire: AWG26

• Lens: polycarbonate

Terminal seal : epoxy

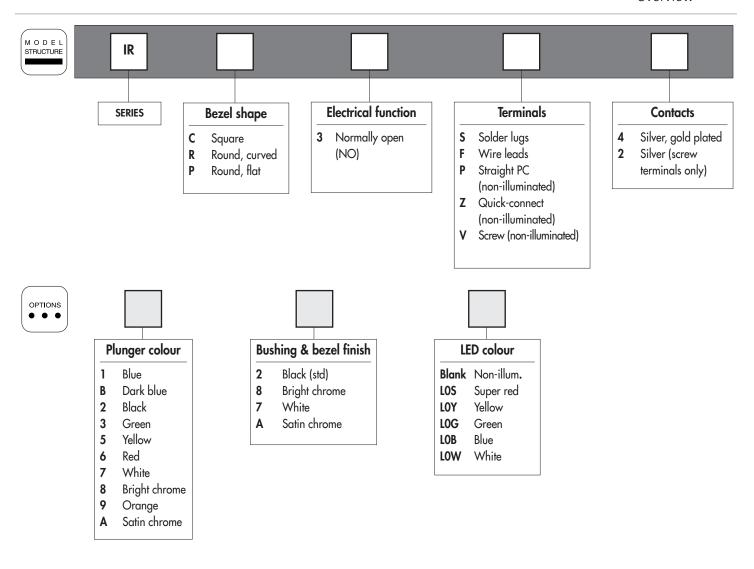
Tolerance: The general tolerance for dimensions in this brochure is ± 0.3 (.012). Overall dimension tolerance is ± 0.5 (.020).

Dimensions, specifications and data shown in this brochure are subject to change without notice.

2 **APEM** www.apem.com

Sealed momentary pushbutton switches - bushing \emptyset 16 - standard version

Overview



ABOUT THIS SERIES

On the following pages, you will find successively: model structure of switches and options in the same order as in above chart

Dimensions: first dimensions are in mm while inches are shown as bracketted numbers.



NOTICE: please note that not all combinations of above numbers are available. Refer to the following pages for further information.



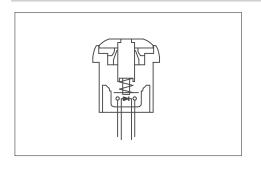
Mounting accessories: Standard hardware supplied: 1 hex nut 19 mm (.748) across flats and 1 flat seal Hex nut P/N U4116.



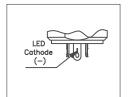
Packaging unit: 25 pieces for wire lead models - 40 pieces for other models

Sealed momentary pushbutton switches - bushing Ø 16 - standard version

Round - illuminated



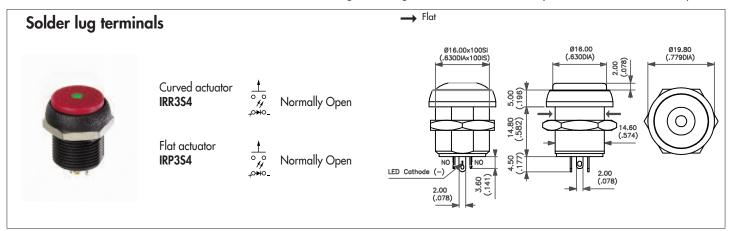
- Five LED colours
- Tin plated LED terminals
- Gold plated contacts

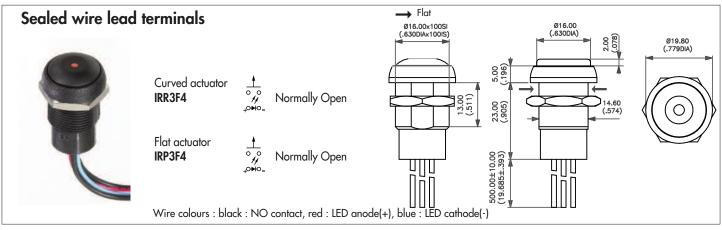




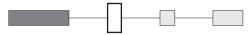


Plunger marking available on IRP models (symbol 12 mm max.). On request.





PLUNGER COLOUR



1 : blue - B : dark blue - 2 : black - 3 : green - 5 : yellow - 6 : red - 7 : white - 8 : bright chrome - 9 : orange

A: satin chrome

BUSHING AND BEZEL FINISH



2 : black (standard) - 7 : white - 8 : bright chrome

A: satin chrome

LED COLOUR



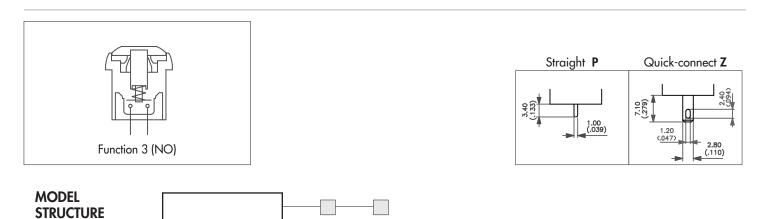
LOS: super red - LOY: yellow - LOG: green - LOB: blue

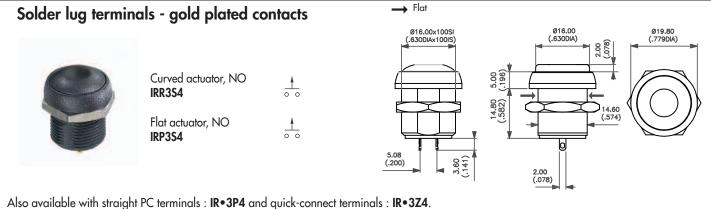
LOW: white

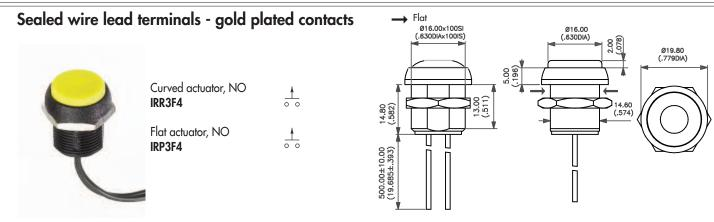
Plunger marking available on IRP models (symbol 12 mm max.). On request.

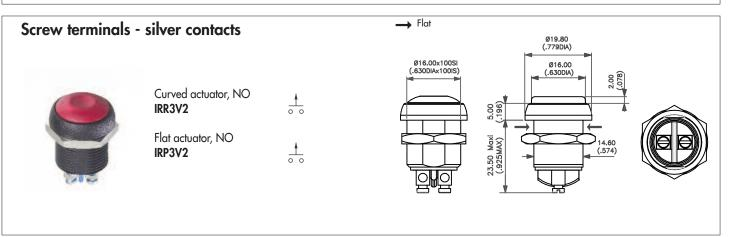
Sealed momentary pushbutton switches - bushing \emptyset 16 - standard version

Round - non-illuminated





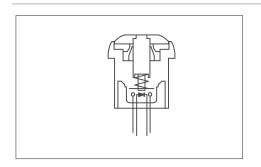




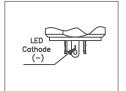
Plunger colour and bushing/bezel finish: select the desired codes on previous page.

Sealed momentary pushbutton switches - bushing \emptyset 16 - standard version

Square - illuminated

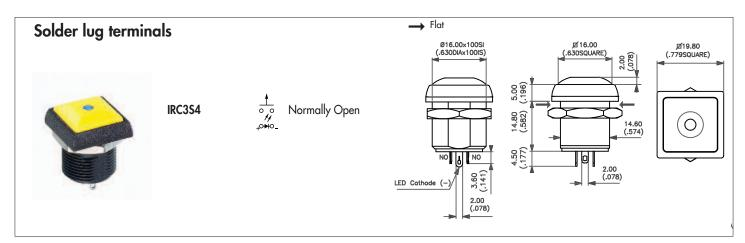


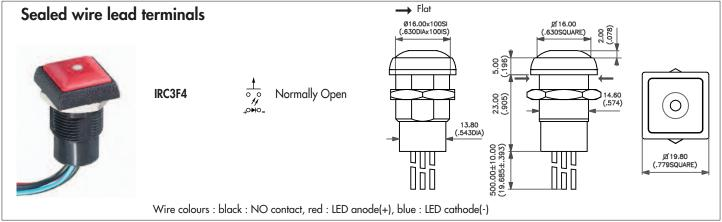
- Five LED colours
- Tin plated LED terminals
- Gold plated contacts



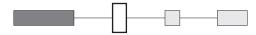








PLUNGER COLOUR



1 : blue - B : dark blue - 2 : black - 3 : green - 5 : yellow - 6 : red - 7 : white - 8 : bright chrome - 9 : orange A: satin chrome

BUSHING AND BEZEL FINISH



2: black (standard) - 7: white - 8: bright chrome

A: satin chrome

LED COLOUR

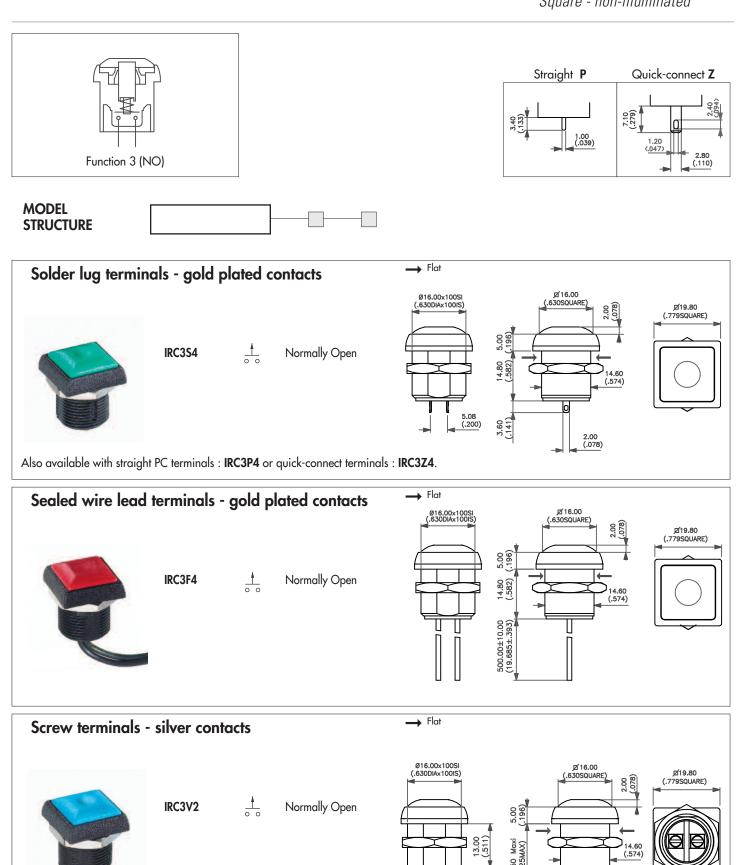


LOS: super red - LOY: yellow - LOG: green - LOB: blue

LOW: white

Sealed momentary pushbutton switches - bushing \emptyset 16 - standard version

Square - non-illuminated



Plunger colour and bushing/bezel finish: select the desired codes on previous page.

Sealed momentary pushbutton switches - bushing \emptyset 16 - microswitch version

Distinctive features and specifications





」 /	Micros	witch	tech	nolo	gy	υp	to	5 A
------------	--------	-------	------	------	----	----	----	------------

Illuminated and non-illuminated

☐ Tactile feedback

☐ Flat round actuator for optional marking

☐ Sealed to IP67

ENVIRONMENTAL SPECIFICATIONS

• Degree of protection: IP67

Shock resistance: 100 g according to IEC 512-4, test 6c
Vibration resistance: 10-500Hz - 10 g according to IEC 512-4, test 6d

Salt spray: IEC 512-6, test 11f
Robustness (non-illuminated switch): IKO6 according to EN 50102 (1 joule)

Operating temperature : -20°C to +85°C

GENERAL SPECIFICATIONS

• Panel thickness: 3 mm (.118) max.

Total travel: 1,7 mm (.066)Operating force: 2N to 5N

• Mechanical life: 1.000.000 cycles

• Torque: 0,8 Nm max. applied to nut

Soldering: 320°C max. for 3 sec.

ELECTRICAL SPECIFICATIONS

 Max. current/voltage rating with resistive load : 5A 250VAC, 50.000 cycles (function 7) 5A 250VAC, 25.000 cycles (function 8)

• Initial contact resistance : $100 \text{ m}\Omega$ max.

• Insulation resistance : 1 $G\Omega$ min. at 500VDC

• Dielectric strength: 750 Vrms between terminals 2.000 Vrms between terminals and frame

Contact bounce: 10 ms

	LED COMPONENT SPECIFICATIONS						
LED colour Forward current			Typ. forward voltage	Max. forward voltage			
	Super red (LOS)	20mA	2V	2,5V			
	Yellow (LOY)	20mA	2V	2,5V			
	Green (L0G)	10mA	2V	2,5V			
	Blue (LOB)	10mA	3,3V	3,8V			

A resistor must be series-connected by the user. Resistor value = <u>supply voltage - LED forward voltage</u> LED forward current

MATERIALS

• Case: thermoplastic UL94-V0

Plunger : polyamide 6/6Bushing/bezel : polyamide 6/6

Contacts: silver

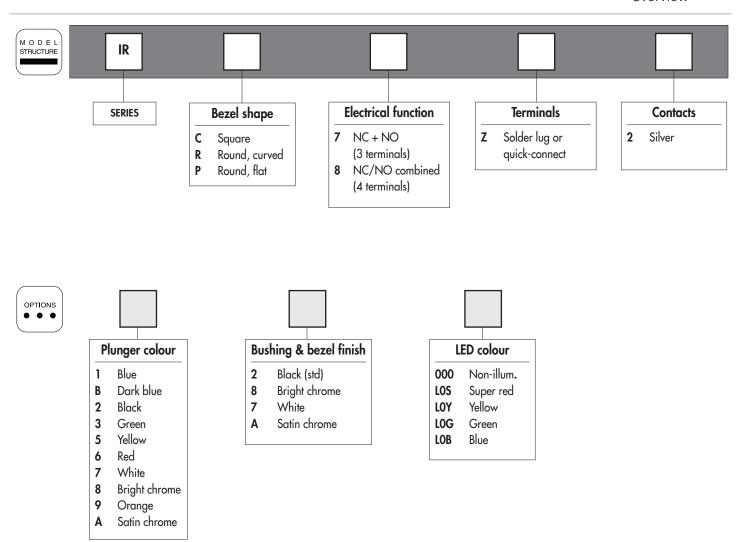
• Lens: polycarbonate

8 **APEM** www.apem.com



Sealed momentary pushbutton switches - bushing \emptyset 16 - microswitch version

Overview



The IR series for high currents is based on a microswitch. Please note that this microswitch is supplied separately.

ABOUT THIS SERIES

On the following pages, you will find successively: model structure of switches and options in the same order as in above chart

Dimensions: first dimensions are in mm while inches are shown as bracketted numbers.



NOTICE: please note that not all combinations of above numbers are available. Refer to the following pages for further information.



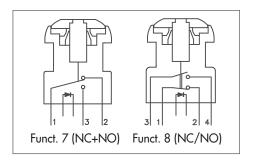
Mounting accessories: Standard hardware supplied: 1 hex nut 19 mm (.748) across flats and 1 flat seal. Hex nut P/N: U4116



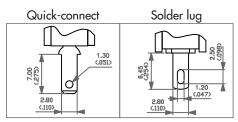
Packaging unit: 25 pieces for wire lead models - 40 pieces for other models

Sealed momentary pushbutton switches - bushing \emptyset 16 - microswitch version

Round - illuminated



- Four LED colours
- Tin plated LED terminals
- Silver contacts

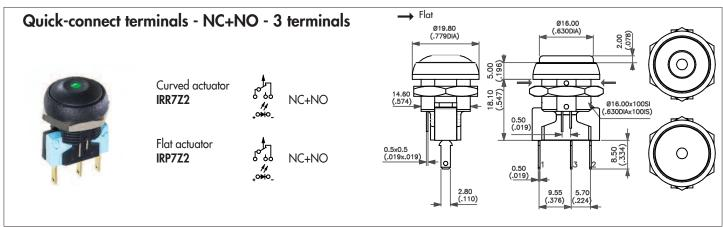


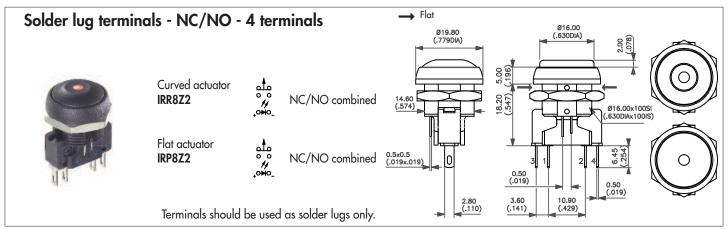
Funct. 7 (3 terminals) Funct. 8 (4 terminals)

MODEL STRUCTURE



Plunger marking available on IRP models (symbol 12 mm max.). On request.





PLUNGER COLOUR



1 : blue - B : dark blue - 2 : black - 3 : green - 5 : yellow - 6 : red - 7 : white - 8 : bright chrome - 9 : orange A : satin chrome

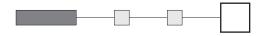
BUSHING AND BEZEL FINISH



2: black (standard) - 7: white - 8: bright chrome

A: satin chrome

LED COLOUR

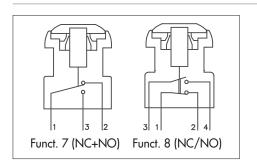


000 : non-illuminated

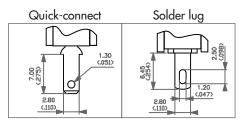
LOS: super red - LOY: yellow - LOG: green - LOB: blue

Sealed momentary pushbutton switches - bushing \emptyset 16 - microswitch version

Round - non-illuminated



Silver contacts

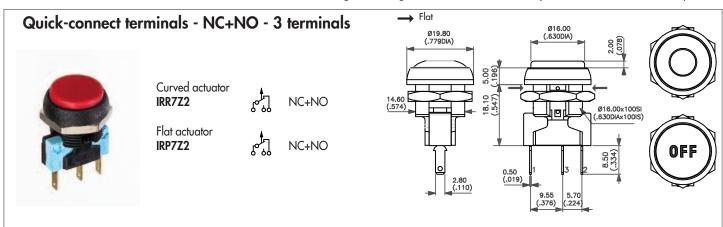


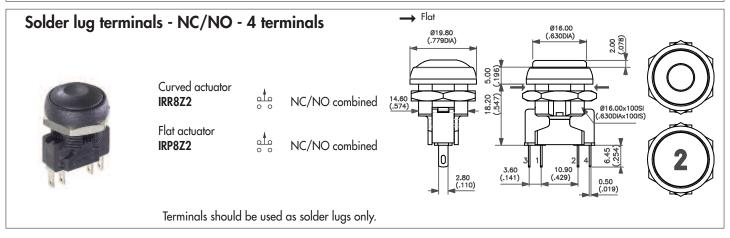
Funct. 7 (3 terminals) Funct. 8 (4 terminals)

MODEL STRUCTURE



Plunger marking available on IRP models (symbol 12 mm max.). On request.





PLUNGER COLOUR



1 : blue - B : dark blue - 2 : black - 3 : green - 5 : yellow - 6 : red - 7 : white - 8 : bright chrome - 9 : orange A : satin chrome

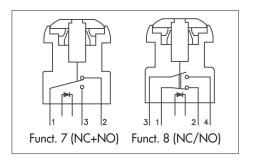
BUSHING AND BEZEL FINISH



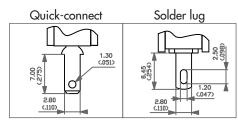
2 : black (standard) - 7 : white - 8 : bright chrome - A : satin chrome

Sealed momentary pushbutton switches - bushing Ø 16 - microswitch version

Square - illuminated



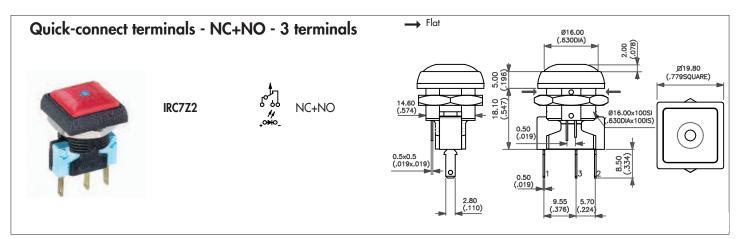
- Four LED colours
- Tin plated LED terminals
- Silver contacts

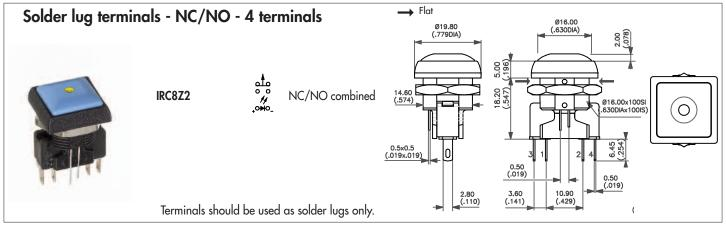


Funct. 7 (3 terminals) Funct. 8 (4 terminals)

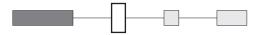






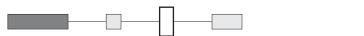


PLUNGER COLOUR



1 : blue - B : dark blue - 2 : black - 3 : green - 5 : yellow - 6 : red - 7 : white - 8 : bright chrome - 9 : orange A : satin chrome

BUSHING AND BEZEL FINISH



2 : black (standard) - 7 : white - 8 : bright chrome

A: satin chrome

LED COLOUR

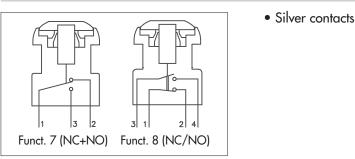


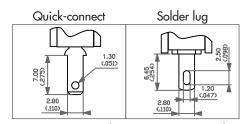
000: non-illuminated

LOS: super red - LOY: yellow - LOG: green - LOB: blue

Sealed momentary pushbutton switches - bushing \emptyset 16 - microswitch version

Square - non-illuminated

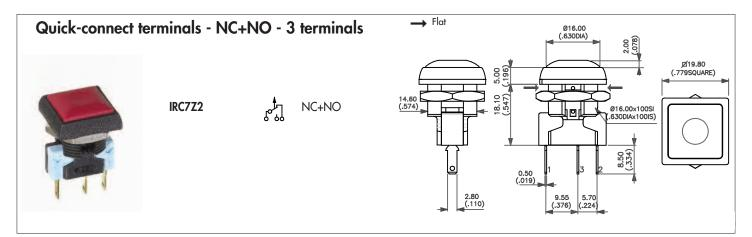


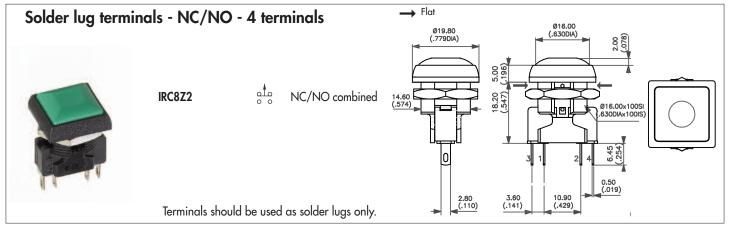


Funct. 7 (3 terminals) Funct. 8 (4 terminals)









PLUNGER COLOUR



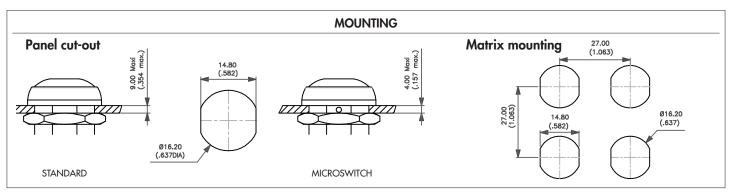
1 : blue - B : dark blue - 2 : black - 3 : green - 5 : yellow - 6 : red - 7 : white - 8 : bright chrome - 9 : orange A: satin chrome

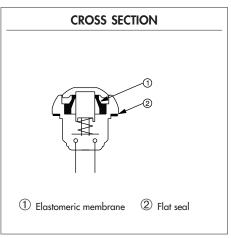
BUSHING AND BEZEL FINISH



2: black (standard) - 7: white - 8: bright chrome - A: satin chrome

Sealed momentary pushbutton switches - bushing \emptyset 16





SEALING

IP67 for the whole series

Degree of protection provided by the enclosures of electric appliances according to IEC 529, DIN 40050 and NFC 20-010.

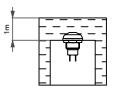
ΙP

(Ingress Protection)

SOLDER LUG VERSION Totally protected against dust

agaińst du

Protected against the effects of immersion up to 1 m water (30 mn)



The above illustrations show non-illuminated models.