# **Magnetics**



# **High Power High Performance Molded Surface Mount Inductors**

### Model HA72T-06 Series

### **Features**

- Operating & Storage Temperature -55°C to +180°C
- Temperature Rise, Maximum 50°C
- Operating Frequency Up to 3MHz
- AEC-Q200 CERTIFIED

| Part Number   | Inductance<br>µH±20% | Heating<br>Current <sup>(2)</sup><br>(Adc) | lsat<br>(Adc) | DCR (mΩ) |       |
|---------------|----------------------|--|---------------|----------|-------|
|               |                      |  |               | Тур.     | Max.  |
| HA72T-06R10LF | 0.10                 | 26.2                                       | 45.0          | 1.5      | 1.7   |
| HA72T-06R20LF | 0.20                 | 20.3                                       | 34.0          | 2.5      | 2.8   |
| HA72T-06R33LF | 0.33                 | 18.0                                       | 22.0          | 3.2      | 3.9   |
| HA72T-06R47LF | 0.47                 | 16.1                                       | 19.0          | 4.0      | 4.2   |
| HA72T-06R68LF | 0.68                 | 14.4                                       | 16.5          | 5.0      | 5.5   |
| HA72T-061ROLF | 1.00                 | 10.3                                       | 15.0          | 9.0      | 10.0  |
| HA72T-061R5LF | 1.50                 | 8.4  | 10.0          | 13.0     | 14.0  |
| HA72T-062R2LF | 2.20                 | 8.3  | 8.5           | 18.0     | 20.0  |
| HA72T-063R3LF | 3.30                 | 6.6  | 8.0           | 26.5     | 30.0  |
| HA72T-064R7LF | 4.70                 | 5.4  | 6.5           | 39.0     | 42.0  |
| HA72T-066R8LF | 6.80                 | 4.1  | 5.0           | 62.0     | 68.0  |
| HA72T-068R2LF | 8.20                 | 3.5  | 4.2           | 80.0     | 100.0 |
| HA72T-06100LF | 10.0                 | 3.2  | 4.0           | 100.0    | 105.0 |
| HA72T-06330LF | 33.0                 | 1.8  | 2.5           | 302.0    | 332.0 |

### Specification @ 25°C

Notes

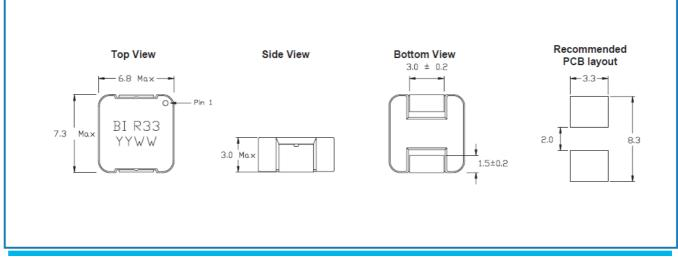
(1) Inductance is measured at 100 kHz, 0.1Vac without DC current.

(2) The Heating Current is the approximate DC current which causes the component temperature to increase by 50°C. This current is determined by soldering the component on a typical application PCB, and then applying the current to the device for 30 minutes.

(3) The saturation current (Isat) is the approximate current at which the inductance will be decreased by 20% typical from its initial (zero DC) value.

(4) The part temperature (ambient + temperature rise) should not exceed 180°C.

# **Outline Dimensions (mm)**



#### General Note

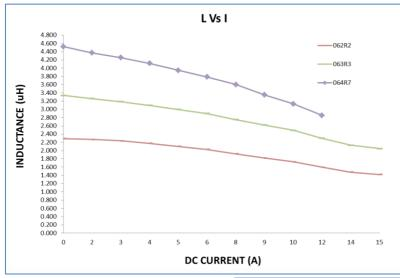
TT Electronics reserves the right to make changes in product specification without notice or liability. All information is subject to TT Electronics' own data and is considered accurate at time of going to print.

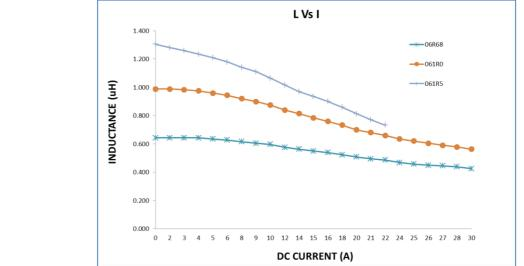
**BI** Technologies A-1445, Jalan Tanjung Api 25050 Kuantan Pahang Darul Makmur Malaysia Ph: +60 9 565 8888 Fax: +60 9 514 3555 http://www.ttelectronics.com/customer-service-enquiry

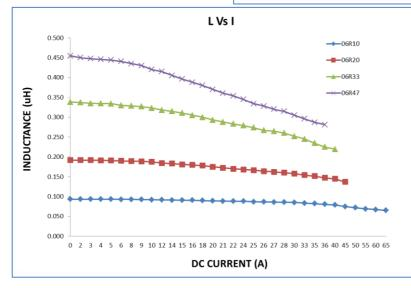
**Electronics** 

Model HA72T-06 Series

### Electrical Characteristic @ 25°C







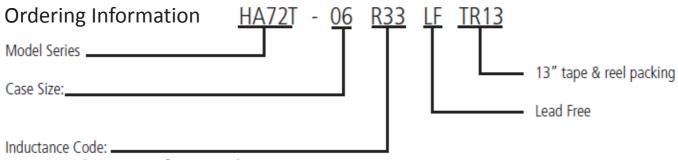
#### General Note

TT Electronics reserves the right to make changes in product specification without notice or liability. All information is subject to TT Electronics' own data and is considered accurate at time of going to print.



## Packaging / Ordering Information

| One reel (13")                | 2000 pcs  |
|-------------------------------|-----------|
| One shipping carton (6 reels) | 12000 pcs |



First 2 digits are significant. Last digit denotes number of trailing zeros. For values below 10µH, "R" denotes the decimal point.

General Note

TT Electronics reserves the right to make changes in product specification without notice or liability. All information is subject to TT Electronics' own data and is considered accurate at time of going to print. BI Technologies A-1445, Jalan Tanjung Api 25050 Kuantan Pahang Darul Makmur Malaysia Ph: +60 9 565 8888 Fax: +60 9 514 3555 <u>http://www.ttelectronics.com/customer-service-enquiry</u> Rev. 02 8.17

© TT Electronics plc