## PAGE

# **G4 Digital 16-Channel Header Connector Mounting Rack**

#### **Features**

- Marguires minimum panel space
- Built-in fuse tester
- Spare fuse on board
- For use with Optomux E1 or B1, Pamux B5, and mistic B100 brain boards
- Power indicator LED
- Works with Opto 22 PBSA/B/C power supply
- UL recognized, CSA certified, CE approved
- Uses a single 5, 15, or 24 VDC power supply for field power



### Description

The G4PB16H I/O mounting rack accommodates up to 16 G4 I/O modules. A header connector accepts a standard 50-pin cable, the Optomux<sup>®</sup> E1 or B1, Pamux<sup>®</sup> B5, or Mistic<sup>™</sup> B100 brain board for logic connections. Barrier strips with screw terminals provide the field and mounting rack power connections.

Insert and remove modules easily and quickly without disturbing field wiring. Modules are secured to the mounting rack with a threaded captive hold-down screw. The logic supply is fused with a 1A fuse.

### **Specifications**

Operating temperature	0 to 70 °C, 95% relative humidity, non condensing
Interface connectors	
Field:	Screw-type barrier strip accommodates up to 10 AWG wire
Control:	50-conductor header connector
Power:	Two-position screw terminal or Opto 22 PBSA/B/C Power Supply (Use with a 5.00 VDC +0.1 power source.)

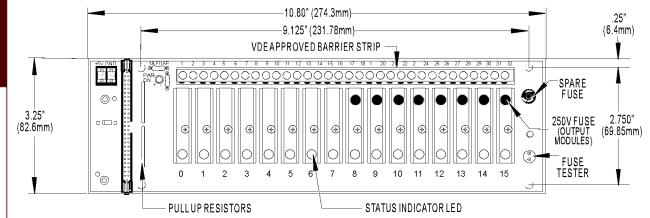
#### **Part Number**

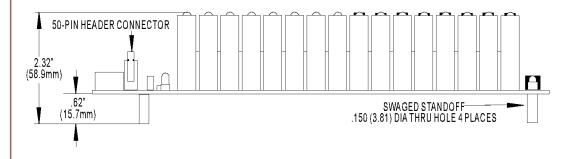
Part	Description
G4PB16H	G4 16-Channel Mounting Rack with Header Connector

### PAGE

### **G4 Digital 16-Channel Header Connector Mounting Rack**

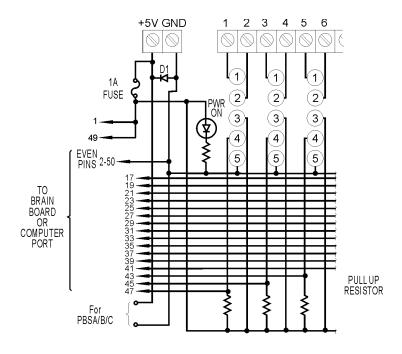
#### **Dimensions**





### **G4 Digital 16-Channel Header Connector Mounting Rack**

### **Connections**



Module Position	Control (Header Connector)	Field (Terminal Strip)
0	47	1 and 2
1	45	3 and 4
2	43	5 and 6
3	41	7 and 8
4	39	9 and 10
5	37	11 and 12
6	35	13 and 14
7	33	15 and 16
8	31	17 and 18
9	29	19 and 20
10	27	21 and 22
11	25	23 and 24
12	23	25 and 26
13	21	27 and 28
14	19	29 and 30
15	17	31 and 32

#### Notes:

- 1. Even pins on control connector are connected by etch to common.
- 2. +VCC and return connected to terminals marked +5V and GND.
- 3. At each module position on the field terminal strip, the lower number is always connected to pin 1 of the I/ O module.
- 4. Use only 5 VDC logic modules when using the mounting rack with a brain board.

### **More About Opto 22**

#### **Products**

Opto 22 develops and manufactures reliable, flexible, easy-to-use hardware and software products for industrial automation, remote monitoring, and data acquisition applications.

#### **SNAP PAC System**

Designed to simplify the typically complex process of understanding, selecting, buying, and applying an automation

system, the SNAP PAC System consists of four integrated components:

- SNAP PAC controllers
- PAC Project<sup>IM</sup> Software Suite
- SNAP PAC brains
- SNAP I/O<sup>™</sup>

#### **SNAP PAC Controllers**

Programmable automation controllers (PACs) are multifunctional, multidomain, modular controllers based on open standards and providing an integrated development environment.

Opto 22 has been manufacturing PACs for many years. The latest models include the standalone SNAP PAC S-series and the rack-mounted SNAP PAC R-series. Both handle a wide range of digital, analog, and serial functions and are equally suited to data collection, remote monitoring, process control, and discrete and hybrid manufacturing.

SNAP PACs are based on open Ethernet and Internet Protocol (IP) standards, so you can build or extend a system without the expense and limitations of proprietary networks and protocols.

#### **PAC Project Software Suite**

Opto 22's PAC Project Software Suite provides full-featured and cost-effective control programming, HMI (human machine interface) development and runtime, OPC server, and database connectivity software to power your SNAP PAC System.

These fully integrated software applications share a single tagname database, so the data points you configure in PAC Control<sup>TM</sup> are immediately available for use in PAC Display<sup>TM</sup>, OptoOPCServer<sup>TM</sup>, and OptoDataLink<sup>TM</sup>. Commands are in plain English; variables and I/O point names are fully descriptive.

PAC Project Basic offers control and HMI tools and is free for download on our website, www.opto22.com. PAC Project Professional, available for separate purchase, adds OptoOPCServer, OptoDataLink, options for Ethernet link redundancy or segmented networking, and support for legacy Opto 22 serial *mistic* M/O units.

#### **SNAP PAC Brains**

While SNAP PAC controllers provide central control and data distribution, SNAP PAC brains provide distributed intelligence for I/O processing and communications. Brains offer analog, digital, and serial functions, including thermocouple linearization; PID loop control; and optional high-speed digital counting (up to 20 kHz), quadrature counting, TPO, and pulse generation and measurement.

#### **SNAPI/O**

I/O provides the local connection to sensors and equipment.

Opto 22 SNAP I/O offers 1 to 32 points of reliable I/O per module,

depending on the type of module and your needs. Analog, digital, serial, and special-purpose modules are all mixed on the same mounting rack and controlled by the same processor (SNAP PAC brain or rack-mounted controller).

### Quality

Founded in 1974 and with over 85 million devices sold,
Opto 22 has established a worldwide reputation for highquality products. All are made in the U.S.A. at our
manufacturing facility in Temecula, California. Because we
do no statistical testing and each part is tested twice before leaving
our factory, we can guarantee most solid-state relays and optically
isolated I/O modules for life.

### **Free Product Support**

Opto 22's Product Support Group offers free, comprehensive technical support for Opto 22 products. Our staff of support engineers represents decades of training and experience. Product support is available in English and Spanish, by phone or email, Monday through Friday, 7 a.m. to 5 p.m. PST.

### **Free Customer Training**

Hands-on training classes for the SNAP PAC System are offered at our headquarters in Temecula, California. Each student has his or her own learning station; classes are limited to nine students. Registration for the free training class is on a first-come, first-served basis. See our website, www.opto22.com, for more information or email training@opto22.com.

### **Purchasing Opto 22 Products**

Opto 22 products are sold directly and through a worldwide network of distributors, partners, and system integrators. For more information, contact Opto 22 headquarters at 800-321-6786 or 951-695-3000, or visit our website at www.opto22.com.

www.opto22.com