Form 0254-120920

# **G4 Digital DC Output Module**

#### **Features**

- 4000 volts opticalisolation (transient)
- Built-in LED status indicator
- Logic levels of 5, 15, and 24 VDC
- Nemovable fuse
- Mobility to withstand one-second surge of 5 amps
- Operating temperature: -30 °C to 70 °C
- UL recognized, CSA certified, CE approved
- Passes NEMA Showering Arc Test (ICS 2-230)
- Meets IEEE Surge Withstand Specification (IEEE-472)



G4ODC5

### Description

Opto 22's G4 DC output modules are used to control or switch DC loads. Each module provides up to 4000 volts of optical isolation (transient) between field devices and control logic.

The G4ODC5MA is a special module featuring a manual-on/ manual-off/automatic switch, ideal for diagnostic testing of control applications.

Typical applications for DC output modules include switching loads such as DC relays, solenoids, motor starters, lamps, and indicators.

#### **Part Numbers**

Part	Description			
G4ODC5	G4 DC Output 5-60 VDC, 5 VDC Logic			
G4ODC5FM	G4 DC Output 5–60 VDC, 5 VDC Logic, Factory Mutual approved			
G4ODC5A	G4 DC Output 5–200 VDC, 5 VDC Logic			
G4ODC5AFM	G4 DC Output 5–200 VDC, 5 VDC Logic, Factory Mutual approved			
G4ODC5MA	G4 DC Output 5–60 VDC, 5 VDC Logic with Manual/Auto Switch			
G4ODC15	G4 DC Output 5-60 VDC, 15 VDC Logic			
G4ODC24	G4 DC Output 5-60 VDC, 24 VDC Logic			
G4ODC24A	G4 DC Output 5-200 VDC, 24 VDC Logic			

# **G4 Digital DC Output Modules**

# **Specifications**

	Units	G4ODC5 G4ODC5FM*	G4ODC5A G4ODC5AFM*	G4ODC5MA	G4ODC15**	G4ODC24**	G4ODC24A**
Maximum line voltage	VDC	60	200	60	60	60	200
Output voltage range	VDC	5–60	5–200	5–60	5–60	5–60	5–200
Key feature	_	_	_	Diagnostic switch	_	_	_
Current rating: At 45 °C ambient At 70 °C ambient	A A	3 2	1 0.55	3 2	3 2	3 2	1 0.55
Isolation input-to-out- put (transient): 1 ms 1 minute	volts	4000 1500	4000 1500	4000 1500	4000 1500	4000 1500	4000 1500
Off-state leakage at maximum voltage	mA	1	1	1	1	1	1
Control resistance (R <sub>c</sub> in schematic)	W	220	220	220	1 K	2.2 K	2.2 K
One-second surge	Α	5	5	5	5	5	5
Turn-on time	micro- seconds	100	100	100	100	100	100
Turn-off time	micro- seconds	750	750	750	750	750	750
Output voltage drop maximum peak	V	1.6	1.6	1.6	1.6	1.6	1.6
Nominal logic voltage	VDC	5	5	5	15	24	24
Logic voltage range	VDC	4–8	4–8	4–8	10.5–16	19.5–32	19.5–32
Logic pickup voltage	VDC	4	4	4	10.5	19.5	19.5
Logic dropout voltage	VDC	1	1	1	1	1	1
Logic input current at nominal logic voltage	mA	12	12	12	15	18	18
Temperature: Operating Storage	°C °C	-30 to +70 -30 to +85	-3- to +70 -30 to +85				

<sup>\*</sup> Part numbers ending in FM are Factory Mutual approved.

<sup>\*\*</sup> Not for use with Opto 22 brains.

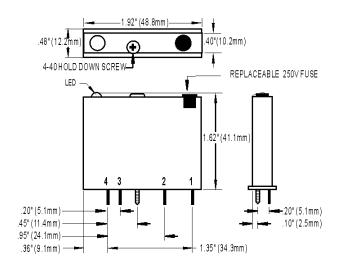
Form 0254-120920

## 3

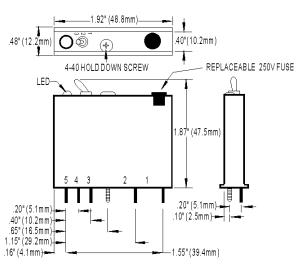
# **G4 Digital DC Output Modules**

### **Dimensions**

#### All Models Except MA

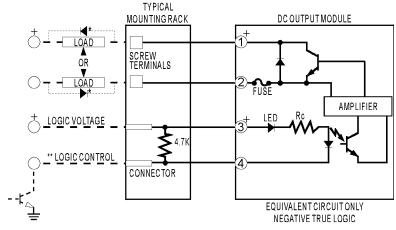


#### **MA Models**



### **Schematics**

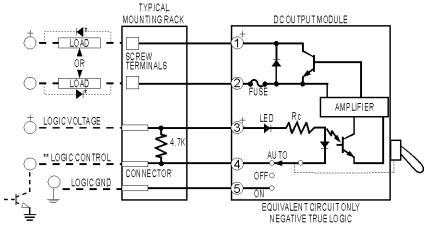
#### **All Models Except MA**



**G4 Digital DC Output Modules** 

- \* Commutation diode must be used on inductive loads. Typically, use diode IN4005.
- \*\* Control line is compatible with totem pole or tri-state output device.

#### **MA Models**



- \* Commutation diode must be used on inductive loads. Typically, use diode IN4005.
- \*\* Control line is compatible with totem pole or tri-state output device.

# **More About Opto 22**

#### **Products**

Opto 22 develops and manufactures reliable, flexible, easy-touse hardware and software products for industrial automation, energy management, remote monitoring, and data acquisition applications.

#### **OptoEMU Energy Management System**

The easy-to-use OptoEMU Sensor monitors electrical energy use in your facility and delivers detailed, real-time data you can see and analyze. The Sensor can monitor energy data from pulsing meters, electrical panels or subpanels, and equipment. View energy data online using a software service or incorporate the data into your control system for complete energy management.

#### **SNAP PAC System**

Designed to simplify the typically complex process of selecting and applying an automation system, the SNAP PAC System consists of four integrated components:

- SNAP PAC controllers
- PAC Project Software Suite
- SNAP PAC brains
- SNAP I/O

#### **SNAP PAC Controllers**

Programmable automation controllers (PACs) are multifunctional, modular controllers based on open standards.

Opto 22 has been manufacturing PACs for over two decades. The standalone SNAP PAC S-series and the rack-mounted SNAP PAC R-series both handle a wide range of digital, analog, and serial functions for data collection, remote monitoring, process control, and discrete and hybrid manufacturing.

SNAP PACs are based on open Ethernet and Internet Protocol (IP) standards, so you can build or extend a system easily, without the expense and limitations of proprietary networks and protocols.

#### **PAC Project Software Suite**

Opto 22's PAC Project Software Suite provides full-featured, cost-effective control programming, HMI (human machine interface) development and runtime, OPC server, and database connectivity software for your SNAP PAC System.

Control programming includes both easy-to-learn flowcharts and optional scripting. Commands are in plain English; variables and I/O point names are fully descriptive.

PAC Project Basic offers control and HMI tools and is free for download on our website, www.opto22.com. PAC Project Professional, available for separate purchase, adds OptoOPCServer, OptoDataLink, options for controller redundancy or segmented networking, and support for legacy Opto 22 serial  $mistic^{^{\top}}$  I/O units.

#### **SNAP PAC Brains**

While SNAP PAC controllers provide central control and data distribution, SNAP PAC brains provide distributed intelligence for I/O processing and communications. Brains offer analog, digital, and serial functions, including thermocouple linearization; PID loop control; and optional high-speed digital counting (up to 20 kHz), quadrature counting, TPO, and pulse generation and measurement.

#### **SNAPI/O**

I/O provides the local connection to sensors and equipment. Opto 22 SNAP I/O offers 1 to 32 points of reliable I/O per module, depending on the type of module and your needs. Analog, digital, and serial modules are all mixed on the same mounting rack and controlled by the same processor (SNAP PAC brain or rack-mounted controller).

## Quality

Founded in 1974, Opto 22 has established a worldwide reputation for high-quality products. All are made in the U.S.A. at our manufacturing facility in Temecula, California. Because we do no statistical testing and each part is tested twice before leaving our factory, we can guarantee most solid-state relays and optically isolated I/O modules for life.

# **Free Product Support**

Opto 22's California-based Product Support Group offers free, comprehensive technical support for Opto 22 products. Our staff of support engineers represents decades of training and experience. Support is available in English and Spanish by phone or email, Monday—Friday, 7 a.m. to 5 p.m. PST.

Additional support is always available on our website: how-to videos, OptoKnowledgeBase, self-training guide, troubleshooting and user's guides, and OptoForums.

In addition, hands-on training is available for free at our Temecula, California headquarters, and you can register online.

# **Purchasing Opto 22 Products**

Opto 22 products are sold directly and through a worldwide network of distributors, partners, and system integrators. For more information, contact Opto 22 headquarters at 800-321-6786 or 951-695-3000, or visit our website at www.opto22.com.

www.opto22.com