

1-phase filters FN 332

Performance EMI filter







- Rated currents from 1 to 10A
- Compact housing
- Solder or faston connection
- Optional overvoltage protection (Z type)

Approvals





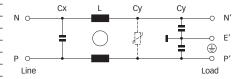




Technical specifications

Maximum continuous operating voltage:	250VAC, 50/60Hz
Operating frequency:	dc to 400Hz
Rated currents:	1 to 10A @ 40°C max.
High potential test voltage:	P -> E 2000VAC for 2 sec
	P -> N 760VAC for 2 sec
	P -> N 250VAC for 2 sec (Z types)
Temperature range (operation and storage):	-25°C to +100°C (25/100/21)
Flammability corresponding to:	UL 94V-2 or better
Design corresponding to:	UL 1283, CSA 22.2 No. 8 1986, IEC/EN 60939
Surge pulse protection (optional):	2kV, IEC 61000-4-5
MTBF @ 40°C/230V (Mil-HB-217F):	710.000 hours

Typical electrical schematic



Features and benefits

- FN 332 filters are designed for easy and fast chassis mounting.
- FN 352 filters are also available with integrated surge pulse protection to safeguard sensitive electrical equipment.
- All FN 532 single-phase filters provide a good attenuation performance, based on chokes with high saturation resistance and excellent thermal behavior.
- Chokes with high saturation resistance and high inductivity.
- Surge pulse protection.
- Two terminal options for soldering or faston connection.
- Custom-specific versions on request.

Typical applications

- Electrical and electronical equipment
- Consumer goods
- Household equipment
- Power supplies
- Office automation equipment
- Datacom equipment
- Industrial equipment auxiliary supply

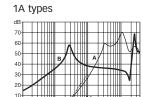
Filter selection table

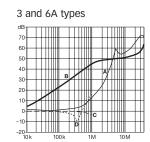
Filter*	Rated current	Leakage current**	Inductance	Capac	itance	Surge	Energy	Input	Output	Weight
	@ 40°C (25°C)	@ 230VAC/50Hz	L	Сх	Су	current	absorption	conn	ections	
								0	0	
	[A]	[µA]	[mH]	[nF]	[nF]	[A]	[J]			[g]
FN 332-1	1 (1.2)	340	10	15	2.2			-01	-05	65
FN 332-3	3 (3.6)	340	2	15	2.2			-01	-05	65
FN 332-6	6 (7.3)	340	8.0	15	2.2			-01	-05	65
FN 332-10A	10 (12)	340	0.5	15	2.2			-01	-05	70
FN 332Z-1	1 (1.2)	340	10	15	2.2	1200	26	-01	-05	65
FN 332Z-3	3 (3.6)	340	2	15	2.2	1200	26	-01	-05	65
FN 332Z-6	6 (7.3)	340	0.8	15	2.2	1200	26	-01	-05	65
FN 332Z-10A	10 (12)	340	0.5	15	2.2	1200	26	-01	-05	70


^{*} To compile a complete part number, please replace the -.. with the required I/O connection style (e.g. FN 332-1-061, FN 332Z-10A-05).

Typical filter attenuation

Per CISPR 17; A = $50\Omega/50\Omega$ sym; B = $50\Omega/50\Omega$ asym; C = $0.1\Omega/100\Omega$ sym; D = $100\Omega/0.1\Omega$ sym



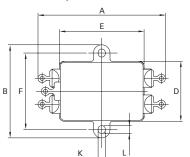


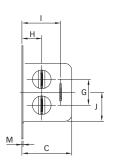


^{**} Maximum leakage under normal operating conditions. Note: if the neutral line is interrupted, worst case leakage could reach twice this level.

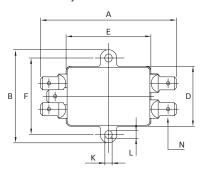
Mechanical data

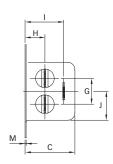
Connection style -01





Connection style -05





Dimensions

	Connection style -01	Connection style -05	Tolerances	
Α	61.6	65.6	±0.5	
В	45	45	±0.5	
С	24.8	24.8	±0.5	
D	28	28	±0.5	
E	40	40	±0.5	
F	37	37	±0.4	
G	12.5	12.5	±0.2	
Н	9.6	9.6	±0.2	
I	18.7	18.7	±0.5	
J	14	14	±0.5	
K	3.5	3.5		
L	3.9	3.9		
M	0.5	0.5		
N		6.3 x 0.8		

All dimensions in mm; 1 inch = 25.4mm Tolerances according: ISO 2768 / EN 22768