RECTANGULAR CONNECTORS

FCN-360 SERIES

■ FEATURES

- Many applications
 Various connectors are available for connection by
 means of soldering, wire wrapping, crimping, PC board
 mounting, and insulation displacement connection
 (IDC). The user can choose a plug and jack
 combination that best meet each application.
- Small size for high-density mounting The connectors are small with a contact and terminal pitch of 2.54 mm (0.100 in.) between pins and between rows and are thus well suited for high-density mounting.
- Sturdy shell guide Sturdy shell guides are used to prevent mismating and to protect the pins.
- Excellent cost performance Streamlined design and automated manufacturing, including use of partial solder plating, provide excellent cost performance.



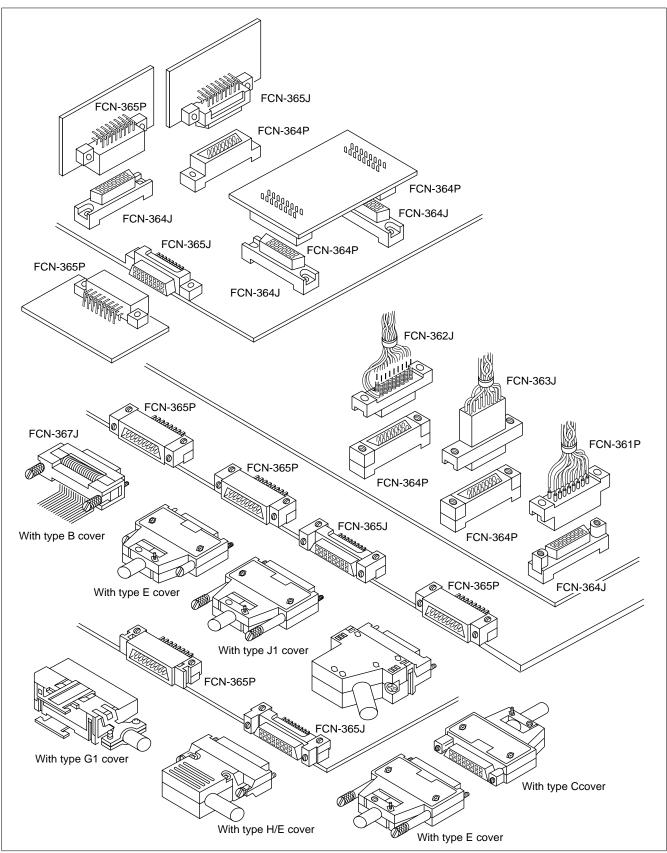
SPECIFICATIONS

	Item	Specification	
Operating to	emperature range	–55°C to +85°C	
Current Rat	ing	DC 3 A (IDC type: 1 A)	
Voltage Rat	ing	AC 250 V	
Contact res	istance	15 mΩ max. (DC 6 V, 0.3 A)	
Insulation re	esistance	1000 MΩ min. (DC 500 V)	
Dielectric wit	hstanding voltage	AC 500 V for 1 minute	
Insertion for	се	2.5 kg max. (8 contacts), 20 kg max. (64 contacts)	
Withdrawal	force	0.3 kg min. (8 contacts), 2.3 kg min. (64 contacts)	
	Soldering	φ0.60 mm (0.024 in.) max, AWG #23 or less	
	Wire-wrapping	φ0.32 mm (0.013 in.) to φ0.26 mm (0.010 in.), AWG #28 to #30	
Applicable wire	Crimping	Standard contacts ϕ 0.51 mm (0.020 in.) to ϕ 0.32 mm (0.013 in.), AWG #24 to #28, insulator ϕ 1.2 mm (0.047 in.) max. Contacts for thick wires ϕ 0.64 mm (0.025 in.) to ϕ 0.32 mm (0.013 in.), AWG #22 to #28, insulator ϕ 1.7 (0.067 in.) max.	
	IDC	Flat cable 1.27 mm (0.050 in.) pitch, AWG #28 (stranded wire), AWG #30 (solid wire)	
Applicable I	PC board	1.6 mm (0.063 in.) standard thick	

MATERIALS

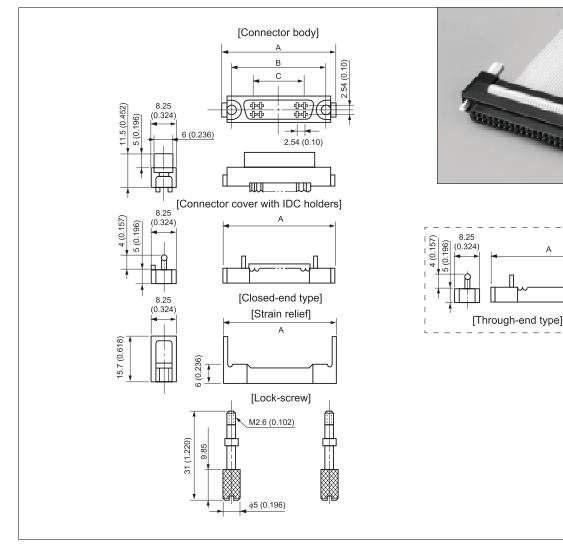
Item	Material
Insulator	Polyester (363J: PC94V-2)
Conductor	Copper alloy
Plating	Gold plating, silver plating

■ APPLICATION EXAMPLE



STREET, STREET

IDC TYPE (JACK) ■ DIMENSIONS



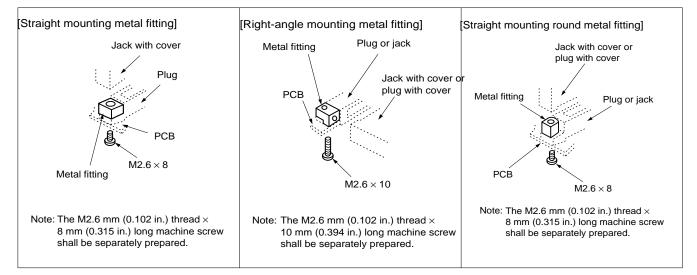
PART NUMBERS AND DIMENSIONS

Number of	Part n	umber	Dimensions: mm (in.)				
contacts	Through-end cover	Close-end cover	Α	В	D		
8	FCN-367J008-AU/H	FCN-367J008-AU/F	28.84 (1.135)	23.34 (0.918)	7.62 (0.3)		
16	FCN-367J016-AU/H	FCN-367J016-AU/F	39.0 (1.535)	33.5 (1.318)	17.78 (0.7)		
24	FCN-367J024-AU/H	FCN-367J024-AU/F	49.16 (1.935)	43.66 (1.718)	27.94 (1.1)		
32	FCN-367J032-AU/H	FCN-367J032-AU/F	59.32 (2.335)	53.82 (2.118)	38.1 (1.5)		
40	FCN-367J040-AU/H	FCN-367J040-AU/FW*	69.48 (2.735)	63.98 (2.518)	48.26 (1.9)		
48	FCN-367J048-AU/H	FCN-367J048-AU/F	79.64 (3.135)	74.14 (2.918)	58.42 (2.3)		
56	FCN-367J056-AU/H	FCN-367J056-AU/F	89.8 (3.535)	84.3 (3.318)	68.58 (2.7)		
64	FCN-367J064-AU/H	FCN-367J064-AU/F	99.96 (3.935)	94.46 (3.718)	78.74 (3.1)		

*: FCN-367J040-AU/F is superceded by partnumber FCN-367J040-AU/FW.

Unit: mm (in.)

ACCESSORIES MOUNTING SYLE



SELECTION OF METAL FITTINGS ACCORDING TO COMBINATION OF CONNECTORS AND COVERS

\sim	Jack			Cover mounting side								
			36	1J	36	2J	36	3J	36	4J	36	7J
Plug			With cover	Without cover	With cover	Without cover	With cover	Without cover	With cover	Without cover	With cover	Without cover
Metal	361P		FCN-360A4	FCN-360A5	FCN-360A4	FCN-360A5	FCN-360A4	FCN-360A5	FCN-360A4	FCN-360A5	_	FCN-360A5
fitting	362P	Metal fitting part	FCN-360A1	FCN-360A6	FCN-360A1	FCN-360A6	FCN-360A1	FCN-360A6	FCN-360A1	FCN-360A6	_	FCN-360A6
mounting side	364P	number	FCN-360A1	FCN-360A6	FCN-360A1	FCN-360A6	FCN-360A1	FCN-360A6	FCN-360A1	FCN-360A6	_	FCN-360A6
	365P	1	FCN-360A2	FCN-360A3	FCN-360A2	FCN-360A3	FCN-360A2	FCN-360A3	FCN-360A2	FCN-360A3	_	FCN-360A3

	Plug			Cover mounting side					
			361P		361P		364P		
Jack			With cover	Without cover	With cover	Without cover	With cover	Without cover	
	361J		FCN-360A4	FCN-360A5	—	FCN-360A7	_	FCN-360A7	
	362J		FCN-360A4	FCN-360A5	—	FCN-360A7	_	FCN-360A7	
Metal fitting	363J	Metal	FCN-360A4	FCN-360A5	—	FCN-360A7	_	FCN-360A7	
mounting	364J	fitting part number	FCN-360A4	FCN-360A5	—	FCN-360A7	_	FCN-360A7	
side	365J		FCN-360A10 (FCN-360A8)	FCN-360A9		FCN-360A9	_	FCN-360A9	
	367J		FCN-360A4	FCN-360A5	—	FCN-360A7		FCN-360A7	

Note: When the jack or plug without a cover (shaded part) is used, have $M2.6 \times 8$ mm machine screws ready inorder to tighten the connector.

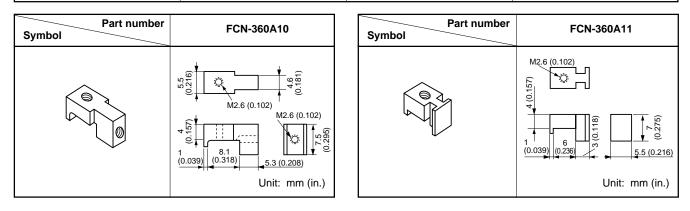
SHAPES AND DIMENSIONS OF METAL FITTINGS 1.Straight Mounting Metal Fittings

Shape	Part number Symbol	FCN-360A1	FCN-360A6
$\begin{array}{c} M2.6 (0.102) \\ \hline \\ $	A	5.3 (0.208)	6.3 (0.248)

2.Right-angle Mounting Metal Fittings

Shape	Part number Symbol	FCN-360A2	FCN-360A3
M2.6 (0.102) (2) (2) (2) (2) (2) (2) (2) (В	3 (0.118)	4 (0.157)
E → B ↓ ↓ € ↓ ↓ ↓ ↓ − C ↓ ↓ ↓ ↓ ↓ </td <td>С</td> <td>9 (0.354)</td> <td>10 (0.393)</td>	С	9 (0.354)	10 (0.393)

Shape	Part number Symbol	FCN-360A8	FCN-360A9
M2.6 (0.102) (G67:0) (G77:0)	В	5.3 (0.208)	6.3 (0.248)
$\begin{array}{c c} & & \\ \hline 0 \\ \hline 0$	C	13.3 (0.523)	14.3 (0.526)



3. Straight Mounting Round Metal Fittings

Shape	Part number Symbol	FCN-360A4	FCN-360A5	FCN-360A7
M2.6 (0.102)	D	7.1(0.279)	9.9 (0.389)	8.1 (0.318)

Fujitsu Components International Headquarter Offices

Japan Fujitsu Component Limited Gotanda-Chuo Building 3-5, Higashigotanda 2-chome, Shinagawa-ku Tokyo 141 8630, Japan Tel: (81-3) 5449-7010 Fax: (81-3) 5449-2626 Email: promothq@fcl.fujitsu.com	Europe Fujitsu Components Europe B.V. Diamantlaan 25 2132 WV Hoofddorp Netherlands Tel: (31-23) 5560910 Fax: (31-23) 5560950 Email: info@fceu.fujitsu.com
Web: www.fcl.fujitsu.com	Web: emea.fujitsu.com/components/
North and South America Fujitsu Components America, Inc. 250 E. Caribbean Drive Sunnyvale, CA 94089 U.S.A. Tel: (1-408) 745-4900 Fax: (1-408) 745-4970 Email: components@us.fujitsu.com Web: http://us.fujitsu.com/components/	Asia Pacific Fujitsu Components Asia Ltd. 102E Pasir Panjang Road #01-01 Citilink Warehouse Complex Singapore 118529 Tel: (65) 6375-8560 Fax: (65) 6273-3021 Email: fcal@fcal.fujitsu.com Web: http://www.fujitsu.com/sg/services/micro/components/

©2014 Fujitsu Components America, Inc. All rights reserved. All trademarks or registered trademarks are the property of their respective owners.

Fujitsu Components America or its affiliates do not warrant that the content of datasheet is error free. In a continuing effort to improve our products Fujitsu Components America, Inc. or its affiliates reserve the right to change specifications/datasheets without prior notice. Rev. July 2, 2014.