### Features/Benefits

- Momentary and maintained models
- PC and quick connect terminals
- Recessed bracket available prevents accidental actuation
- RoHS compliant
- Gold plated options available

#### **Specifications**

#### CONTACT RATING: D101, D102, D103, D105, D108, D201, D202, D203 GP (general purpose) 4 AMPS 125 VAC 50/60 Hz T85 10,000 cycles 2 AMPS 250 VAC 50/60 Hz T85 10,000 cycles R (resistive) 4 AMPS 30 VDC T85 10,000 cycles D501, D502, D503, D508, D601, D602, D608 GP (general purpose) 10 AMPS 125 VAC 50/60 Hz T85 10,000 cycles 5 AMPS 250 VAC 50/60 Hz T85 10,000 cycles R (resistive) 10 AMPS 30 VDC T85 10,000 cycles 0.4VA @ 20V AC/DC (gold plating) available upon request ELECTRICAL LIFE: 10,000 make-and-break cycles at full load. INSULATION RESISTANCE: 10<sup>9</sup> Ω min. DIELECTRIC STRENGTH: 1,000 Vrms min. @ sea level.

### Typical Applications

- Small appliances
- Computers and peripherals ۲
- Medical instrumentation



UL 61058-1

#### Materials

ACTUATOR & HOUSING: 6/6 nylon (UL 94V-2), color black, finish: matte.

MOVABLE CONTACTS: D10X and D20X Models: Copper, silver plated. D50X and D60X Models: Coin silver, silver plated.

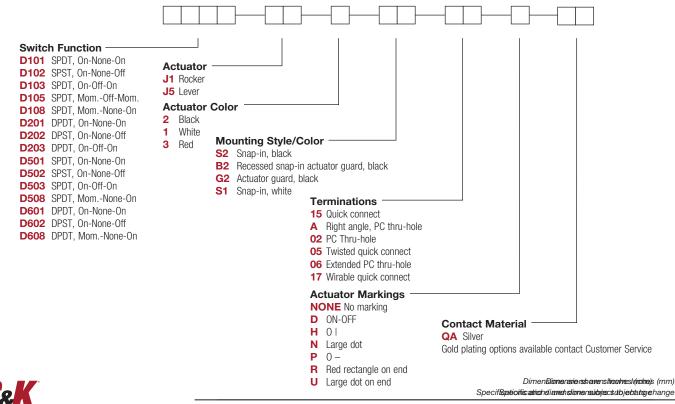
STATIONARY CONTACTS AND TERMINALS: Copper or brass, silver plated. Gold plating available.

CONTACT SPRING: Music wire or stainless steel. OPERATING TEMPERATURE: -30°C to +65°C

NOTE: Specifications and materials listed above are for standard switches For information on specific and custom switches, consult Customer Service Center.

### **Build-A-Switch**

To order, simply select desired option from each category and place in the appropriate box. Available options are shown and described on pages G-61 through G-64. For additional options not shown in catalog, consult Customer Service Center.

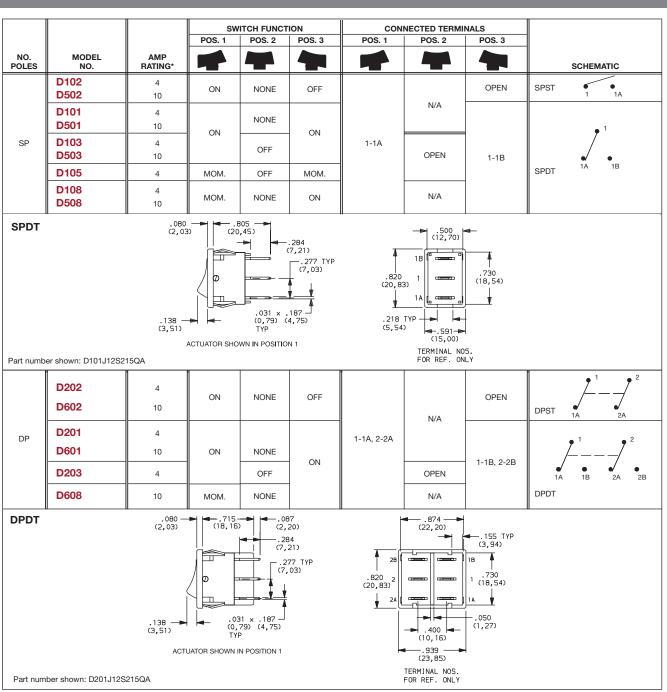




1

YYY

G



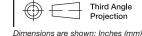
SWITCH FUNCTION

MOM. = Momentary \*AMP RATING: see G-60 See CONTACT MATERIALS, page G-64.

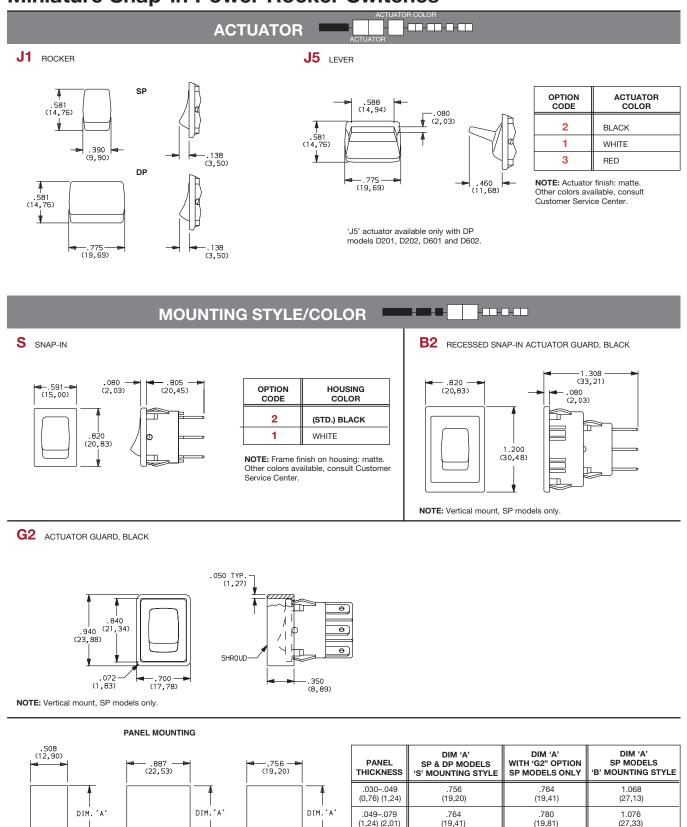








Dimensions are shown: Inches (mm) Specifications and dimensions subject to change



G

Projection Dimensions are shown: Inches (mm) Specifications and dimensions subject to change

Third Angle

www.ckswitches.com

(27,33)

1.092

(27,74)

n/a

 $\bigcirc$ 

(1,24) (2,01)

.079–.118

(2,01) (3,00)

SP MODELS

'B2' mounting style

SP MODELS

'S' & 'G2' mounting styles

DP MODELS

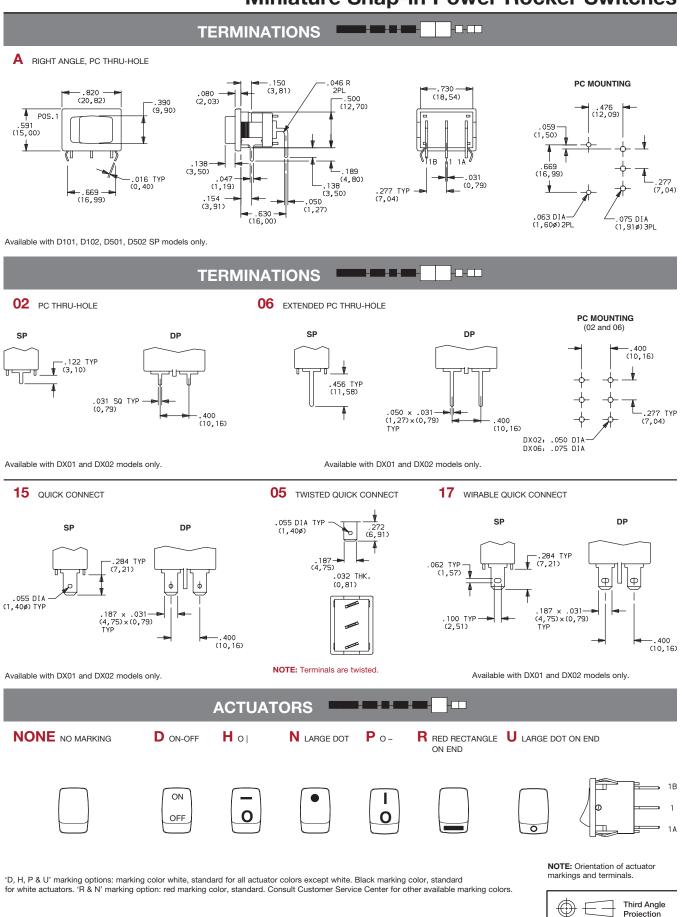
'S' mounting style

NOTE: Blank insert available for SP models only, see page G-64.

(19,41)

.780

(19.81)



**C**&K

Rocker

G

Dimensions are shown: Inches (mm)

Specifications and dimensions subject to change

		CONTA	CT MATERIA		
	OPTION CODE	CONTACT AND TERMINAL MATERIAL			RATINGS
	QA	SILVER <sup>1</sup>	2 AMPS 250 R (resistive) 4 AMPS 30 V D501, D502, D503, D508, D601, D602, D GP (general purpose) 10 AMPS 125 5 AMPS 250		/AC 50/60 Hz T85 10,000 cycles /AC 50/60 Hz T85 10,000 cycles DC T85 10,000 cycles
D50X and D60	X MODELS: Coin	II 20X MODELS: Copper, silver silver, silver plated. NALS: Copper or brass, silv	c <b>SN</b> us		VA @ 20V AC/DC Gold plated options avilable contact Customer Servi
sert ? Only					Recessed Actuator Guard, SP Only
		.820 (20,83) 	.080 (14,96) (12,76) (	.220	
ART NO. 57190200 BL/ aterial: Nylon 6/6 nish: Matte					<b>599D02000</b> BLACK Material: 6/6 Nylon Finish: Matte
ctuator Guard					PART NO. 216C00000 IP65 SPLASH PROOF RUBBER BOOT
<b>ART NO.</b> D4 <b>C22000</b> aterial: PBT therr nish: Matte	.940 (23,88) .0 (1,8	72 700 -	.780 (19,81)	.350 8,89)	748 (19.0) (14.0) -767 (20.0) -787 (24.3) (7.5) -787 (7.5)



Dimensions are shown: Inches (mm) Specifications and dimensions subject to change **P**ocker

G