

Telecom Tools

Bell-System Pliers Selection Chart

Bell-System Designation	Current Cat. No.
Type B Long-Nose	D301-6
List 1 Long-Nose	71980
Type B Short-Nose	D2291
Diagonal B-5	D245-5

Bell-System Designation	Current Cat. No.
Diagonal B V-Notch	D528V
Diagonal D-6	72192
8" B Sidecut	D213-8NE
9" B Sidecut	D213-9NE

Bell-System Designation	Current Cat. No.
C Pressing	D234-6
C Pressing	VDV026-049

Diagonal Bell-System Pliers - "W" & "V" Notches

- "W" notches to cleanly slit insulation.
- "V" notch at the hinge for quick insulation crushing.
- Tapered nose for easy working in confined areas and close tip cutting.

Cat.	Overall	Jaw	Jaw	Jaw	Cutting	Handle	Handle	Weight
No.	Length	Length	Width	Thickness	Knives	Finish	Color	(lbs.)
D528V	5-3/16" (132 mm)	13/16" (21 mm)	9/16" (14 mm)	3/8" (10 mm)	standard	plastic-dipped	red	.20



Diagonal Telephone Work Pliers – Type D-6

- Tapered nose for easy working in confined areas and close tip cutting.
- Convenient .030" and .045" stripping holes.
- "V" stripping notch in jaw for quick insulation slitting (Cat. No. 72192 only).
- Serrated behind the hinge to crush insulation.

Cat.	Overall	Jaw	Jaw	Jaw	Cutting	Handle	Handle	Weight
No.	Length	Length	Width	Thickness	Knives	Finish	Color	(lbs.)
72192	6-1/8" (156 mm)	13/16" (21 mm)	3/4" (19 mm)	7/16" (11 mm)	standard	plastic-dipped	red	.33

72192

Scotchlok® Connector Crimping Pliers

- Crimps and seats UR, UY, and UG connectors.
- Curved handles for greater control.
- Induction-hardened side-cutting knives for long life.





D234-6







URIDC

UY IDO

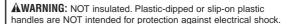
UG IDC

Cat. No.	Overall Length	Jaw Length	Jaw Width	Jaw Thickness	Knife Length	Handle Finish	Handle Color	Weight (lbs.)
D234-6	5-13/16" (148 mm)	1-3/32" (28 mm)	11/16" (18 mm)	3/8" (10 mm)	1/2" (13 mm)	plastic- dipped	yellow	.25
D234-6C*	5-13/16" (148 mm)	1-3/32" (28 mm)	11/16" (18 mm)	3/8" (10 mm)	1/2" (13 mm)	plastic- dipped	yellow	.25

^{*}Spring-loaded action for self-opening. Scotchlok® is a registered trademark of 3M.

All dimensions are in inches and (millimeters).

AWARNING: Always wear approved eye protection.




TLE IA

Connector Crimping Long-Nose Pliers

- Crimps UR/UY/UG insulation displacement connectors (IDC) – Scotchlok® type connectors.
- Grooved jaws for wire wrapping, looping and twisting.
- Cleanly strips 23 AWG and 24 AWG wire.
- Hot-riveted joint ensures smooth action and no handle wobble.
- Induction-hardened cutting knives for long life.
- Yellow plastic grips enhance comfort, visibility and allow quick identification.



VDV026-049



Knife Length	Point Thickness	Handle Finish	Handle Color	Weight (oz.)
0.44" (11 mm)	0.095 x 0.125 (2.0 x 3.0 mm)	plastic-dipped	yellow	4.5

Scotchlok® is a registered trademark of 3M Corporation.

Overall Length

(173 mm)

Cat. No

VDV026-049

Long-Nose Telephone Work Pliers - Stripping

Cleanly strips 22 (.34 mm²) to 24 (.25 mm²) AWG wire.

.Jaw

Length

2 00'

(51 mm)

- Convenient insulation crushing slot.
- Curved handles provide greater tool control.



Width

0.70

(18 mm)



D2291

Long-Nose Telephone Work Pliers – Type L1

- Knurled jaw tips for greater gripping power.
- Induction-hardened side-cutting knives for long life.
- Convenient .030" stripping hole.
- Curved handles provide greater tool control.





71980

Cat. No.	Туре	Overall Length	Jaw Length	Jaw Width	Jaw Thickness	Knife Length	Point Thickness	Handle Finish	Handle Color	Weight (lbs.)
71980	L1	6-5/8" (168 mm)	1-7/8" (48 mm)	11/16" (18 mm)	3/8" (10 mm)	1/2" (13 mm)	1/16" x 3/32" (1.6 mm x 2 mm)	plastic- dipped	yellow	.25

Jaw Thickness

0.38"

(10 mm)

Standard Long-Nose Pliers – Switchboard Work

- Cleanly strips 19 & 22 AWG wire.
- Induction-hardened, long-lasting cutting knives.
- Knurled jaws for sure wrapping and looping.
- Curved handles provide greater tool control.





D203-6H2

Cat. No.	Overall Length	Jaw Length	Jaw Width	Jaw Thickness	Knife Length	Point Thickness	Handle Finish	Handle Color	Weight (lbs.)
D203-6H2	6-5/8" (168 mm)	1-7/8" (48 mm)	11/16" (18 mm)	3/8" (10 mm)	1/2" (13 mm)	3/32" (2 mm)	plastic-dipped	yellow	.26

All dimensions are in inches and (millimeters).

AWARNING: Always wear approved eye protection.

AWARNING: NOT insulated. Plastic-dipped or slip-on plastic handles are NOT intended for protection against electrical shock.

Telecom Tools

Can Wrench



- Two tools in one; saves space in your pouch.
- One end opens telephone box fasteners, the other end tightens nuts on binding-post terminals.
- The 7/16" socket has a black finish and the 3/8" socket has a silver finish.
- Sockets are 1-1/4" (32 mm) deep to fit over long binding posts and are thin-walled for easy access into tight areas.
- Socket ends are color-coded for quick identification of socket sizes.
- Hex-socket design enables using a wrench to obtain extra torque.
- High-impact, break-resistant handle for long and dependable service.
- Sockets are heat-treated, alloy steel.

Cat. No.	Description	Length	Handle Diameter	Weight (lbs.)
68005	3/8" and 7/16" hex nut	7" (178 mm)	1" (25 mm)	.350

★WARNING: NOT insulated. Will NOT protect against electrical shock.

Bell System Type Wrench



3146B

- Similar to standard lineman's wrench, but with end openings sized to NEMA hardware specifications.
- Silver painted finish.

Cat. No.	Description	Length	Weight (lbs.)
3146B	Large end has 1-1/16" and 1-3/16" openings. Small end has 11/16" and 7/8" openings.	13" (330 mm)	1.76

Steel Strand Wire Pulling Grips

Bell System B, L, and H Chicago® Grips – 1628, 1659, 1684 & 1692 Series

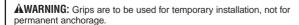
- All are equipped with chain, toggle and shackle keeps the grip from falling off of cable.
- 1659 5AT is similar to Bell-System type "B" Strand Puller. Designed to pull 1/4" (6.35 mm) figure-8 telephone cable. Also has serpentine jaw.
- 1684 5AT is identical to Bell-System type "L" Strand Puller.
- 1628 16AT is identical to Bell-System type "H" Strand Puller.

Cat. No.	Min. to Max. Cable Diameter inches (mm)	Jaw Length	Approx. Weight Each						
5,000 lbs. (2,268 kg) Ma	ximum Safe Load								
1659-5AT ("B" Strand Puller)	.20"37" (5.08 mm - 9.40 mm)	5" (127mm)	6.70 lbs. (3.03 kg)						
8,000 lbs. (3,629 kg) Ma	ximum Safe Load								
1684-5AT ("L" Strand Puller)	.218"550" (5.54 mm - 13.97 mm)	5" (127mm)	6.9 lbs (3.13 kg)						
1692-5AT ("L" Strand Puller)	.218"550" (5.54 mm - 13.97 mm)	5" (127mm)	6.6 lbs (3.00 kg)						
15,000 lbs. (6,803 kg) M	15,000 lbs. (6,803 kg) Maximum Safe Load								
1628-16AT ("H" Strand Puller)	.31"62" (7.87 mm - 15.75 mm)	7 1/4" (184 mm)	15.80 lbs (7.16 kg)						
*1692-5AT (larger clamping	g force than 1684-5AT)								

AWARNING: Do not exceed rated capacity.

 $\pmb{\triangle} \textbf{WARNING:}$ Always match proper size and type of grip to application.

▲WARNING: Before each use, clean jaw area and inspect grip for proper operation to avoid slippage.



AWARNING: When used on/or near energized lines, ground, insulate, or isolate grip before pulling.

All dimensions are in inches and (millimeters).

AWARNING: Always wear approved eye protection.

AWARNING: NOT insulated. Plastic-dipped or slip-on plastic handles are NOT intended for protection against electrical shock.

32





Serpentine Jaw