CR Series Round Single Pole Specialty Rocker Switches

Features/Benefits

- Round actuator and body
- Nice styling
- Multiple illuminated versions available
- IP65 splash proof rubber boot option

Typical Applications

- Appliances, small and large
- Office equipment
- Computers and peripherals
- Audio/Video equipment
- RoHS compliant





ւ**գլ**յու UL 61058-1

Specifications

CONTACT RATING:

16 AMPS @ 125 VAC, 10 AMPS @ 250 VAC. 16 AMPS @ 125 VAC, 10 AMPS @ 250 VAC.

ELECTRICAL LIFE: 10,000 make and break cycles at full load.

INSULATION RESISTANCE: $10^8 \Omega$ min.

DIELECTRIC STRENGTH: 1,500 VRMS @ sea level. OPERATING TEMPERATURE: -20°C to + 85°C

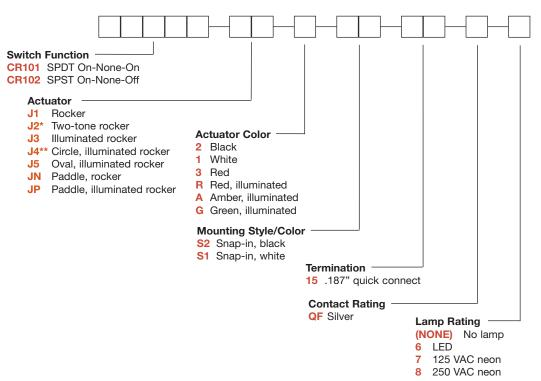
Materials

HOUSING AND ACTUATOR: 6/6 nylon (UL94V-2), matte finish. ILLUMINATED ACTUATOR: Polycarbonate, matte finish. CENTER CONTACTS: Silver plated, copper alloy. END CONTACTS: Silver plated AgSn0₂ln0₃. ALL TERMINALS: Silver plated, copper alloy.

NOTE: Specifications and materials listed above are for switches with standard options. For information on specific and custom switches, consult Customer Service Center

Build-A-Switch

To order, simply select desired option from each category and place in the appropriate box. Available options are shown and described on pages G-83 through G-85. For additional options not shown in catalog, consult Customer Service Center.



Refer to table on page 84 for actuator options.

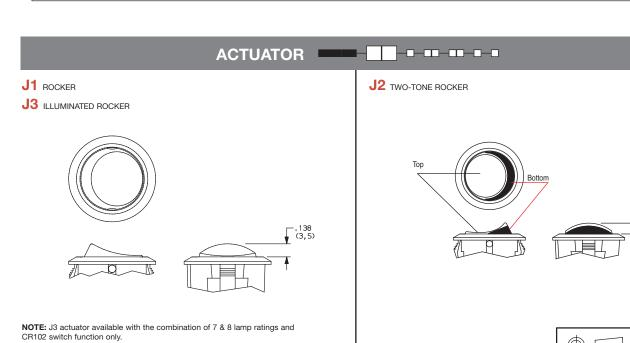


Dimensions are shown: Inches (mm) Specifications and dimensions subject to change

CR Series Round Single Pole Specialty Rocker Switches

_____ SWITCH FUNCTION

		SWITCH FUNCTION			CONNECTED TERMINALS			
		Pos. 1	Pos. 2	Pos. 3	Pos. 1	Pos. 2	Pos. 3	
							4	
NO. POLES	MODEL NO.	C&K	marking on oppos	ite side	C&K m	narking on opposite	side	SCHEMATIC
	CR101	ON	NONE	ON	2-3		2-1	1 2 3
	CR102	ON	NONE	OFF	-	N/A		OR For 7 & 8 Illuminated Versions
SP								1 2 +
			.906 DIA. (\$\phi23,0) .079—(2,0) 1 2	3030 (0,8)360 (7,1)	.421 (10,7) 079 (2,0) 890 (22,6) 	.780 DIA. (\$19,8)	086 DIA. (\$2,2)	



G-79



Dimensions are shown: Inches (mm) Specifications and dimensions subject to change

Third Angle Projection

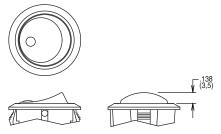




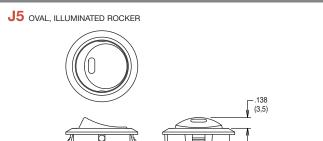
Round Single Pole Specialty Rocker Switches



J4 CIRCLE, ILLUMINATED ROCKER



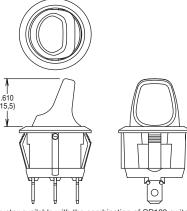
NOTE: Available with the combination of CR102 switch function and 7 & 8 lamp ratings only.



NOTE: Available with the combination of CR102 switch function and 6 lamp rating only.

JN PADDLE, ROCKER

JP PADDLE, ILLUMINATED ROCKER

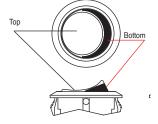


NOTE: JP actuator available with the combination of CR102 switch function and 7 & 8 lamp ratings only.

ACTUATOR COLOR

ACTUATOR	OPTION CODE	ACTUATOR COLOR		
	2	BLACK		
J1	1	WHITE		
	3	RED		
10 14	R	RED, ILLUMINATED		
J3, J4	Α	AMBER, ILLUMINATED		
J5, JP	G	GREEN, ILLUMINATED		

ACTUATOR	OPTION CODE	ACTUATOR COLOR		
		TOP	воттом	
	1	WHITE	RED	
J2	2	WHITE	BLACK	
02	3	RED	WHITE	
	4	BLACK	WHTE	
	5	BLACK	RED	

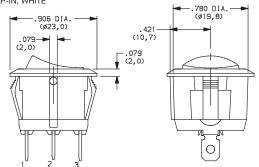


J2 actuator only

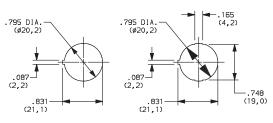
MOUNTING STYLE/COLOR

S2 SNAP-IN, BLACK

\$1 SNAP-IN, WHITE



PANEL MOUNTING



Panel thickness: 2.0 - 3.0 mm

Panel thickness: 0.7 - 3.0 mm



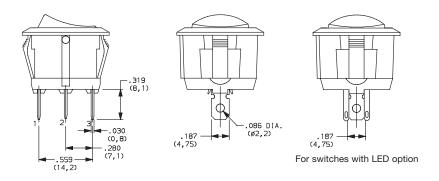
Dimensions are shown: Inches (mm) Specifications and dimensions subject to change



CR Series Round Single Pole Specialty Rocker Switches

TERMINATION ----

15 .187" QUICK CONNECT



CONTACT MATERIAL

OPTION CODE	CONTACT AND TERMINAL MATERIAL	RATINGS		
QF	SILVER	POWER	16 AMPS @ 125 VAC; 10 AMPS @ 250 VAC	c '91 2'us

^{*} Note: See Technical Data section of this catalog for RoHS compliant and compatible definitions and specifications.

LAMP RATING

(NONE) NO LAMP

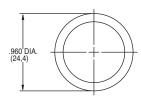
6 LED RATING @ 10 mA V_f=1.85V

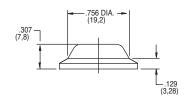
7 125 VAC 33kΩ NEON

8 250 VAC 150kΩ NEON

ACCESSORIES

377C00000 IP65 SPLASH PROOF RUBBER BOOT







Dimensions are shown: Inches (mm) Specifications and dimensions subject to change