CUI DEVICES

SERIES: CP130 | DESCRIPTION: PELTIER MODULE

FEATURES

- arcTEC[™] structure
- solid state device
- precise temperature control
- quiet operation



.....



MODEL	input	input	internal	output		output	
	voltage ¹	current ²	resistance ³	Qmax⁴		∆Tmax⁵	
	max	max	typ	T _h =27°C	T _h =50°C	T_h=27°C	т_ь=50°С
	(Vdc)	(A)	(Ω±10%)	(W)	(W)	(°C)	(°С)
CP13535	24.1	13	1.4	200	224	68	75

.....

1. Maximum voltage at ΔT max and T_h=27°C 2. Maximum current to achieve ΔT max 3. Measured by AC 4-terminal method at 25°C

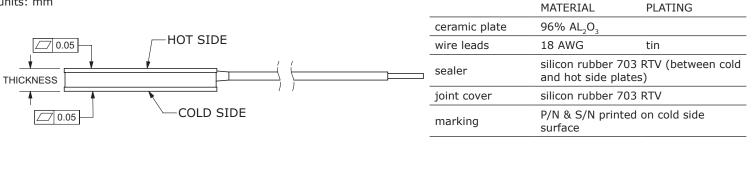
4. Maximum heat absorbed at cold side occurs at I_{max} , V_{max} , and $\Delta T=0^{\circ}C$ 5. Maximum temperature difference occurs at I_{max} , V_{max} , and Q=0W (ΔT max measured in a vacuum at 1.3 Pa)

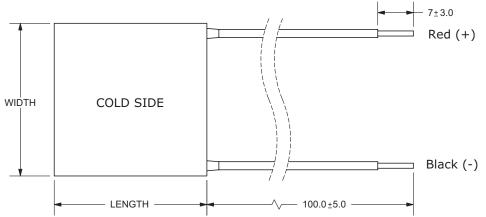
SPECIFICATIONS

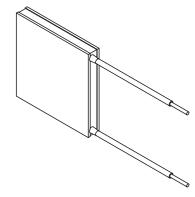
parameter	conditions/description	min	typ	max	units
solder melting temperature	connection between thermoelectric pairs	235			°C
assembly compression				1	MPa
hot side plate				80	°C
RoHS	yes				

MECHANICAL DRAWING

units: mm

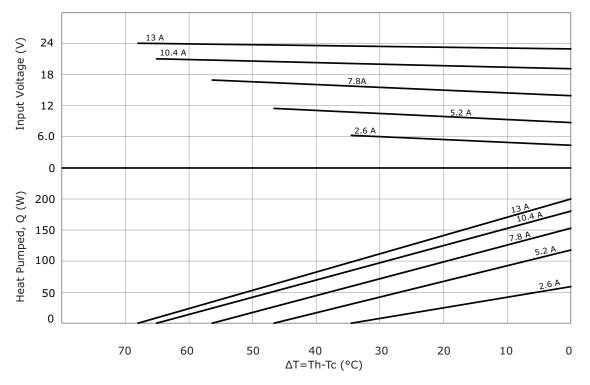




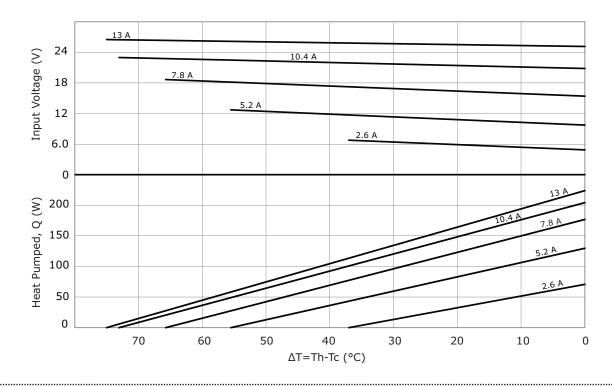


MODEL NO.	LENGTH (mm)	WIDTH (mm)	THICKNESS (mm)
CP13535	50 ±0.3	50 ±0.3	3.4 ±0.1

PERFORMANCE (Th=27°C)



PERFORMANCE (Th=50°C)



REVISION HISTORY

rev.	description	date
1.0	initial release	09/08/2016
1.01	updated performance curves	06/25/2018
1.02	changed thickness of CP13535	09/19/2018
1.03	brand update	10/30/2019
1.04	updated datasheet	11/30/2020

The revision history provided is for informational purposes only and is believed to be accurate.

CUI DEVICES

CUI Devices offers a one (1) year limited warranty. Complete warranty information is listed on our website.

CUI Devices reserves the right to make changes to the product at any time without notice. Information provided by CUI Devices is believed to be accurate and reliable. However, no responsibility is assumed by CUI Devices for its use, nor for any infringements of patents or other rights of third parties which may result from its use.

.....

CUI Devices products are not authorized or warranted for use as critical components in equipment that requires an extremely high level of reliability. A critical component is any component of a life support device or system whose failure to perform can be reasonably expected to cause the failure of the life support device or system, or to affect its safety or effectiveness.