MOISTURE SEALED LOW PROFILE LENSES FOR LEDS

LENSES



U.S. & Foreign Patents Issued and Pending

VERSATILITY

CLIPLITE[®] moisture sealed lenses, installed in a display panel, provide a moisture seal effective against splash and drip conditions. The lens can be used with either circuit board mounted or panel mounted LEDs. For PCB mounting applications the lens remains attached to the display or panel door while the LEDs are fixed to the PCB. The lens is ideal when used with the CONXRITE[®] connector for mounting the LED directly to the display panel.

BRIGHTNESS

 ${\rm CLIPLITE}^{\otimes}$ lenses utilize fresnel rings to increase apparent brightness and viewing angle up to 180 degrees with either diffused or nondiffused LEDs.

PROTECTION

 $\label{eq:cupulte} \begin{array}{l} {\sf CLIPLITE}^{\circledast} \mbox{ tests show it is an effective moisture seal in splash and drip conditions. In addition, the lens helps prevent IC failures caused by electrostatic discharge (ESD). A CLIPLITE <math display="inline">^{\circledast}$ mounted LED guards components from ESD up to 16 kV while affording the LED physical protection.

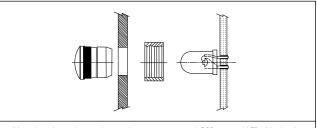
INSTALLATION

The CLIPLITE[®] lens is inserted through panel opening, retaining ring is then pressed into place compressing the seal. PCB mounted LEDs slide easily into lens allowing simple insertion or removal of the PCB. Panel mounting of the LED is accomplished with the CONXRITE[®] connector which also serves to compress the moisture sealing ring.

SPECIFICATIONS

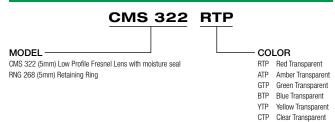
MATERIAL	Lens - Polycarbonate Ring - Polypropylene, Seal - J-Von (U.L. Listed Materials)
DESIGN	Low profile lenses with moisture seal.
TESTING	Environmental testing performed by Consolidated Labs, Inc. for moisture sealing, shock, vibration and standard operating temperatures. Meets NEMA 3 standards.
MOUNTING	Mounts through front of panel, compression of the seal is accomplished by pressing the retaining ring or CONXRITE [®] connector in place. 5mm (CMS 322), mounts in a 9/32" (7.2mm) hole on 3/8" centers. Panel thickness 1/32" to 1/8". Hole should be deburred but not chamfered. See specs. on page 19 for use with CNX connectors. For added security use RNG 268.

PANEL MOUNTED LENS WITH PCB MOUNTED LED

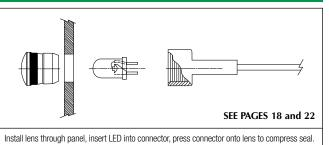


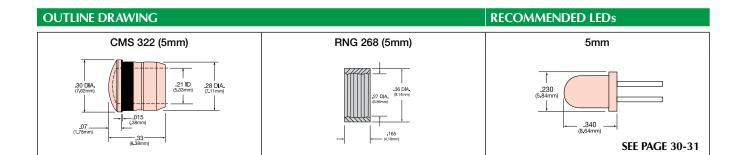
Install lens through panel, press ring onto lens to compress seal. PCB mounted LED slides into lens.

ORDERING CODES



PANEL MOUNTED LENS WITH CONXRITE[®] CONNECTOR





14