Rocker Switches



Bulgin's range of high quality rocker switches includes a huge choice of single and double pole options available in various sizes, colours, terminations, actuator types and ratings up to 16A, 250Vac, allowing for virtually any design configuration.

- Available types: Ultra-thin, Miniature, Twin unit, Miniature round and Standard
- Rating from 10A, 250V ac up to 20A, 277V ac
- Single & double pole variants available
- O Push-on, solder & PCB terminals
- O Illuminated and non-illuminated options
- High in-rush (ON-OFF types)
- Matching Indicators
- Splash resistant options
- Choice of bezel styles and sizes, panel cut-outs and actuators
- O Choice of switching circuits including 3 position



8800 Thinline Rocker Switches

10A 250Vac





Key Features

- O Ultra thin rocker switch
- Ratings up to 15A, 250Vac
- $\bigcirc \quad \text{Single and twin gang}$
- Panel cut out: Single 19.3 x 6.8 Twin 19.3 x 13.4

Approvals and specifications

10(6)A 250Vac T100 1E4 (10,000 Operations) 6(2)A 250Vac T100 5E4 (50,000 Operations) Inrush rating 10/50A 1E4 (10,000 Operations)

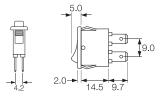
N. UL CSA 15A 250Vac (Twin unit is 10A 250Vac) UL CSA 125Vac 1/2hp UL 100°C, file E45221, CSA file LR10990

3mm contact gap.

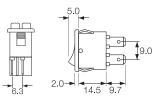
Terminal	Function	Rocker	Body	Body Colour	Rocker Colour
H	Switches are ON when pressed over terminal 1		A. Single pole Panel Cut Bezel → 6.2 ←	B Black	B Black
o 9.7	8800		174 175 21.0 21.0	R Red	R Red
т	ON - OFF Single pole		*Optional profile for orientation	W	W
2.6	Switches are ON when pressed over terminal 1 or 3		B. Single pole - Twin Panel Cut Bezel 9.9 17.4 17.5 13.4/ 13.5 15.5	White	White
X	8800		*Optional profile for orientation		
4.0 7.5	ON - OFF Twin pole		Panel thickness Dim X 0.75-1.2 19.1/19.2 1.25-1.99 19.3/19.4 2.00-3.00 19.7/19.8		
			Cut-outs must be punched in the direction of insertion		



8800VA (H terminals shown)



8800V/8800VA (H terminals shown)



Legend

Blank

132

Legend Colour

Blank

В Black

W

Options

Finish Matt finish only.

Colour
Call sales for custom colours.
A full range is available for large orders.

Legend printing Select from the examples or call sales for custom legends.



▼ X8800VA



ਚ X8800VA ਜ T8800VA - - -



ਚ X8800VA ਜ T8800VA - - -



☐ H8800V/H8800VA ☐ T8800V/T8800VA



T8800V/H8800VA T8800V/T8800VA

8500 Rocker Switches - Miniature

10A 250Vac Single & Double Pole





Key Features

- O Miniature rocker switch
- Ratings up to 15A, 250Vac
- O Single & double pole in same body size
- O Illuminated & non-illuminated
- Matching indicators
- Industry standard panel cut-out

- O Rotary and push button actuator options
- O Panel cut out: 19.3 x 12.9

Approvals and specifications

- (4)A 250Vac T125 IE4 (non lit types) 6(4)A 250Vac T125 5E4 (50,000 Operations) 10(6)A 250Vac T100 (lit types)
- **N.** UL CSA 15A Non Ind 250Vac, 14A Ind 250Vac, 10A 277Vac UL CSA 250Vac 1/2hp, 125Vac 1/4hp UL 105°C, (non lit) file E45221, CSA file LR10990

3mm contact gap.

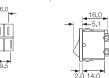
Terminal	Function	Rocker	Body	Body Colour	Rocker Colour	
H .8.5 0.8	18 — 28 30 — 40 ON OFF Switches are ON when pressed over terminal 1	Slotted for custom caps	B Standard body with terminal barrier Panel cut out Bezel A 21.0	B Black	B Black	
K	8500 ON - OFF Single pole (Jess terminals 1a & 2a)	R Semi-rotary (not lit)	12.9	R Red	R Red	
2.6	8503	Paddile lever (not lit)	BC Body without terminal barrier Panel cut out Bezel 21.0	W White	W White	
3.2 2.6 2.8 × 0.8 Right angle version of K terminal available on SKO only	ON (lit) - OFF Single pole	Curved (not lit) Curved (lit)	12.9 15.0 Dimensions for snap-in fixing Panel thickness Dim X 0.75-1.25 19.1/19.2 1.25-2.00 19.3/19.4 2.00-3.00 19.7/19.8			
R	ON - OFF Double pole	X Two colour (not lit)	Cut-outs must be punched in the direction of insertion			
1.5 4.5 1.5 4.5 1.5 4.5 1.5 4.5	8553 ON (lit) - OFF Double pole	A Softline lens				
T	8580 Available with H terminals only					
R1.0 3.5 8.5 +/- 0.4 Solder	Indicator 11 6 UL/CSA E63363	Push button operation (8500 only) See drawing opposite				



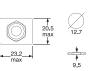
"B" body with barrier for H, T and K terminals



"BC" body w/o barrier primarily for L or R terminals (can be used for all terminals)



'PO' Actuator and body - push button function (8500 only)





Insert Colour	Lamp Voltage	Legend	Legend Colour	Options
X Rocker Only	Blank	Blank	Blank	Finish Matt finish only. Colour Call sales for custom colours. A full range is available for
R Red	2 125V Neon	076	B Black	large orders. Legend printing Select from the examples or call sales for custom legends. Lamp voltage
W White	3 250V Neon		W White	Call sales for details of available voltages. Protective cover L167 Snaps on to bodies with V or X style rockers and A lens. This reduces panel thickness by 0.8mm.
Leave blank for other Rocker types	7 12V Filament			
	8 24V Filament			



H8500VB - - -



т H8550VB - - -т T8550VB - - -



ਰ H8550HB - - -[□] T8550HB - - -





TH8550XB - - - H8550RB Semi-rotary TH8500PO - - - TR550XB - - - A splash proofing Pushbutton A splash proofing option







TH8580AB - - -

8600 Rocker Switches - Miniature

10A 250Vac Single & Double Pole





Key Features

- O Miniature rocker switch
- Ratings up to 16A, 250Vac
- O Single & double pole
- ON/OFF, C/O, biased and centre off switching
- O Push on, solder and PCB terminals
- Illuminated and non illuminated
- Matching indicators
- O Panel cut out single: 19.3 x 12.9 double: 19.3 x 21.9

Approvals and specifications

3 10(4)A 250Vac T90 (unless noted below)

91. UL CSA See ratings below UL 65°C, file E45221, CSA file LR10990

3mm contact gap except where marked μ.

Terminal	Function	15 AL	Rocker	Body	Body Colour
H	Approvals & ratings vary with function 1,2,3	ON OFF Switches are ON when pressed over terminal 3	V Curved	B Single pole Panel cut out Bezel	B Black
4.8×0.8	8600 10(4)A 16A 250V, 10A 277V 1/2HP 277V,1/4HP 125V ON- OFF	8650 10(4)A 10A 277V 1/2HP 277V,1/4HP 125V ON- OFF	V Curved (iit)	12.9 Single Pole dimensions for snap-in fixing	R Red
T	8601 6(1)A 16A 250V, 6A 277V ON - OFF (momentary ON)	8651 + ::: 6(1)A 6A 277V ON · OFF (momentary ON)	Slotted for actuator (8600 and 8610 only)	Panel thickness Dim X 0.75-1.25 19.1/19.2 1.25-1.99 19.3/19.4 2.00-3.00 19.7/19.8 B (Double Pole) with terminal barrier	W White
02.2 6.4 3.5 x 0.8 Solder	8602 10A 6A 277V ON - OFF (momentary OFF)	8652 10(4)A 6A 277V ON - OFF (momentary OFF)	Slots for srap-in European	BC (Double Pole) w/o terminal barrier Panel cut out Bezel	
3.7	N/A ON-OFF	8653 10(4)A 6A 277V ON - OFF Lit	Flat Indicator only (Single pole)	Double Pole dimensions for snap-in fixing Panel thickness Dim X 0.75-1.24 19.1/19.2 1.25-1.99 19.3/19.4 2.00-3.00 19.7/19.8	
PCB 0.8Sq	8610 6(1)A 10A 277V 1/2HP 277V,1/4HP 125V CN - CN	8660 :::::::::::::::::::::::::::::::::::		Cut-outs must be punched in the direction of insertion	
Double Pole switches with "2" terminals are supplied without terminal barriers	8611 6A 277V ON - ON (momentary 1 side)	8661 6A 277V ON - ON (momentary 1 side)			
	8620 μ ····	8670 µ ::□::			
	8630	N/A			









Rocker Colour	Lamp Voltage	Legend	Legend Colour	Options
Lit (DP) A Amber	— Blank	— Blank		Finish Matt finish only. Colour Call sales for custom colours. A full range is available for large orders.
C Clear	2 125V Neon	076	B Black	Legend printing Select from the examples or call sales for custom legend. Lamp voltage Call sales for details of available voltages. Blanking plate A8634FB
G Green	3 250V Neon		W White	Dummy unit to fill unused panel holes. Single pole size only. Protective covers L167 for SP L180 for DP Snap on to bodies with V rocker or F lens. This reduces panel thickness by 2.2mm.
R Red	7 12V Filament			Single Pole options
Lit (DP)	8 24V Filament			Most switches shown can have single pole switching in double pole bodies.

Examples



B Black









⊞H8600VB - - -∀T8600VB - - -



ੰ H8630FB - - -ਓ T8630FB - - -



■ H8650VB - - -▼ T8650VB - - -



⊞ H8660VB - - -♥ T8660VB - - -



ਚ H8653VB - - -ਓ T8653VB - - -

8620 & 8670 Rocker Switches

3 Positions - 10A 250Vac











Key Features

3 position miniature rocker switch

O Panel cut out:

single: 19.3 x 12.9

double: 19.3 x 21.9

- Ratings up to 15A, 250Vac
- O Single & double pole
- O Centre off switching
- Push on, solder and PCB terminals
- Matching indicators

Approvals and specifications

**UL CSA 15A 277Vac (Single pole)

UL CSA 250Vac 1/2hp (Single pole)

UL CSA 125Vac 1/4hp (Single pole)

UL CSA 10A 277Vac (Double pole)

UL CSA 277Vac 1/2hp (Single & Double pole)

UL 90°C, file E45221, CSA file LR10990

μ contact gap.

Terminal	Function	Rocker	Body	Body Colour	Rocker Colour
H 8.5 4.8 × 0.8	8620 ON - OFF - ON Single pole	V Curved	B Single pole Panel thickness 0.75-1.24 1.25-1.99 2.00-3.00 19.7/19.8	B Black	Lit (DP) A Amber C Clear
02.15	1a 2a 3a	Slotted for actuator (8620 only)	B Single pole - Twin	White	Green Red
X 4.0 \$\int \text{8.0} \\ PCB 0.8sq Double pole switch-	ON - OFF - ON Double pole		Panel thickness Dim X 0.75-1.24 19.1/19.2 1.25-1.99 19.3/19.4 2.00-3.00 19.7/19.8		Lit (DP) B Black
es with X terminals are supplied without terminal barriers			Cut-outs must be punched in the direction of insertion		Red W White









spacing Terminal spacing pole centres 10.2 between pole ce

Lamp Voltage	Legend	Legend Colour	Options
Blank	— Blank	Blank	Finish Matt finish only. Colour Call sales for custom colours.
2 125V Neon	076	B Black	A full range is available for large orders. Legend printing Select from the examples or call sales for custom legend. Lamp voltage
3 250V Neon		W White	Call sales for details of available voltages. Blanking plate A8634FB Dummy unit to fill unused panel holes. Single pole size only. Protective covers L167 for SP L180 for DP Snap on to bodies with V rocker or F lens. This reduces panel thickness
7 12V Filament			by 2.2mm.
8 24V Filament			Single Pole options Most switches shown can have single pole switching in double pole bodies.

1250 Rocker Switches

10A 250Vac











Key Features

- Standard rocker switch
- O Double pole in single pole body
- O Snap in or sub panel mount
- Integral terminal barrier
- O Push on or PCB terminals
- Panel cut out: 27.2 x 12.4 (snap in) 26.3 x 12.4 (sub panel mount)

Terminal	Function	Rocker	Body	Body Colour	Rocker Colour	
C	2a 2 ta 1 On when pressed over terminal 1	A Curved	Panel cut-out Bezel Sub-panel Facia 13.0 13.0 13.0 13.0 13.0 13.0 13.0 13.0	B Black	B Black	
€.3 × 0.8	1250 2a 2 1a 1 ON - OFF Double pole Poles are 9.0mm between centres.	Shown in N body	Panel thickness Dim X 0.75-1.24 26.1/26.2 1.25-1.99 26.3/26.4 2.00-3.00 26.7/26.8	W White	W White	
X 5.2	0n when pressed over terminal 1	Shown in P body	Panel cut out Panel cut out 27.2/ 27.3 29.5 Panel thickness		G Grey	
(N body only)	1250SP 1a • 1 ON - OFF Single pole		0.75-3.00 Cut-outs must be punched in the direction of insertion			



Approvals and specifications

15

10(6)A 250Vac T100 6A 400Vac T100 1A 30Vdc

91/8

UL CSA 10A 250Vac UL CSA 16A 250Vac Resistive UL CSA 125Vac 1/2hp UL CSA 1A 30Vdc UL 100°C, file E45221, CSA file LR10990

3mm contact gap

Dimensions

1250AN



1250AN (C terminals shown) (X terminals shown)



Terminal spacing 10.2 between pole centres

1250AP (C terminals shown)



Terminal spacing 10.2 between pole centres

Legend	Legend Colour	Options
 Blank	Blank	Finish Matt finish only. Colour Call sales for custom colours. A full range is available for large orders.
085	B Black	Legend printing Select from the examples or call sales for custom legend.
	W White	

6000 SP Splash Resistant Rocker Switches





Key Features

- Ratings up to 20A, 277Vac
- O Positive switch action
- Distinctive styling
- Illuminated & nonilluminated
- Single pole
- Panel cut out: 30.1 x 11.1mm

Approvals and specifications

3 European 16(4)A 250Vac T125, 10A 400Vac T125

UL = 20A 277Vac, 1 1/2HP 250Vac 1HP 125Vac CSA = 20A 277Vac, 1HP 125Vac, 1/2HP 125Vac

3mm contact gap with Positive Break switching. Call factory for IP details.

Vary with Function

Approvals & ratings vary with function ON OFF Switches - ON when pressed over terminals 3.



Terminal	Function	Rocker	Body	Body Colour	Rocker Colour	Lamp Voltage
C	6000 ON - OFF	Softline Matt	Panel out-out ** Bezel R2,0 R2,0 R30,0 R31,5	B Black	Lit (DP) A Amber	Blank
€.3 x 0.8	6001 o ON - OFF (momentary ON)		Cut-outs must be punched in the direction of insertion	W White	C Clear	2 125V Neon
H	6002 ON - OFF (momentary OFF)	Softline Matt			G Green	3 250V Neon
9.7 4.8 x 0.8	6003 • • • • • • • • • • • • • • • • • • •	P Lit window Matt			R Red	5 12Vdc LED (P Rocker)
S	6008 ON - OFF Lit (Unswitched neutral)				Lit (DP) B Black	6 24Vdc LED (P Rocker)
Screw & Clamp N/A for assemblies with 3 terminals	6009 ON - OFF (momentary ON) Lit (Unswitched neutral)				R Red	7 12V Filament
	6010 on-on				W White	8 24Vdc Filament
	ON - ON (momentary 1 side)					



Integral Splash Resistance



Current carrying parts are protected from moisture.
Droplets which may enter the switch are channelled out through ports in the switch body.
For IP65 see options below

Dimensions



Panel thickness L 0.75 to 2.5mm
"For cut-out details on momentary switches call sales

Legend	Legend Colour	Options
 Blank	— Blank	G74 Protective Cover
1223	B Black	Finish Matt is standard. Colour Call sales for custom colours. A full range is available for large orders.
	W White	Legend printing Select from the examples or call sales for custom legends. Lamp voltage Call sales for details. Protective cover A snap on cover is available (add G after body code), this reduces panel thickness by 2mm.
		Panel sealing washer W46 is available, this reduces panel thickness by 1.2mm. Covers are not suitable for momentary types. For all options call the factory







चC6000AL - - -



ॼ C6010AL - - -



© C6003AL - - -



□ C6003PL - - -



L--- TC6030AL---

6050 DP Splash Resistant Switches & Twin Switches - 16A 250Vac





Key Features

- Ratings up to 20A, 277V ac
- O Positive switch action
- O Distinctive styling
- O Illuminated & non-illuminated
- O Double pole

- O DC LED Illumination Avaliable
- O Panel cut out: 30.1 x 22.2mm

Approvals and specifications

- & European 16(4)A 250Vac T125, 10A 400Vac
- **N**® UL CSA (except 6054 & 6055 Swtiches) 20A 277Vac, 250Vac 11/2hp, 125Vac 1hp

UL 100°C, file E45221, CSA file LR10990

3mm contact gap with Positive Break switching.

Terminal	Function	Rocker	Body	Body Colour
С	6050 609	59 A	L	Lit (DP)
<u> </u>	ON - OFF (Moment	Softline Matt	Double Pole Panel cut-out ** Bezel	A
9.7	solater (moment	ad light	22.1/22.2 F2.0 + 25.0 +	Amber
6.3 x 0.8	ON - OFF		30.0/30.1	С
	(momentary ON)	A		Clear
н	6052 ↓::::	Softline Matt	Twin units Contact sales for information on	G
,,,,,,,,,	ON - OFF (momentary OFF)		splash resistance and IP ratings	Green
9.7	6053		30.0/	D
↓ ♦ 4.8 × 0.8	ON - OFF Lit			R Red
	6054	Lit window Matt		
	t: T-0			Un-Lit (DP)
S	ON - OFF (momentary ON) Lit			В
9.7	6055	Lit window		Black
□ □ □ □	ON - OFF (Single pole) (momentary ON)			
Screw & Clamp N/A for assemblies with 3 terminals	Lit			R Red
	6056 .~.⊚:			
	ON - OFF (Single pole) Isolated light			W White
	6057			
	ON - OFF			
	Isolated light 6058			
	•~°			
	ON - OFF (Single pole) Lit			



Integral Splash Resistance



Current carrying parts are protected from moisture. Droplets which may enter the switch are channelled out through ports in the switch body.

For IP65 see options below

Dimensions



Panel thickness L 0.75 to 2.5mm

** For cut-out details on momentary switches call sales

Terminal spacing - Poles 10.5 between centres

Vary with Function

Approvals & ratings vary with function ON OFF Switches - ON when pressed over terminals 3 & 6.



Rocker Colour	Lamp Voltage	Legend	Legend Colour	Options
B Black	 Blank	— Blank	 Blank	G74 Protective Cover
R Red	2 125V Neon	1223	B Black	Finish Matt is standard. Colour Call sales for custom colours. A full range is available for large orders. Legend printing
W White	3 250V Neon		w	Select from the examples or call sales for custom legends. Protective cover The 6050 series is a water through design. For a higher level of sealing, a snap on cover is available (add G after
	5 12Vdc LED (P Rocker)		White	body code). This reduces panel thickness by 1mm.
	6 24Vdc LED (P Rocker)			Panel sealing washer W42 is available. This reduces panel thickness by 1.00mm. Covers are not suitable for
	7 12V Filament			momentary types. IP Ratings Call the sales for details. Terminal Link P1067 connects the poles of a double pole switch or twin unit.
	8 24Vdc Filament			# Mounting orientation may affect IP rating.

Examples





TC6053AL - - -



च C6053PL - - -







□ C6000A/C6000AL □ C6003P/C6003PL □ C6003P/C6030AL

1500 Standard & 1300 High Inrush Switches 150A to EN61058-1 and 16A 250Vac





Key Features

- Standard rocker switch
- Non-illuminated
- 150A inrush
- Choice of switching circuits including 3
- O Choice of bezel styles
- O Choice of panel cut outs

- Matching indicator
- O Single pole
- O Splash resistant option
- O DC LED Illumination Avaliable for "P" Rocker
- Panel cut out 'A' style: 27.3 x 12.3mm

Approvals and specifications

1500 Series 16(4)A 250Vac T125

N. UL CSA 16A Non Ind 250Vac, (2 posn) 250Vac 1hp, 125Vac 1/2hp, (3 posn) 250Vac 1/2hp, 125Vac 1/4hp 1330 36Vdc 14A 1350 72 Vdc 7A 1500 & 1510 14 Vdc 10A UL 85°C, file E45221, CSA file LR10990

In house test:

10A 24Vdc-Indicative rating only

1300 series 16(6)A 250Vac T125 5E4 (50,000 Ops.) 150A Inrush to EN61058-1

Terminal	Function	Rocker	Body	Finish	Body Colour	Rocker Colour
C	Standard 1500	A Softline Matt	Panel cut-out Bezel Cut-outs must be punched in the direction of insertion	M Matt	B Black	Un-Lit
6.3 × 0.8	1501 HP rating N/A ON - OFF (momentary ON)	B Splash resistant (with Arcshield) Matt	A 27.2 27.3 12.2/12.3 F14.0 Gloss or Matt	G	R Red	Black
9.1	1502 HP rating N/A ON - OFF (momentary OFF)	Slotted (for custom	B 30.0 F3.5 33.4	Gloss Applies to both Rocker & Body		R Red
4.8 × 0.8*	1510 µ HP rating N/A ON - ON	Adaptors) not momentary	Matt only		W White	W White
2.0	1511 μ HP rating N/A ON - ON (momentary 1 side)	Curved Matt or gloss	L 30.0 30.1 30.1 11.0/11.1 ►14.0 ►			Lit
2.8 × 0.8*	1520 μ 125V & 250V 1/2 HP H terminal rated T100 only ON - OFF - ON	Splash resistant (with Arcshield) Matt	Q 28.2 R1.6 30.2			A Amber
Ø2.1 7.0 Solder	1521 µ HP rating N/A H terminal rated T100 only	Two colour Matt ON - OFF only (not momentary)	Gloss or matt 1			C Clear
U 3.2 3.2	ON - OFF - ON (momentary 1 side) 1522 µ HP rating N/A	Flat lens Gloss (0430 only)	14.0/14.1 ► 17.0 ►			G Green
Ø2.17 T Right angle "T" solder terminal	H terminal rated T100 only ON - OFF - ON (momentary 2 sides)	Softline lens Matt (0430 only) as F but with raised profile	T 28.2 R1.6 30.2 28.3 Natt only			R Red
X (2.1) ± (3.2)	0430 HP rating N/A H terminal rated T100 only	·				
PCB 0.8Sq* *N/A for 1300 series	High Inrush 1300 ON - OFF					



UL CSA 20A 250Vac 1hp, 125Vac 1/2hp UL 85°C, file E45221, CSA file LR10990

In house test:

20A 24Vdc-Indicative rating only

BioCote antimicrobial additive. Independently verified to ISO22196:2007.

3mm contact gap except if marked μ .

Dimensions



Panel thickness

* For cut-out details on momentary switches call sales

Splash Resistance

1500 W and B splash resistant options

Feather edge seals and a close fitting collar protect current carrying parts from moisture.

B option has Hytrel collar/seals for enhanced protection.



1300 High inrush, positive break switching
The 1300 series mechanism ensures contact welds formed at switch-on are positively separated by the plunger tube acting directly on the step in the moving contact.

Lamp Voltage	Insert Colour	Legend	Legend Colour	Options
— Blank	— Blank	— Blank	— Blank	Finish Matt is standard. Colour Call sales for custom colours. A full range is available for large orders.
2 125V Neon	R Red	602A	B Black	Legend printing Select from the examples or call sales for custom legends. Lamp voltage
3 250V Neon 7 12V Filament	W White		W White	Call sales for details. Blanking plates A0434 Dummy units to fill unused panel holes. Protective cover Snaps on to A, L, Q or T bodies (add G after body code in cat no.), this reduces panel thickness by 1mm.
8 24Vdc Filament				Panel sealing washer W46 is available for the same body sizes, this reduces panel thickness by a further 0.8mm. Covers are not suitable for momentary types. For all options call sales.



☐ C1500AR - - -窗T1500AR - - -



☐ C1500AL - - -₩T1500AL - - -



☐ C1500XL - - -₩T1500XL - - -



☐ C1510AL - - -窗 T1510AL - - -



☐ C1520AL - - -₩ T1520AL - - -



© C0430AL - - -📅 T0430AL - - -

5500 Lit Rocker Series

10A 250Vac





Key Features

- O Standard rocker switch
- Illuminated
- Choice of switching circuits
- Choice of bezel styles
- O Choice of panel cut outs
- Matching indicator

- Single pole
- O Splash resistant option
- O Panel cut out 'A' style:

Approvals and specifications

- 16(4)A 250Vac T85 10(3)A 250Vac T100, (12A 250Vac T125 for P rocker only)
- **%1.8** UL CSA 15A 250Vac, CSA 16A Non Ind 250Vac UL CSA 250Vac 1hp, 125Vac 1/2hp UL 85°C, file E45221, CSA file LR10990

μ contact gap.

For Twin units repeat the order details for both the left and right sides.

Terminal	Function	Rocker	Body	Body Colour	Rocker Colour
C 9.1 6.3 × 0.8	Approvals & ratings vary with function ON OFF Switches - ON when pressed over terminal 3	Softline (Matt only)	A Panel Cut - outs Bezel 27.2 27.3 12.2/12.3 ■14.0 ■	B Black	Un-Lit B Black
H	5500 µ ON - OFF Single pole	P	B R3.5 33.0 33.1 11.0/11.1	W White	R Red
4.8 x 0.8	5503 µ ON - OFF Lit Switched neutral	Lit window (Matt only)	R1.0 R1.0 30.0 31.9 11.0/11.1 ▶114.0 ■		White
©2.1 7.0 Solder	5508 µ ON - OFF Lt Unswitched neutral		Q R1.6 30.2		A Amber
			11.5/11.6 F14.0 31.5		C Clear
			14.0/14.1 ► 17.0 ►		Green
			T 28.2 28.3 81.6 30.2		Red
			11.5/11.6 ►14.0►		



Panel thickness
A,Q 0.75 to
L,B,T 0.75 to
R 0.75 to 0.75 to 3.3mm 0.75 to 2.5mm 0.75 to 3.0mm

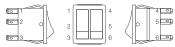


Terminal spacing -Poles 10.8 between centres (twin units)

Twin units

Two single switches or a switch and an indicator light can be assembled side by side in one

double pole body.
For 5500 range panel cut-out details (L, B and T) call sales.



For twin units the first set of order format details refer to the left hand unit, when looking at the front of the assembly. (This has terminal numbers 1, 2 & 3)

Lamp Voltage	Legend	Legend Colour	Options
	— Blank	— Blank	Finish Matt is standard. Colour
2 125V Neon	602A	B Black	Colour Call factory for custom colours. A full range is available for large orders. Legend printing Select from the examples or call factory for custom legends. Lamp voltage
3 250V Neon		w	Call factory for details. Blanking plate A0434 (SP) A0494 (DP) Dummy units to fill unused panel holes. Protective cover
5 12Vdc LED (P Rocker) IF = 20-30mA		White	Snaps on to A, L, Q or T bodies (add G after body in cat no.), this reduces panel thickness by 1.00mm.
6 24Vdc LED (P Rocker) IF = 20-30mA			
7 12V Filament			Panel sealing washers W46 (Single Pole) and W42 (Double Pole) are available for these body types, this reduces panel thickness by 2mm.
8 24Vdc Filament			For all options call the factory.







☑ C5500AL - - -



☐ C5503PL - - -



☐ C5503A/C5430AL



□C5503A/C5503AL



☐C5503P/C5503PL

1500 Twin Units Switches and Indicators

16A 250Vac





Key Features

- O Twin unit rocker switch
- Choice of switching circuits including 3 position
- Push-on, solder and PCB terminals
- O Choice of bezel styles
- O Choice of panel cut outs
- Matching indicator
- O Single pole switches

Approvals and Specifications

O Splash resistant option

O Panel cut out 'A' style:

27.2 x 22.3mm

No UL CSA 16A 250Vac UL CSA (2 posn) 250Vac 1hp, 125Vac 1/2hp, (3 posn) 250 Vac 1/2hp, 125Vac 1/4hp UL 85°C, file E45221, CSA file LR10990

For versions with High Inrush or for 50,000 operations,

3mm contact gap except where marked µ.

Terminal	Function	Rocker	Body	Finish	Body Colour	Rocker Colour
C	Approvals & ratings vary with function ON OFF Switches - ON when pressed over terminal 1 or 4	Softline (Matt only)	Panel Cut - outs Bezel A 7.2 30.2	M Matt	B Black	Un-Lit B Black
6.3×0.8	1500 ON - OFF	B Softline (Matt only)	22.3/22.4 Gloss or Matt 25.0 30.0 R3.5 33.4	G Gloss	W White	R Red
4.8×0.8 T [7,0]	1510 μ ON - ON	Softline (Matt only)	22.1/22.2 Matt only 25.0 30.0 R10 32.0	Applies to both Rocker & Body		White
Solder	1520 μ • • • • • • • • • • • • • • • • • • •	Softline (Matt only)	22.1/22.2 Matt only 25.0 30.2			Lit A Amber
2.0 x ⊎ x	Indicator	Softline (Matt only)	22.3/22.4 Gloss or matt 25.0 33.2 28.4 28.5 33.0/25.4 33.2			C Clear
4.0			Matt only 28.2 R1.6 30.2			G Green
			22:3/22.4 Matt only 25.0			Red



Panel thickness

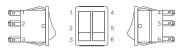
A,Q L,B,T R 0.75 to 3.3mm 0.75 to 2.5mm 0.75 to 3.0mm



Call sales for terminal spacing details

Twin units

Two single switches or a switch and an indicator light can be assembled side by side in one double pole body.



For twin units the first set of order format details refer to the left hand unit, when looking at the front of the assembly. (This has terminal numbers 1, 2 & 3)

Splash Resistant



Feather edge seals and a close fitting collar protect current carrying parts from moisture.

B option has Hytrel collar/ seals for enhanced protection.

Insert Colour	Lamp Voltage	Legend	Legend Colour	Options
 Blank	Blank	 Blank	— Blank	Finish Matt is standard. Colour Call factory for custom colours. A full range is available for large
R Red	2 125V Neon	602A	B Black	orders. Legend printing Select from the examples or call factory for custom legends. Lamp voltage Call factory for details.
W White	3 250V Neon		W White	
	5 12Vdc LED (P Rocker)			
	6 24Vdc LED (P Rocker)			
	7 12V Filament			
	8 24Vdc Filament			



☐ C1500A/C1500AL



☐ C1500A/C0430AL



☐ C1500X/C1500XL



☐C1520A/C1510AL



□C1500A/C1520AL



□C0430A/C0430AL

1550 Standard and 1350 High Inrush 150A to EN61058-1 and 16A 250Vac





Key Features

- Standard rocker switch
- 1350/53 high inrush
- O Choice of switching circuits including 3 position
- Push-on, solder and PCB terminals
- O Choice of bezel styles
- O Choice of panel cut outs

- Matching indicator
- O Double pole
- O Splash resistant option
- O Panel cut out 'A' style: 27.2 x 22.3mm

Approvals and specifications

- 1550 Series 16(4)A 250Vac T125
- No UL CSA 16A 250Vac, (2 posn) 250Vac 1hp, 125Vac 1/2hp, 1350 72 Vdc 7A (3 posn) 250 Vac 1/2hp, 125Vac 1/4hp. UL 85°C, file E45221, CSA file LR10990.

In house test:

10A 24Vdc—Indicative rating only. NB Types fitted with Neon will not illuminate for low DC voltage applications.

1350 series 16(4)A 250Vac T85 1E4 (10,000 Ops.) 1330 series 16(6)A 250Vac T125 5E4 (50,000 Ops.) 150A Inrush to EN61058-1.

Terminal		Func	tion		Rocker	Body
C	Standard 1550	ON - OFF	0480 x terminal N/A	•—•	Softline Matt	Panel cut-out Bezel Cut-outs must be punched in the direction of insertion
6.3 × 0.8	1551 HP rating N/A	ON - OFF (momentary ON)	High Inrush 1350 Not W, X or B rocker	ON - OFF	B Splash resistant Softline	A 22.3/22.4 Gloss or Matt 25.0 30.2
H	1552 HP rating N/A	ON - OFF (momentary OFF)	1353 Not W, X or B rocker	ON - OFF Lit	Curved Matt or Gloss Gloss only Lit (not momentary)	B S0.0 R3.6 33.4
4.8 × 0.8*	1553 Not W, X or B rocker	ON - OFF			W Splash resistant Curved	22.1/22.2 Matt only 25.0
2.0 9.1	1560 μ	ON - ON			P Lit window Matt	22.1/22.2 Matt only
► 1.2 2.8 x 0.8*	1561 µ	ON - ON (Momentary 1 Side)			Lit (not momentary)	Q 28.2 R1.6 30.2
Ø2.1 7.0	1562 µ In house tests only	2 Circuit on - on			(ON OFF only - not momentary)	22.3/22.4 Gloss or matt 25.0
Solder	1570 µ 125V & 250V 1/2 HP H terminal rated T100 only H terminal rated T100 only	ON - OFF - ON			R Round	R 28.4 28.5 33.2 Matt only
3.2 Ø2.1 3.2 Right angle "T" solder terminal	1571 µ HP rating N/A H terminal rated T100 only	ON - OFF - ON (momentary 1 side)			Flat Lens Gloss (0480)	T 28.2 81.6 30.2
X ± 3.2	1572 µ HP rating N/A H terminal rated T100 only	ON - OFF - ON (momentary 2 sides)			A Softline lens Matt (0480 only) as F but with raised profile	22.3/22.4 Matt only
Ø2.1 → FCB 0.8Sq*					(<u> </u>	



Approvals and specifications (continued)

NS UL CSA 20A 250Vac 1hp, 125Vac 1/2hp. UL 72Vdc 7A, 36Vdc 14A. UL 85°C, file E45221, CSA file LR10990.

> In house test: 20A 24Vdc-Indicative rating only

3mm contact gap except if marked μ .

Splash Resistance



1300 High inrush, positive break switching The 1300 series mechanism ensures contact welds formed at switch-on are positively separated by the plunger tube acting directly on the step in the moving contact.

24Vdc Filament

Dimensions



Panel thickness

* For cut-out details on momentary switches call sales

Finish	Body Colour	Rocker Colour	Insert Colour	Lamp Voltage	Legend	Legend Colour	
M Matt	B Black	Un-Lit B Black	 Blank	Blank	 Blank	 Blank	F N
G Gloss	W	R Red W White	R Red	2 125V Neon 3 250V Neon	602A	B Black	L S
Applies to both Rocker & Body	White	Lit A Amber	W White	5 12Vdc LED (P Rocker)		W White	
		G Green C Clear		6 24Vdc LED (P Rocker)		Wille	F S b c th
		R Red		7 12V Filament			
Evennelee				8			

Options

Matt is standard.

Call sales for custom colours.
A full range is available for large orders.

Legend printing Select from the examples call sales for custom legends.

Lamp voltage Call sales for details.

Blanking plates A0494

Dummy units to fill unused panel holes.

Protective cover

Snaps on to A, L, Q or T bodies (add G after body in cat no). This reduces panel thickness by 1mm.



Panel sealing washer W42 is available for the above body sizes. This reduces panel thickness by a further 1.00mm. Covers are not suitable for momentary types.

For all options call sales.



☐ C1350AL - - -



☐ C1550XL - - -



☐ C1553PL - - -



☐ C1553RA ---Shown with M614 bezel cover



Optional snap-in M441 barrier



C1553AA with M616 guard Cut-out 22.0/22.1 x 29.4/29.5 Guard accepts "A" body only



☐ C0480RA ---Shown with M614 bezel cover



☐ C0480AL - - -

1550 Standard & 1350 High Inrush Switches 150A to EN61058-1 and 16A 250Vac250Vac





Key Features

- Standard rocker switch
- Choice of switching circuits including 3 position
- O Push-on, solder and PCB terminals
- Choice of bezel styles
- Choice of panel cut outs

- Matching indicator
- O Double pole
- Option with guard &
- O DC LED Illumination Available for "P" Rocker
- O Bezel size 'G' style 32.0 x 25.0

Approvals and specifications

- 1550 Series 16(4)A 250Vac T125
- **N** UL CSA 16A 250Vac, (2 posn) 250Vac 1hp, 125Vac (3 posn) 250 Vac 1/2hp, 125Vac 1/4hp. UL 85°C, file E45221, CSA file LR10990.

In house test: 10A 24Vdc-Indicative rating only

1350 Series

%1.8 UL CSA 20A 250Vac 1hp, 125Vac 1/2hp. UL 72Vdc 7A, 36Vdc 14A, UL 85°C, file E45221, CSA file LR10990.

Terminal	Functi	ion	Rocker	Body	Finish	Body Colour	Rocker Colour
C	Standard 1550	ON - OFF	A Softline Matt	Panel cut-out Bezel Cut-outs must be punched in the direction of insertion	M Matt	B Black	Un-Lit B Black
6.3 x 0.8	1551 HP rating N/A	ON - OFF (momentary ON)		B [30.0] [32.0] [32.0]			R Red
H	1552 HP rating N/A	ON - OFF (momentary OFF)		Matt only	G Gloss	W White	W White
9.1 4.8 × 0.8*	1553 Not W, X or B rocker	ON - OFF	V Curved	28.2 28.3	Applies to both Rocker & Body		Lit A
K	1560 μ	ON - ON	Matt or Gloss Gloss only Lit (not momentary)	22.1/22.2 25.0 Matt only			Amber
2.0 4 9.1	1561 μ HP rating N/A	ON - ON (Momentary 1 Side)					Green C Clear
2.8 x 0.8*	1562 μ In house tests only	ON - ON 2 Circuit					R Red
T	1570 µ 125V & 250V 1/2 HP H terminal rated T100 onlyH terminal rated T100 only	ON - OFF - ON	P Lit window Matt				
Solder	1571 µ HP rating N/A H terminal rated T100 only	ON - OFF - ON (momentary 1 side)	Lit (not momentary)				
Ø2.1 → 3.2	1572 μ HP rating N/A H terminal rated T100 only	ON - OFF - ON (momentary 2 sides)					
Right angle T Solder (Not DP)	High Inrush 1350 Not W, X or B rocker	ON - OFF					
Ø2.1	1353 Not W, X or B rocker	ON - OFF Lit					
PCB 0.8Sq* *Contact sales for details on 1350 series		Lit					



In house test: 20A 24Vdc-Indicative rating only

3mm contact gap except if marked μ .

Splash Resistance



1350 High inrush, positive break switching
The 1350 series mechanism ensures contact
welds formed at
switch-on are positively separated by the
plunger tube acting directly on the step in the
moving contact.

Dimensions



Panel thickness G, H 0.75 to 2.5mm

Terminal spacing - Poles 10.2 between centres

* For cut-out details on momentary switches call sales

Insert Colour	Lamp Voltage	Legend	Legend Colour	Options
Blank	Blank	Blank	— Blank	Finish Matt is standard.
R Red	2 125V Neon	602A	В	Colour Call sales for custom colours. A full range is available for large orders.
W White	3 250V Neon		Black	Legend printing Select from the examples or call sales for custom legends.
vville	5 12Vdc LED (P Rocker)		W White	Lamp voltage Call sales for details.
	6 24Vdc LED (P Rocker)			
	7 12V Filament			
	8 24Vdc Filament			





☐ C1553AH - - -

☐ C1550AH - - -

R13 Round Rocker Switches





Key Features

- Miniature round rocker switch
- Ratings up to 10A, 250Vac
- O Single & double pole
- Illuminated & nonilluminated. neon andLED
- O Choice of actuators
- Matching indicator
- O Panel cut out: 20.2 dia.

Approvals and specifications

- SP 10(4)A 250Vac T85 1E4
- **SP 10(4)A 250Vac T85 1E4**

N. UL CSA SP 16A 125Vac & 10A 250Vac UL CSA DP 16A 125Vac, 10A 250Vac, 10A 28Vdc UL 85°C, file E67774(S), CSA file LR45128

RoHS compliant

Single pole has μ contact gap.

Special products

Are made to order and can be supplied with a range of body and rocker / lens colours, print & lamp voltage.

Dimensions



Snap fixing into 2.0 to 3.0mm panels













Protective cover L188



Snaps on to bodies (not R13 211 or R13 112LP), this reduces maximum acceptable panel thickness to 2.4mm.

Examples







TR13 112B NAA

TR13 112A AAA

TR13 112A2 ---

/112 / 602A L188 2 3

Series

Type

Function

Body Colour Rocker Colour

Insert Colour

Lamp Voltage Legend

Legend Colour

Legend Colour



Product details







1 2 3 SP ON - OFF µ Lit 230V Cat no. R13 112B NAC









1 2 SP ON - OFF µ Cat no. R13 112A AAB



1 2 3 SP ON - ON μ Cat no. R13 112C AAA











1 2 3 SP ON - OFF µ Lit 230V Cat no. R13 112B NAA



1 2 3 SP ON - OFF - ON μ Cat no. R13 112D AAA









1 2 3 SP ON - OFF µ Lit 230V Cat no. R13 112B NAB



SP ON - OFF μ (Momentary ON) Cat no. R13 208F AAA*















DP ON - OFF Lit 230V Cat no. R13 244B NAA