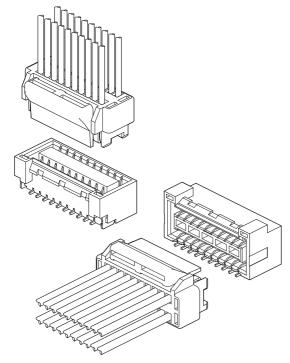


GHD CONNECTOR



1.25mm pitch/Disconnectable Crimp style connectors



To meet the requirement of the high density mounting on PC board of flat panel TV, AV equipments etc., this connector is designed to the double-row type of 1.25mm pitch. Its operability is very well, in spite of the small size.

- Secure locking structure
- Low insertion force
- Prevention of contact deformation
- · Suction area for picking up

Specifications -

- Current rating: 1.0A AC, DC (AWG #26)
- Voltage rating: 50V AC, DC
- Temperature range: -25°C to +85°C

(including temperature rise in applying

electrical current)

• Contact resistance:

Initial value/Top entry type: $30m \Omega max$.

Side entry type: $50m \Omega max$

After environmental testing/ Top entry type: 50m Ω max.

Side entry type: 70m Ω max

- Insulation resistance: 100M Ω min.
- Withstanding voltage: 500V AC/minute
- Applicable wire: Conductor size/ AWG #30 to #26

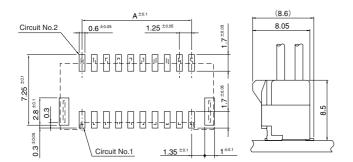
Insulation O.D./ 0.8 to 1.0mm

- * Compliant with RoHS.
- * Refer to "General Instruction and Notice when using Terminals and Connectors" at the end of this catalog.
- * Contact JST for details.

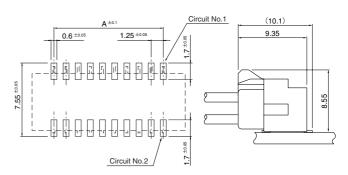
Standards -

Recognized E60389

Top entry type



Side entry type

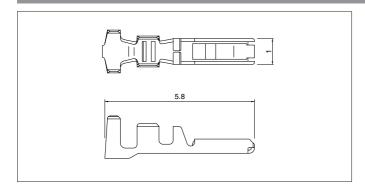


Note: 1. Tolerances are non-cumulative: ±0.05mm for all centers.

2. The dimensions above should serve as a guideline. Contact JST for details.

GHD CONNECTOR

Contact



Model No.	Applica	ble wire	Insulation O.D.	Q'ty /	
	mm ²	AWG#	(mm)	reel	
SGHD-002GA-P0.2	0.05~0.13	30~26	0.8~1.0	20,000	

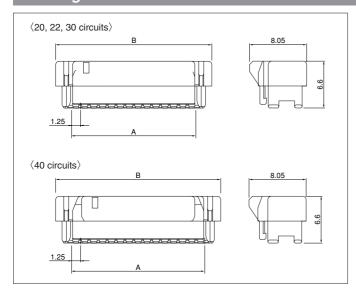
Material and Finish

Phosphor bronze, nickel-undercoated, selective gold-plated

RoHS compliance

Contact	Crimping machine	Applicator			
Contact		Crimp applicator	Dies	Crimp applicator with dies	
SGHD-002GA-P0.2	AP-K2N	MKS-L-10-3	MK/SSHL-002-02	APLMK SSHL002-02	
3GHD-002GA-P0.2		_	_	_	

Housing



Circuits	Model No.	Dimensions (mm)		Q'ty /
		Α	В	box
20	GHDR-20V-S (F)	11.25	15.75	1,000
22	GHDR-22V-S (F)	12.50	17.00	1,000
30	GHDR-30V-S (F)	17.50	22.00	1,000
40	GHDR-40V-S (F)	23.75	28.25	1,000

Material

PBT, UL94V-0, natural (white)

RoHS compliance

<For reference> As the color identification,

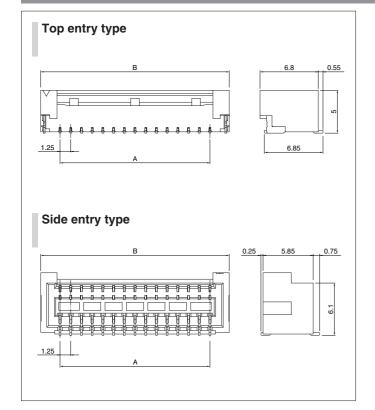
the following alphabet shall be put in the underlined part. For availability, delivery and minimum order quantity, contact JST.

ex. GHDR-20V-S (F)

S...natural (white) LE...light blue MG...moss green

DPK...bdaek pink

Shrouded header



Circuits	Model No.	Dimension	Q'ty /	
		Α	В	reel
20	BM20B-GHDS-G-TF	11.25	15.75	1,250
22	BM22B-GHDS-G-TF	12.50	17.00	1,250
30	BM30B-GHDS-G-TF	17.50	22.00	1,250
32	BM32B-GHDS-G-TF	18.75	23.25	1,250
40	BM40B-GHDS-G-TF	23.75	28.25	1,250

Material and Finish

Contact: Phosphor bronze, nickel-undercoated, selective gold-plated Housing: PA 9T, UL94V-0, natural (ivory)
Reinforcement: Brass, copper-undercoated, tin-plated

RoHS compliance This product displays (LF)(SN) on a label.

<For reference> As the color identification,
the following alphabet shall be put in the underlined part.

For availability, delivery and minimum order quantity, contact JST. ex. BM20B-GHDS-G-TF

S...natural (white) LE...light blue MG...moss green DPK...bdaek pink

Circuits	Model No.	Dimension	Q'ty /	
		Α	В	reel
20	SM20B-GHDS-GAN-TF	11.25	15.75	900
22	SM22B-GHDS-GAN-TF	12.50	17.00	900
30	SM30B-GHDS-GAN-TF	17.50	22.00	900

Material and Finish

Contact: Phosphor bronze, nickel-undercoated, selective gold-plated Housing: LCP, UL94V-0, natural (ivory)