Note: This datasheet may be out of date.

Please download the latest datasheet of BLM02KX100SN1# from the official website of Murata Manufacturing Co., Ltd.

http://www.murata.com/en/products/productdetail?partno=BLM02KX100SN1%23

"#" indicates a package specification code.

BLM02KX100SN1D







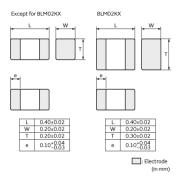
< List of part numbers with package codes > BLM02KX100SN1D BLM02KX100SN1B



Appearance & Shape









Features

- 1.The chip ferrite beads BLM02K series is designed to function nearly as a resistor at noise frequencies, which greatly reduces the possibility of resonance and leaves signal wave forms undistorted.

 BLM02K series is effective in circuits without stable
- BLM02K series is effective in circuits without stable ground lines because BLM02K series does not need a connection to ground.
- 2.The nickel barrier structure of the external electrodes provides excellent solder heat resistance.
- 3.BLM02K series can be used in high current circuits due to its low DC resistance.
- It can match power lines to a maximum of 1.5ADC.
- 4.The small size of BLM02K series (0.4x0.2mm) is suitable for advanced high-density mounting.



Applications

Other Usage For general



Packaging Information

Packaging	Specifications	Standard Packing Quantity
D	180mm Paper Tape	15000
В	Bulk(Bag)	1000

1 of 3

Attention

- 1. This datasheet is downloaded from the website of Murata Manufacturing Co., Ltd. Therefore, it's specifications are subject to change or our products in it may be discontinued without advance notice. Please check with our sales representatives or product engineers before ordering.
- 2. This datasheet has only typical specifications because there is no space for detailed specifications
- Therefore, please review our product specifications or consult the approval sheet for product specifications before ordering



BLM02KX100SN1D

Note: This datasheet may be out of date.

Please download the latest datasheet of BLM02KX100SN1# from the official website of Murata

Manufacturing Co., Ltd.

http://www.murata.com/en/products/productdetail?partno=BLM02KX100SN1%23

"#" indicates a package specification code.



Specifications

Shape	SMD
Size Code (in inch)	01005
Length	0.4mm
Length Tolerance	±0.02mm
Width	0.2mm
Width Tolerance	±0.02mm
Thickness	0.3mm
Thickness Tolerance	±0.02mm
Operating Temperature Range	-55°C to 125°C
Mass(typ.)	0.095mg
Number of Circuit	1
Rated Current (at 85°C)	1.5A
Rated Current (at 125°C)	1.25A
DC Resistance(max.)	0.03Ω
Impedance (at 100MHz)	10Ω
Impedance (at 100MHz) Tolerance	±5Ω
Size Code (in mm)	0402

2 of 3

Attention

1. This datasheet is downloaded from the website of Murata Manufacturing Co., Ltd. Therefore, it's specifications are subject to change or our products in it may be discontinued without advance notice. Please check with our sales representatives or product engineers before ordering.

2. This datasheet has only typical specifications because there is no space for detailed specifications.

Therefore, please review our product specifications or consult the approval sheet for product specifications before ordering.



http://www.murata.com/en/products/productdetail?partno=BLM02KX100SN1%23

Note: This datasheet may be out of date.

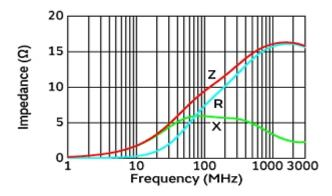
Manufacturing Co., Ltd.

"#" indicates a package specification code.

BLM02KX100SN1D



Product Data

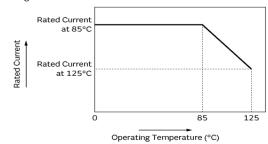


In operating temperature exceeding +85°C, derating of current is necessary for this series. Please apply the derating curve shown in chart according to

Please download the latest datasheet of BLM02KX100SN1# from the official website of Murata

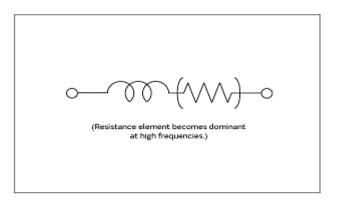
Derating of Rated Current

the operating temperature.



Impedance-Frequency Characteristics





Equivalent Circuit

3 of 3

- 1. This datasheet is downloaded from the website of Murata Manufacturing Co., Ltd. Therefore, it's specifications are subject to change or our products in it may be discontinued without advance notice. Please check with our sales representatives or product engineers before ordering.
- 2. This datasheet has only typical specifications because there is no space for detailed specifications.
- Therefore, please review our product specifications or consult the approval sheet for product specifications before ordering.

