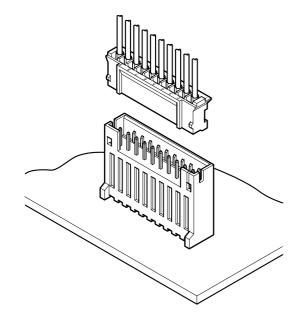


PH CONNECTOR (High box type)

2.0mm pitch/Disconnectable Crimp style connectors



PH connector high box type, with 17.0mm mounting height and with 4.5mm thickness.

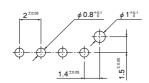
Interchangeability

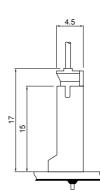


- Current rating: 2A AC, DC (AWG #24)
- Voltage rating: 100V AC, DC
- Temperature range: -25°C to +85°C (including temperature rise in applying electrical current)
- Contact resistance: Initial value/ $10m \Omega$ max. After environmental testing/ $20m \Omega$ max.
- Insulation resistance: 1,000M Ω min.
- Withstanding voltage: 800V AC/minute
- Applicable wire: AWG #30 to #24
- Applicable PC board thickness: 0.8 to 1.6mm
- * Compliant with RoHS.
- * Refer to "General Instruction and Notice when using
- Terminals and Connectors" at the end of this catalog.
- * Contact JST for details.

Standards -

- Recognized E60389
- G: Certified LR20812
- A R75087

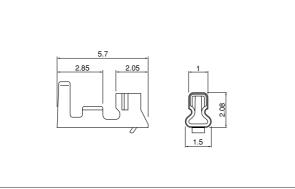




Note: 1. The above figure is the figure viewed from the connector mounting side.

- 2. Tolerances are non-cumulative: ±0.05mm for all centers.
- 3. Hole dimensions differ according to the kind of PC board and piercing method. If PC boards made of hard material are used, the hole dimensions should be larger. The hole dimensions shown above are reference values. Contact JST for details.





Model No.	Applicable wire		Insulation O.D.	Q'tv /
	mm ²	AWG #	(mm)	reel
SPH-002T-P0.5S	0.05~0.22	30~24	0.9~1.5	8,000

Material and Finish

Phosphor bronze, tin-plated (reflow treatment)

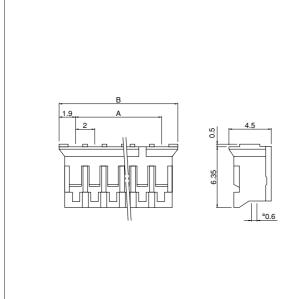
RoHS compliance

Contact	Crimping	Applicator			
Contact	machine	Crimp applicator	Dies	Crimp applicator with dies	
SPH-002T-P0.5S	AP-K2N	MKS-L	MK/SPH-002-05S	APLMK SPH002-05S	
		*MKS-SC	SC/SPH-002-05S	APLSC SPH002-05S	

Note: *Strip-crimp applicator

PH CONNECTOR (High box type)

Housing



IVIODELINO		Q'ty /	
Model No.	А	В	box
PHR-2	2.0	5.8	1,000
PHR-3	4.0	7.8	1,000
PHR-4	6.0	9.8	1,000
PHR-5	8.0	11.8	1,000
PHR-6	10.0	13.8	1,000
PHR-7	12.0	15.8	1,000
PHR-8	14.0	17.8	1,000
PHR-9	16.0	19.8	1,000
PHR-10	18.0	21.8	1,000
PHR-11	20.0	23.8	1,000
PHR-12	22.0	25.8	1,000
PHR-13	24.0	27.8	1,000
	PHR-3 PHR-4 PHR-5 PHR-6 PHR-7 PHR-8 PHR-9 PHR-10 PHR-11 PHR-12	PHR-3 4.0 PHR-4 6.0 PHR-5 8.0 PHR-6 10.0 PHR-7 12.0 PHR-8 14.0 PHR-9 16.0 PHR-10 18.0 PHR-11 20.0 PHR-12 22.0	PHR-3 4.0 7.8 PHR-4 6.0 9.8 PHR-5 8.0 11.8 PHR-6 10.0 13.8 PHR-7 12.0 15.8 PHR-8 14.0 17.8 PHR-9 16.0 19.8 PHR-10 18.0 21.8 PHR-11 20.0 23.8 PHR-12 22.0 25.8

Material

PA 66, UL94V-0, natural (white)

RoHS compliance

<For reference> As the color identification,

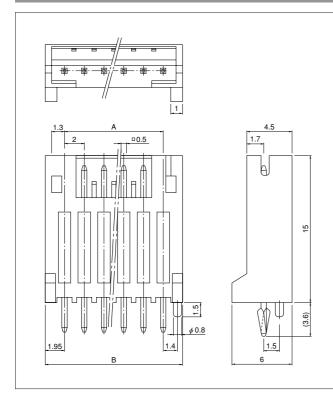
the following alphabet shall be put in the underlined part. For availability, delivery and minimum order quantity, contact JST.

ex. PHR-2-<u>oo</u>

(blank)...natural (white)

BK...black R...red TR...tomato red BL...blue Y...yellow L...lemon yellow M...green D...orange N...brown P...purple PK...pink H...gray LE...light blue FY...vivid yellow

Shrouded header



Circuits	Model No.	Dimensio	Q'ty /	
		A	В	box
2	BH2B-PH	2.0	5.9	800
3	BH3B-PH	4.0	7.9	480
4	BH4B-PH	6.0	9.9	400
5	BH5B-PH	8.0	11.9	390
6	BH6B-PH	10.0	13.9	300
7	BH7B-PH	12.0	15.9	240
8	BH8B-PH	14.0	17.9	240
9	BH9B-PH	16.0	19.9	200
10	BH10B-PH	18.0	21.9	200
11	BH11B-PH	20.0	23.9	150
12	BH12B-PH	22.0	25.9	150
13	BH13B-PH	24.0	27.9	100

Material and Finish

Post: Copper alloy, copper-undercoated, tin-plated (reflow treatment) Wafer: PA 66, UL94V-0, natural (white)

RoHS compliance This product displays (LF)(SN) on a label.

<For reference> As the color identification,

the following alphabet shall be put in the underlined part. For availability, delivery and minimum order quantity, contact JST.

ex. BH2B-PH-oo

(blank)...natural (white)

K...black R...red E...blue Y...yellow M...green N...brown